

DG JRC – Directorate E – Space, Security and Migration Cyber and Digital Citizens' Security Unit E3

## Common Criteria Protection Profile

# Digital Tachograph – Vehicle Unit (VU PP)

Compliant with Commission Implementing Regulation (EU) 2016/799 of 18 March 2016 implementing Regulation (EU) 165/2014 (Annex IC)



Version 1.0, 9 May 2017

### **Foreword**

This Protection Profile (PP) has been developed to outline the IT security requirements as defined in the Commission Implementing Regulation 2016/799 of 18 March 2016 implementing Regulation 165/2014 of the European Parliament and of the Council, Annex IC of [5] using the Common Criteria (CC) language and format (CC version 3.1 [1], [2],[3], Revision 4). This is to enable developers of vehicle unit products to create their specific Security Target document according to CC, in order for the products to undergo a CC evaluation and certification process. The vehicle unit product certificate is one pre-requisite to obtain type approval for a vehicle unit product.

The development of this PP has been sponsored by the Joint Research Centre of the European Commission. The PP has been approved by the governmental IT security certification bodies organised within the Joint Interpretation Working Group (JIWG), which supports the mutual recognition of certificates under the umbrella of the European SOGIS-MRA (Agreement on Mutual Recognition of Information Technology Security Evaluation Certificates).

The authors are grateful to Bundesamt für Sicherheit in der Informationstechnik (BSI) for permission to use text from BSI-CC-PP-0057 in preparation of this protection profile.

The PP supports the intent of the European Commission to ensure a common and comparable level of assurance for the technical components of the Digital Tachograph System in Europe. This PP reflects the security requirements of the Regulation [5]. Detail is added to the security requirements, but in the event of any conflict the wording of the Regulation shall prevail. The coverage of the requirements of [5] by the CC Security Requirements defined in the current PP is stated in Annex B of this PP.

Notes and comments to this Protection Profile should be referred to:

European Commission
DG JRC – Directorate E – Space, Security and Migration
Cyber and Digital Citizens' Security Unit E3

#### **PP Context**

This section is informative and does not form part of the protection profile requirements.

Reference [5] identifies the need for a family of protection profiles covering the major elements of digital tachograph operation:

- A Protection Profile for the vehicle unit (VU),
- A Protection Profile for the tachograph card (TC),
- A Protection Profile for the motion sensor (MS),
- A Protection Profile for the external GNSS facility (EGF).

This document contains the protection profile for the vehicle unit only. As the vehicle unit is required to interface with the other elements care has been taken to align the security functional requirements between them. The protection profile for vehicle unit also addresses two different cases related to possible interaction of the VU to an external GNSS facility. In case the VU is designed to be used with an EGF, the security requirements of the external GNSS facility are provided in the dedicated protection profile. In case the VU does not interact with an EGF, the GNSS facility is internal to the VU, and the PP for the external GNSS facility does not apply.

For these reasons the security functional requirements are presented in a modular manner, such that the consistency within the set of documents can be more easily determined.

The following diagram illustrates the operational environment and the relationship between the protection profiles.

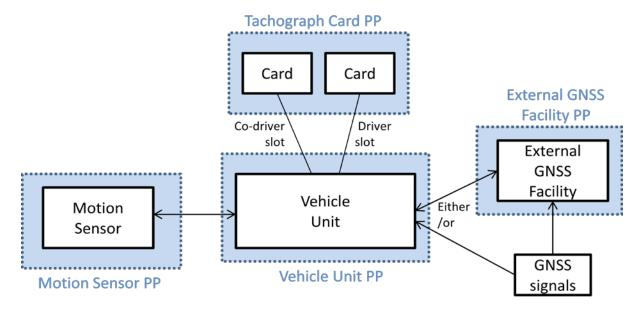


Figure 1: Protection Profile context<sup>1</sup>

The motion sensor monitors the vehicle and provides signals to the vehicle unit that are representative of vehicle movement and/or speed. The vehicle unit processes and stores the input

<sup>&</sup>lt;sup>1</sup> As mentioned in Annex I C [5], when the vehicle unit is used with an external GNSS facility, the external GNSS facility is then considered to be a part of the vehicle unit. When the GNSS receiver is within the same physical boundary as the vehicle unit it is covered by this PP. When it has a separate physical boundary its protection is addressed through the relevant PP.

data, associates data with human users, and provides external connectivity. Tachograph cards identify and authenticate human users to the vehicle unit, and provide data storage. A GNSS receiver receives GNSS satellite signals and based on those calculates the vehicle's position and speed, among other quantities. The GNSS receiver can be within the same physical boundary as the vehicle unit. Alternatively, the receiver may have separate physical boundary in the form of an External GNSS Facility (EGF).

This family of protection profiles addresses the evaluation of second generation digital tachograph components only. However, given the need to allow for a gradual migration from first generation to second generation components, it has been necessary to mandate a level of interoperability with first generation components. This necessitates the support (mandatory or optional according to situation) for the communication protocols of the earlier generation to be expressed within the new protection profiles. Again, these security functional requirements have been separated for clarity.

# **Table of Contents**

| 1 |     | PP Int                             | troduction  | 8  |
|---|-----|------------------------------------|---|----|
|   | 1.1 | 1 PP Reference                     |   | 8  |
|   | 1.2 | 2 -                                | TOE overview  | 8  |
|   |     | 1.2.1                              | TOE definition and operational usage                | 8  |
|   |     | 1.2.2                              | TOE configurations                                  | 10 |
|   |     | 1.2.3                              | TOE major security features for operational use     | 12 |
|   |     | 1.2.4                              | TOE type  | 13 |
|   |     | 1.2.5                              | TOE connectivity                                    | 16 |
| 2 | (   | Confo                              | ormance Claims                                      | 19 |
|   | 2.1 | 1 (                                | CC conformance claim                                | 19 |
|   | 2.2 | 2 1                                | PP claim  | 19 |
|   | 2.3 | 3 I                                | Package claim                                       | 19 |
|   | 2.4 | 1 (                                | Conformance claim rationale                         | 19 |
|   | 2.5 | 5 (                                | Conformance statement                               | 19 |
| 3 | :   | Secur                              | rity Problem Definition                             | 20 |
|   | 3.1 | l I                                | Introduction  | 20 |
|   |     | 3.1.1                              | Assets  | 20 |
|   |     | 3.1.2                              | Subjects and external entities                      | 21 |
|   | 3.2 | 2 -                                | Threats   | 23 |
|   | 3.3 | 3 /                                | Assumptions   | 24 |
|   | 3.4 | 1 (                                | Organisational security policies                    | 25 |
| 4 | :   | Secur                              | rity Objectives                                     | 26 |
|   | 4.1 | .1 Security objectives for the TOE |   | 26 |
|   | 4.2 | 2 9                                | Security objectives for the operational environment | 27 |
| 5 |     | Exten                              | nded Components Definition                          | 30 |
|   | 5.1 | 1 F                                | Rationale for extended component                    | 30 |
|   | 5.2 | 2 I                                | Extended component definition                       | 30 |
|   |     | 5.2.1                              | FCS_RNG Generation of random numbers                | 30 |
| 6 | •   | TOE S                              | Security Requirements                               | 32 |
|   | 6.1 | 1 5                                | Security functional requirements for the TOE        | 32 |
|   |     | 6.1.1                              | Security functional requirements for the VU         | 32 |

|     | 6.1.    | 2 Security functional requirements for external communications (2 <sup>nd</sup> Generation) | 51  |
|-----|---------|---|-----|
|     | 6.1.    | 3 Security functional requirements for external communications (1 <sup>st</sup> generation) | 57  |
| (   | 5.2     | Security assurance requirements for the TOE   | 60  |
| 7   | Rati    | ionale  | 61  |
| -   | 7.1     | Security objectives rationale   | 61  |
| -   | 7.2     | Security requirements rationale   |     |
|     | 7.2.    |   |     |
|     | 7.2.    | ·   |     |
|     |         |   |     |
|     | 7.2.    | ,   |     |
|     | 7.2.    | ,   |     |
| 8   | Glo     | ssary and Acronyms  | 82  |
| 8   | 3.1     | Glossary  | 82  |
| 8   | 3.2     | Acronyms  | 87  |
| 9   | Bibl    | iography  | 88  |
| 10  | А       | nnex A – Key & Certificate Tables   | 89  |
| 11  | А       | Innex B – Operations for FCS_RNG.1  | 104 |
| 2   | 11.1    | Class PTG.2   | 104 |
| -   | 11.2    | Class PTG.3   | 105 |
|     | 11.3    | Class DRG.2   |     |
|     | 11.4    | Class DRG.3   |     |
|     | 11.5    | Class DRG.4   |     |
|     |         |   |     |
| -   | 11.6    | Class NTG.1   | 108 |
| Ta  | able    | of Tables   |     |
| Tak | ole 1 - | Mode of operation   | 10  |
| Tak | ole 2 - | Primary assets  | 20  |
|     |         | Secondary assets  |     |
|     |         | Subjects and external entities  |     |
|     |         | Threats addressed solely by the TOE.  |     |
|     |         | Threats addressed by the TOE and its operational environment                                |     |
|     |         | Organisational security policy  |     |
|     |         | Security objectives for the TOE   |     |
|     |         | Security objectives for the operational environment   |     |

| Table 11 - Standardised domain parameters  | 54         |
|--|------------|
| Table 12 - Cipher suites   | 54         |
| Table 13 - Security objectives rationale   | 62         |
| Table 14 - SFRs' dependencies  | 68         |
| Table 15 - Coverage of security objectives for the TOE by SFRs                           | 71         |
| Table 16 - Suitability of the SFRs   | 79         |
| Table 17 - SARs' dependencies (additional to EAL4 only)                                  | 80         |
| Table 18 - First-generation asymmetric keys generated, used or stored by a VU            | 90         |
| Table 19 - First-generation symmetric keys generated, used or stored by a VU             | 91         |
| Table 20 - First-generation certificates used or stored by a VU                          | 92         |
| Table 21 – Second-generation asymmetric keys generated, used or stored by a VU           | 95         |
| Table 22 - Second-generation symmetric keys generated, used or stored by a VU            | 99         |
| Table 23 - Second-generation certificates used or stored by a VU                         | 103        |
| Table of Figures   |            |
| Figure 1: Protection Profile context   | 3          |
| Figure 2 -VU configuration 1 (internal remote early detection communication facility and | d internal |
| GNSS receiver)   | 11         |
| Figure 3- VU configuration 3 (external remote early detection communication facility an  | d external |
| GNSS receiver)   | 11         |
| Figure 4 - VU typical lifecycle  | 15         |
| Figure 5 - VU operational environment (internal remote early detection communication     | facility / |
| internal GNSS receiver)  | 16         |
| Figure 6 - VU operational environment (external remote early detection communication     | facility / |
| external GNSS facility)  | 17         |
|  |            |

# **Revision history**

| Version | Date       | Changes |
|---------|------------|---------|
| 1.0     | 9 May 2017 |         |
|         |            |         |

## 1 PP Introduction

- This section provides document management and overview information being required to register the protection profile and to enable a potential user of the PP to determine, whether the PP is of interest.
- 2 Annex IC of [5] requirements not included in this protection profile are not the subject of security certification.
- The vehicle unit general characteristics, functions and modes of operation are described in [5] Annex 1C, Chapter 2. The VU construction and functional requirements are specified in [5] Annex 1C, Chapter 3.

## 1.1 PP Reference

Title: Common Criteria Protection Profile: Digital Tachograph – Vehicle Unit

(VU PP)

Sponsor: Joint Research Centre, European Commission

Editors: Julian Straw, David Bakker, Jacques Kunegel, Luigi Sportiello

CC version: 3.1(Revision 4)

Assurance level: EAL4 augmented with ATE\_DPT.2 and AVA\_VAN.5

Version number: 1.0

Registration: BSI-CC-PP-0094

Keywords: Digital Tachograph, Vehicle Unit

### 1.2 TOE overview

#### 1.2.1 TOE definition and operational usage

- The Target of Evaluation (TOE) addressed by this protection profile is a second generation vehicle unit (VU) in the sense of [5] Annex 1C, intended to be installed in road transport vehicles. Its purpose is to record, store, display, print and output data related to driver activities. The VU records and stores human user activities data in its internal data memory. It also records human user activities data in tachograph cards. The VU outputs data to display, printer and external devices.
- The TOE is connected to a motion sensor from which it obtains the vehicle's motion data. Information from the motion sensor is corroborated by vehicle motion information derived from a GNSS receiver, and optionally by other sources independent of the motion sensor. The TOE may be connected to
  - an external remote early detection facility (a DSRC communication module), to allow remote early detection equipment to detect possible manipulation or misuse of the VU, and to
  - an external GNSS facility, to allow for recording of the position of the vehicle at certain points during the daily working period, and providing a second source of vehicle motion information.
- Both of these devices may alternatively be embedded in the VU, which may in these cases be connected to suitable external antennas or contain embedded antennas. The VU may

also communicate with external devices involved in Intelligent Transport Systems through an optional wireless interface.

- 7 With regard to security requirements of GNSS and remote early detection functionalities:
  - a. When the GNSS receiver is within the same physical boundary as the VU, its protection is addressed by this PP. When the VU is used with an external GNSS facility, the external GNSS facility has to be considered to be a part of the VU. However, the external GNSS facility has then a separate physical boundary, its protection is explicitly addressed through the External GNSS Facility PP, and it is outside the boundary of the TOE for this PP.
  - b. When the VU is used with an external remote early detection communication facility, the latter is considered to be a part of the VU. However, no security requirement from this PP applies directly to it, and it is outside the boundary of the TOE defined in this PP. When the remote early detection communication facility is within the same physical boundary as the VU no security requirement is directly applicable to it. However, it may benefit from the protections against physical attacks provided by the VU housing, and it is shown inside the boundary of the TOE in Figure 2.
- 8 Human users identify themselves to the TOE using tachograph cards.
- The physical scope of the TOE is a device to be installed in a vehicle. The TOE consists of
  - a. a hardware box including
    - i. a processing unit,
    - ii. a data memory,
    - iii. a real time clock,
    - iv. two smart card interface devices for driver and co-driver,
    - v. a printer,
    - vi. a display,
    - vii. a visual warning system,
    - viii. facilities for entry of human user's inputs,
      - ix. embedded software
  - b. related user manual(s).
- The TOE must also support external connections or interfaces to the following:
  - a. a motion sensor (MS);
  - b. two smart cards;
  - c. a power supply;
  - d. a global navigation system (GNSS);
  - e. a remote early detection communication reader;
  - f. optionally, external device(s) for ITS applications;
  - g. other devices used for calibration, software upgrade and diagnostics;

- h. intelligent dedicated equipment for data download.
- The TOE supports connection to GNSS either through equipment contained within the TOE enclosure, or through connection to an external device supporting the connection.
- The TOE receives motion data from the motion sensor and activity data via the facilities for entry of user data. It stores all these user data internally and can export them to the tachograph cards inserted, to the display, to the printer, and to electrical interfaces.
- The TOE has four modes of operation:
  - operational mode,
  - control mode,
  - calibration mode,
  - company mode.
- The TOE switches to the appropriate mode of operation according to the valid tachograph cards inserted into the card interface devices, as shown in the table below. The modes of operation are significant in that certain operations can be carried out only whilst in certain modes of operation (see [5] Annex 1C, section 2.3]). Note that the shaded boxes below denote a card conflict, and will trigger an audit event.

| Mode of operation |               | Driver slot |             |              |                  |              |
|-------------------|---------------|-------------|-------------|--------------|------------------|--------------|
|                   |               | No card     | Driver card | Control card | Workshop<br>card | Company card |
|                   | No card       | Operational | Operational | Control      | Calibration      | Company      |
| slot              | Driver card   | Operational | Operational | Control      | Calibration      | Company      |
| Co-driver         | Control card  | Control     | Control     | Control      | Operational      | Operational  |
| P-O2              | Workshop card | Calibration | Calibration | Operational  | Calibration      | Operational  |
| _                 | Company card  | Company     | Company     | Operational  | Operational      | Company      |

**Table 1 - Mode of operation** 

### 1.2.2 TOE configurations

The following figures depict two different possible TOE configurations. It should be noted that although the printer mechanism is part of the TOE, the paper documents that it produces are not. Also Bluetooth pairing and Bluetooth connection of the ITS interface are outside the scope of the TOE.

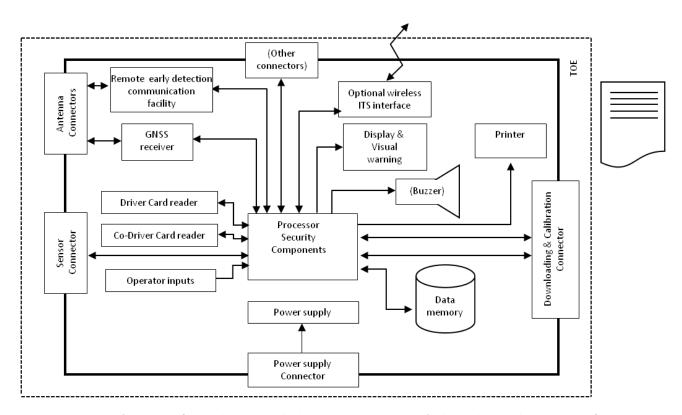


Figure 2 -VU configuration 1 (internal remote early detection communication facility and internal GNSS receiver)

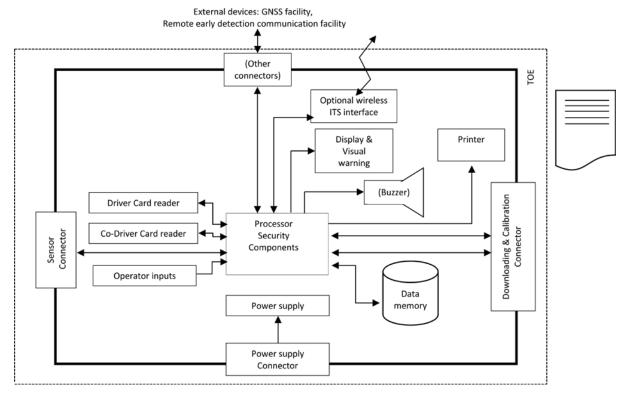


Figure 3- VU configuration 3 (external remote early detection communication facility and external GNSS receiver)

- The TOE addressed by the protection profile will have one of four different configurations (external/internal relating to the TOE physical boundary):
  - Configuration 1: Internal GNSS receiver and internal remote early detection communication facility (Figure 2),
  - Configuration 2: Internal GNSS receiver and external remote early detection communication facility,
  - Configuration 3: External GNSS receiver and external remote early detection communication facility (Figure 3),
  - Configuration 4: External GNSS receiver and internal remote early detection communication facility.
- A VU may conform to this protection profile in any of these configurations. The applicable configuration shall be stated in the security target.

### 1.2.3 TOE major security features for operational use

- 18 The TOE security features aim to:
  - protect the data memory in such a way as to prevent unauthorised access to and manipulation of the data and detecting any such attempts,
  - protect the confidentiality, integrity and authenticity of data exchanged between the motion sensor and the vehicle unit,
  - protect the integrity, authenticity and, where applicable, confidentiality of data exchanged between the vehicle unit and the tachograph cards,
  - protect the integrity and authenticity of data exchanged between the vehicle unit and the external GNSS facility, if and only if the TOE is connected to an EGF,
  - protect the confidentiality, integrity and authenticity of data output through the remote early detection communication for control purposes, and
  - protect the integrity, authenticity and non-repudiation of data downloaded.
- These main security features are provided by the security services described below.

#### 1.2.3.1 Identification and authentication

The TOE identifies and authenticates tachograph cards and motion sensors. The TOE identifies and authenticates the external GNSS facility, if no internal GNSS receiver is present.

#### 1.2.3.2 Access control to functions and stored data

- The TOE controls access to stored data and functions based on the mode of operation.
- The TOE regularly sends its current remote early detection data to the internal or external remote early detection communication facility (REDCF). This data is encrypted and authenticated. The data can be accessed by any remote early detection communication reader that interrogates the REDCF, without any authentication being necessary. Access to remote early detection communication data is controlled on the basis of possession of the correct key from which the TOE-specific decryption key can be derived.

#### 1.2.3.3 Accountability of users

User activity is recorded such that users can be held accountable for their actions.

#### 1.2.3.4 Audit of events and faults

The TOE detects and records a range of events and faults.

#### 1.2.3.5 Residual information protection for secret data

Encryption keys and certificates are deleted from the TOE when no longer needed, such that the information can no longer be retrieved.

#### 1.2.3.6 Integrity and authenticity of exported data

The integrity and authenticity of user data exported (downloaded) to an external storage medium, in accordance with [5] Annex 1C, Appendix 7, is assured through the use of digital signatures.

#### 1.2.3.7 Stored data accuracy

Data stored in the TOE fully and accurately reflects the input values from all sources (motion sensor, VU real time clock, calibration connector, Tachograph cards, VU keyboard, external GNSS facility (if applicable)).

### 1.2.3.8 Reliability of services

The TOE provides features that aim to assure the reliability of its services. These features include, but are not limited to self-testing, physical protection, control of executable code, resource management, and secure handling of events. If the TOE allows applications other than the tachograph application, then separation of application execution and security data must be implemented.

### 1.2.3.9 Data exchange

The confidentiality and integrity of data exchange with the remote early detection communication reader and the workshop card is maintained as required by [5] Annex 1C, Appendix 11.

#### **1.2.4 TOE type**

- The TOE type is a second-generation digital tachograph vehicle unit<sup>2</sup>. Second generation digital tachographs, called smart tachographs, include a connection to the global navigation satellite system (GNSS) facility, a remote early detection communication facility, and an interface with intelligent transport systems.
- The typical life cycle of the VU is depicted in Figure 4 below.
- The security policy defined by this protection profile focuses on the operational phase in the end user environment. However, some single properties of the calibration phase, being significant for the security of the TOE in its operational phase, are also considered by the

<sup>&</sup>lt;sup>2</sup> Note that if the VU is designed to operate with an external GNSS facility, the TOE is only a part of the VU. The terms VU or vehicle unit is often used within the PP interchangeably with the term TOE, but it is important to recognise the distinction when an external GNSS facility is present.

current PP. The TOE distinguishes between its calibration and operational phases by modes of operation as defined in [5]: operational, control and company modes presume the operational phase, whereby the calibration mode presumes the calibration phase of the VU.

A security evaluation/certification conformant to this PP will have to consider all life phases to the extent required by the assurance package chosen here for the TOE (see section 6.2 below). Usually, the TOE delivery from its manufacturer to the first customer (an approved workshop³) happens exactly at the transition from the manufacturing to the calibration phase.

<sup>&</sup>lt;sup>3</sup> A vehicle manufacturer may also be an approved workshop.

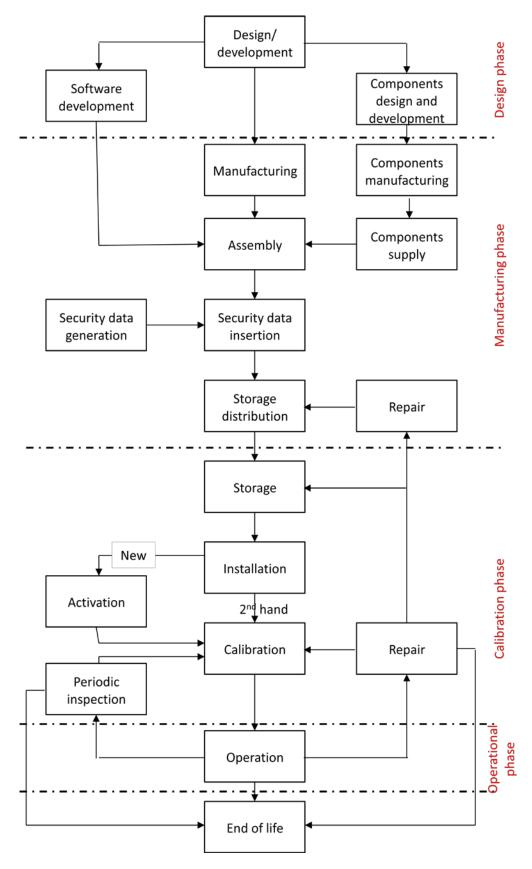


Figure 4 - VU typical lifecycle

Note that Repair in the above diagram may include refurbishment, in which case depersonalisation may be required. The ST author should show the lifecycle model for the TOE.

#### 1.2.5 TOE connectivity

The vehicle unit's operational environment is depicted in Figure 5 and Figure 6 below.

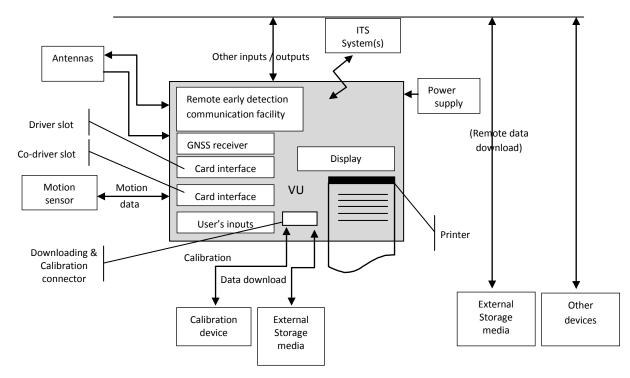


Figure 5 - VU operational environment (internal remote early detection communication facility / internal GNSS receiver)

- The following TOE-external components are
  - a) mandatory for a proper TOE operation:
    - power supply (e.g. from the vehicle in which the TOE is installed)
    - motion sensor
    - access to GNSS signals (either provided within the TOE or through an external GNSS facility (see [5] Annex 1C, Appendix 12))
    - DSRC connection to a remote early detection communication reader (either provided within the TOE or through an external remote early detection communication facility (see [5] Annex 1C, Appendix 14));
  - b) functionally necessary for an Annex I C compliant operation:
    - calibration device (calibration phase only)
    - tachograph cards (four different types)
    - printer paper
    - external storage media for data download;
  - c) helpful for a convenient TOE operation, but not required:

- connection to the vehicle network (e.g. CAN-connection, see [7])
- connection to ITS systems (see [5] Annex 1C, Appendix 13).

Application note 1: The TOE will verify whether the connected motion sensor, tachograph cards, and external GNSS facility (if applicable) possess appropriate credentials showing that they belong to the digital tachograph system. A security certification according to [5], Annex 1C, Appendix 10 is a prerequisite for the type approval of a motion sensor, tachograph cards, and of an external GNSS facility.

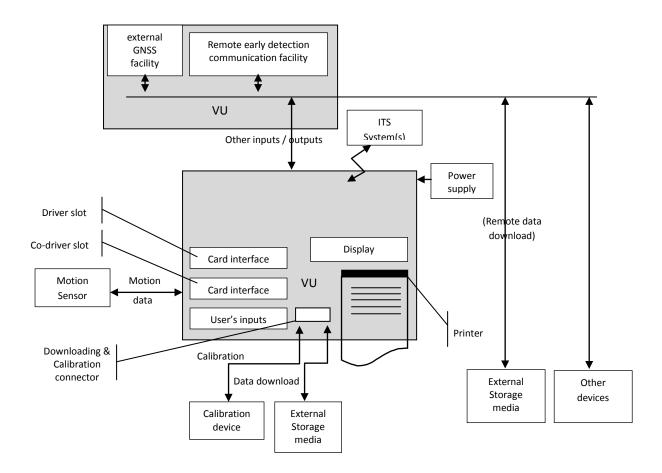


Figure 6 - VU operational environment (external remote early detection communication facility / external GNSS facility)

Application note 2: Due to the necessity of ensuring a smooth transition between the 1<sup>st</sup> generation digital tachograph system and the 2<sup>nd</sup> generation specified in [5], Annex IC, the TOE is operated and used not only with 2<sup>nd</sup> generation tachograph cards, but also with 1<sup>st</sup> generation tachograph cards (i.e. using the security mechanisms and card interface protocol specified in [5] Annex 1C for the 1<sup>st</sup> generation). This applies to 1<sup>st</sup> generation driver, company and control cards, but not to workshop cards, mainly because 1<sup>st</sup> generation workshop cards do not contain the security elements necessary to pair the TOE with 2<sup>nd</sup> generation motion sensors.

The capability of the TOE to be used with 1<sup>st</sup> generation tachograph cards may be suppressed once and forever by workshops, so that 1<sup>st</sup> generation tachograph cards can no longer be accepted by the TOE. This may only be done after the European Commission has launched a procedure aiming to request workshops to do so, for example during the periodic inspection of recording equipment. Such procedure may be needed according to the results of a digital tachograph system threat assessment.

The TOE therefore contains both  $\mathbf{1}^{st}$  generation and  $\mathbf{2}^{nd}$  generation security elements, and is able to execute both  $\mathbf{1}^{st}$  generation and  $\mathbf{2}^{nd}$  generation security mechanisms, according to the generation of the cards that are inserted in the TOE.

Full details of inter-generational operability requirements are in [5], Annex IC, Appendix 15.

## **2** Conformance Claims

## 2.1 CC conformance claim

- 37 This protection profile claims conformance to:
  - Common Criteria for Information Technology Security Evaluation, Part 1: Introduction and General Model; CCMB-2012-09-001, Version 3.1, Revision 4, September 2012 [1]
  - Common Criteria for Information Technology Security Evaluation, Part 2: Security Functional Components; CCMB-2012-09-002, Version 3.1, Revision 4, September 2012
     [2]
  - Common Criteria for Information Technology Security Evaluation, Part 3: Security
    Assurance Components; CCMB-2012-09-003, Version 3.1, Revision 4, September 2012
     [3]

as follows:

Part 2 extended,

Part 3 conformant (EAL4 augmented by ATE\_DPT.2 and AVA\_VAN.5).

## 2.2 PP claim

This protection profile does not claim conformance to any other protection profile.

# 2.3 Package claim

This protection profile claims conformance to the assurance package defined in [5] Annex 1C, Appendix 10, as follows:

"SEC\_006 The assurance level for each Protection Profile shall be EAL4 augmented by the assurance components ATE\_DPT.2 and AVA\_VAN.5"

## 2.4 Conformance claim rationale

This protection profile does not claim any conformance with other protection profiles. Therefore, no conformance claim rationale is provided here.

### 2.5 Conformance statement

This protection profile requires *strict* conformance of any security target or protection profile claiming conformance to this protection profile.

# **3 Security Problem Definition**

## 3.1 Introduction

### **3.1.1** Assets

The primary assets to be protected by the TOE are (please refer to the glossary in section 8 for the term definitions):

| No. | Asset   | Definition  |
|-----|---|---|
| 1   | user data (recorded<br>by or stored in the<br>TOE)                  | Any data, other than security data (see<br>Annex A) recorded or stored by the VU, as<br>required by of [5], Annex 1C, Section 3.12. |
| 2   | user data<br>transferred  | All user data being transferred from or to the TOE.   |
|     | between the TOE<br>and an external<br>connected device <sup>4</sup> | A TOE communication partner can be:   |
|     |   | - a motion sensor,  |
|     |   | - a tachograph card   |
|     |   | - an external GNSS facility (if present)  |
|     |   | - a remote early detection communication facility, or   |
|     |   | - an external medium for data download.   |
|     |   | Motion data are part of this asset.   |
|     |   | User data can be received and sent.   |

Table 2 - Primary assets

- 43 All these primary assets represent User Data in the sense of the CC.
- The secondary assets also having to be protected by the TOE in order to achieve a sufficient protection of the primary assets are:

| No. | Asset                                     | Definition   |
|-----|---|--|
| 3   | TOE design and software code              | Design information and source code (uncompiled or reverse engineered) for the TOE that could facilitate an attack.                       |
| 4   | TOE hardware                              | Hardware used to implement and support TOE functions.  |
| 5   | TOE immanent secret security data         | Secret security elements (i.e. symmetric and private keys) used by the TOE in order to enforce its security functionality (see Annex A). |
| 6   | TOE immanent non-<br>secret security data | Non-secret security elements (i.e. certificates and public keys) used by the   |

<sup>&</sup>lt;sup>4</sup> No security functions are prescribed for the protection of data transferred through an ITS interface. Therefore for the purposes of this PP it is not an asset to be protected, and it is not listed here

| No. | Asset              | Definition  |
|-----|--------------------|---|
|     |                    | TOE in order to enforce its security functionality (see Annex A).   |
| 7   | TOE internal clock | Time source within a vehicle unit.  |
| 8   | Location data      | The location data is based on the National Marine Electronics Association (NMEA) sentence Recommended Minimum Specific (RMC) GNSS Data, which contains the Position information (Latitude, Longitude), Time in UTC format (hhmmss.ss), and Speed Over Ground in Knots plus additional values. |

**Table 3 - Secondary assets** 

#### Application note 3:

The workshop card requires authentication of a human user by requiring him to present a correct PIN value to the card. The vehicle unit (i) transmits the PIN verification value input by the human user to the card, and (ii) receives the card response to this verification attempt. A workshop tachograph card can only be used within the calibration phase (see A.Card\_Availability below), which is presumed to be trustworthy (see A.Approved\_Workshops below). Hence, no threat agent is presumed while using a workshop tachograph card. In this context, the VU is not required to secure a PIN verification value and any card response to a verification attempt.

The secondary assets represent the TSF and TSF-data in the sense of the CC.

#### 3.1.2 Subjects and external entities

The subjects and external entities considered by this protection profile are listed in the following table:

| No. | Role               | Definition   |
|-----|--------------------|--|
| 1   | Human user         | Human users are to be understood as legitimate human user of the TOE. The legitimate human users of the VU comprise drivers, controllers, workshops and companies. A human user is in possession of a valid tachograph card.   |
| 2   | Unknown user       | Unauthenticated user   |
| 3   | Motion sensor      | Part of the recording equipment, providing a signal representative of vehicle speed and/or distance travelled. A MS possesses credentials for its authentication and their validity is verifiable. Valid credentials are MS serial number encrypted with the identification key together with pairing key encrypted with the master key. |
| 4   | Tachograph<br>card | Smart cards intended for use with the recording equipment. Tachograph cards allow for identification by the recording equipment of the identity (or identity group) of the   |

| No. | Role  | Definition  |
|-----|---|---|
|     |   | cardholder and allow for data transfer and storage. A tachograph card is one of the following types: - driver card,   |
|     |   | - control card,   |
|     |   | - workshop card,  |
|     |   | - company card.   |
|     |   | A tachograph card possesses valid credentials for its authentication and their validity is verifiable.  Valid credentials for 1 <sup>st</sup> generation cards are a certified key pair for authentication being verifiable up to EUR.PK.  Valid credentials for 2 <sup>nd</sup> generation cards are a certified key pair for authentication, being verifiable up to a EUR certificate known by the VU (possibly via a link certificate). <sup>5</sup> |
| 5   | External GNSS facility                      | An external GNSS facility possesses credentials for its authentication and their validity is verifiable. Only applicable if an external GNSS facility is used.  |
|     |   | Valid credentials are a certified key pair for authentication, being verifiable up to a EUR certificate known by the VU (possibly via a link certificate).  |
| 6   | Remote early detection communication reader | The equipment used to perform targeted roadside checks.   |
| 7   | External ITS device                         | Intelligent Transport Systems (ITS) connected using a standardised interface.   |
| 8   | Unknown<br>equipment                        | A technical device not possessing valid credentials for its authentication, or for which validity of its credentials is not verifiable.   |
| 9   | Attacker                                    | An attacker is a threat agent (a person or a process acting on his behalf) trying to undermine the security policy defined by the current PP, especially to change properties of the assets that have to be maintained. The attacker is assumed to possess an at most <i>high</i> attack potential.  Please note that the attacker might assume any subject role recognised by the TOE.   |

Table 4 - Subjects and external entities

The table above defines the subjects in the sense of the CC that can be recognised by the TOE independent of their nature (human or connected entity). Where a successful appropriate identification and authentication process takes place, the TOE creates – for each of those respective external entities – an 'image' inside, and 'works' then with this TOE internal image (also called subject in the CC). From this point of view, the TOE itself does not distinguish between 'subjects' and 'external entities'. There is no dedicated

<sup>&</sup>lt;sup>5</sup> See Annex A for definitions of European level (EUR) keys and certificates.

subject with the role 'attacker' within the current security policy, whereby an attacker might 'capture' any subject role recognised by the TOE.

## 3.2 Threats

- This section describes the threats to be averted by the TOE independently or in collaboration with its IT environment. These threats arise from the assets protected by the TOE and the method of TOE's use in the operational environment.
- The threats are defined in the following tables.

| Label                | Threat  |
|----------------------|---|
| T.Card_Data_Exchange | Attackers could try to modify user data while being exchanged between VU and tachograph cards (addition, modification, deletion, replay of data).   |
| T.Remote_Detect_Data | Attackers could try to modify user data, concerning possible manipulation or misuse, targeted to remote early detection equipment roadside checks (addition, modification, deletion, replay of data). |
| T.Output_Data        | Attackers could try to modify, and thus misrepresent, user data during output (print, display or download).   |

Table 5 - Threats addressed solely by the TOE.

| Label                    | Threat   |
|--------------------------|--|
| T.Access                 | Attackers (e.g. human users) could try to access functions not allowed to them (e.g. drivers gaining access to calibration function), to modify or delete user data.   |
| T.Calibration_Parameters | Human users could try to use a miscalibrated TOE (through calibration data modification, or through organisational weaknesses) to misrepresent driver activities (user data).  |
| T.Clock                  | Attackers could try to modify the internal clock of the TOE, and interfere with the correct operation of the TOE.  |
| T.Design                 | Attackers could try to gain illicit knowledge of the TOE design and software code, either from manufacturer's material (e.g. through theft or bribery) or from reverse engineering, interfere with the correct operation of the TOE.                     |
| T.Environment            | Attackers could use environmental attacks (thermal, electromagnetic, optical, chemical or mechanical) to interfere with processing of user data.   |
| T.Fake_Devices           | Attackers could try to connect unknown equipment (fake motion sensor, tachograph card or external GNSS facility) to the TOE to misrepresent driver activities (user data at rest or being transferred between the TOE and an external connected device). |
| T.Hardware               | Attackers could try to modify TOE hardware, and interfere with the   |

<sup>&</sup>lt;sup>6</sup> Part of user data. For definition of calibration data see [5] Annex 1C, Chapter 3.12.10.

Page 23 of 108

|                  | correct operation of the TOE.  |
|------------------|--|
| T.Identification | Human users could try to use several identities or no identity to misrepresent driver activities (user data).  |
| T.Motion_Sensor  | Attackers could try to modify motion data (addition, modification, deletion, replay of signal), part of user data, to misrepresent driver activities (user data).  |
| T.Location_Data  | Attackers could try to modify location data when transmitted by an external GNSS facility (addition, modification, deletion, replay of signal) <sup>7</sup> to misrepresent driver activities (user data). |
| T.Power_Supply   | Attackers could try to interfere with the recording or transmission of user data by modifying (cutting, reducing, increasing) the TOE's power supply to interfere with its correct operation.              |
| T.Security_Data  | Attackers could try to gain illicit knowledge of security data during security data generation or transport or storage in the equipment, and attempt to misrepresent driver activities (user data).        |
| T.Software       | Attackers could try to modify TOE software in order to interfere with the correct operation of the TOE.  |
| T.Stored_Data    | Attackers could try to modify stored data (security or user data) in order to misrepresent driver activities (user data).  |
| T.Tests          | The use of non-invalidated test modes or of existing back doors by an attacker could interfere with the correct recording or transmission of user data.  |

Table 6 - Threats addressed by the TOE and its operational environment

# 3.3 Assumptions

This section describes the assumptions that are made about the operational environment in order to be able to provide the security functionality. If the TOE is placed in an operational environment that does not uphold these assumptions it may be unable to operate in a secure manner.

The assumptions are provided in the following table.

| Short name          | Assumption   |
|---------------------|--|
| A.Activation        | Vehicle manufacturers and fitters or workshops activate the TOE after its installation at the latest before the vehicle is used in scope of Regulation (EC) N° 561/2006. |
| A.Approv_Workshops  | The Member States approve, regularly control and certify trusted fitters and workshops to carry out installations, calibrations, checks, inspections, repairs.           |
| A.Card_Availability | Tachograph cards are available to the TOE human users and delivered by Member State authorities to authorised persons  |

<sup>&</sup>lt;sup>7</sup> T.Location\_Data may be regarded as not applicable when an internal GNSS receiver is used.

|                        | only.  |
|------------------------|--|
|                        | ,  |
| A.Card_Traceability    | Card delivery is traceable (white lists, black lists), and black lists are used during security audits.  |
| A.Cert_Infrastructure  | Within the European Smart Tachograph system required key pairs and corresponding certificates are generated, managed and communicated using standardised and secure methods (see [5] Annex 1C, Chapter 3). |
| A.Controls             | Law enforcement controls of the TOE will be performed regularly and randomly, and must include security audits (as well as visual inspection of the TOE).  |
| A.Driver_Card_Unique   | A driver possesses, at one time, one valid driver card only.   |
| A.Faithful_Calibration | Approved fitters and workshops enter proper vehicle parameters in recording equipment during calibration.  |
| A.Inspections          | Recording equipment will be periodically inspected and calibrated.   |
| A.Compliant_Drivers    | Drivers use their cards in accordance with provided guidance, and properly select their activity for those that are manually selected  |
| A.Type_Approved_Dev    | The TOE will only be operated together with a motion sensor and an external GNSS facility (if applicable) that are type approved according to [5] Annex 1C.8   |
| A.Bluetooth            | Bluetooth pairing and Bluetooth connection of the ITS interface are sufficiently secure not to compromise the objectives of this PP.   |

**Table 7 - Assumptions** 

# 3.4 Organisational security policies

- This section shows the organisational security policies that are to be enforced by the TOE, its operational environment, or a combination of the two.
- 52 The organisational security policies are provided in the following table.

| Short name | Organisational Security Policy   |
|------------|--|
| P.Crypto   | The cryptographic algorithms described in [5] Annex 1C, Appendix 11 shall be used where data confidentiality, integrity, authenticity and/or non-repudiation need to be protected. |

**Table 8 - Organisational security policy** 

 $<sup>^{8}</sup>$  Type approval requirements include Common Criteria certification against the relevant digital tachograph protection profile.

# 4 Security Objectives

- This section identifies the security objectives for the TOE and for its operational environment. The security objectives are a concise and abstract statement of the intended solution to the problem defined by the security problem definition. The role of the security objectives is threefold:
  - provide a high-level, natural-language solution of the problem;
  - divide this solution into two part-wise solutions, that reflect that different entities each have to address a part of the problem;
  - demonstrate that these part-wise solutions form a complete solution to the problem.

## 4.1 Security objectives for the TOE

The TOE security objectives address the protection to be provided by the TOE, independent of the TOE environment, and are listed in the table below.

| Short name        | Security objective for the TOE  |
|-------------------|---|
| O.Access          | The TOE must control user access to functions and data on the basis of user type and identity.  |
| O.Authentication  | The TOE must authenticate users and connected entities (when a trusted path or trusted channel needs to be established towards these users).  |
| O.Accountability  | The TOE must collect accurate accountability data.  |
| O.Audit           | The TOE must audit attempts to undermine system security and trace them to associated users.  |
| O.Integrity       | The TOE must maintain stored data integrity.  |
| O.Output          | The TOE must ensure that data output accurately reflects data measured or stored.   |
| O.Processing      | The TOE must ensure that processing of inputs to derive user data is accurate.  |
| O.Reliability     | The TOE must provide a reliable service.  |
| O.Secure_Exchange | The TOE must secure data exchanges with the motion sensor, with tachograph cards, with the external GNSS facility (if applicable) and with the remote early detection communication reader. |
| O.Software_Update | Where updates to TOE software are possible, the TOE must  |

<sup>&</sup>lt;sup>9</sup> Trusted channel is referred to in [5], Annex IC, Appendix 11 as a secure messaging session.

check their authenticity and integrity before installing them. 10

Table 9 - Security objectives for the TOE

# 4.2 Security objectives for the operational environment

The security objectives for the operational environment address the protection that must be provided by the TOE environment, independent of the TOE itself, and are listed in the table below.

| Specific phase      | Short name          | Security objective for the environment  |
|---------------------|---------------------|---|
| Design phase        | OE.Development      | VU developers must ensure that the assignment of responsibilities during development is done in a manner which maintains IT security  |
| Manufacturing phase | OE.Manufacturing    | VU manufacturers must ensure that the assignment of responsibilities during manufacturing is done in a manner which maintains IT security and that during the manufacturing process the VU is protected from physical attacks which might compromise IT security                |
|                     | OE.Data_Generation  | Security data generation algorithms must be accessible to authorised and trusted persons only.  |
|                     | OE.Data_Transport   | Security data must be generated, transported, and inserted into the TOE, in such a way to preserve its appropriate confidentiality and integrity  |
|                     | OE.Delivery         | VU manufacturers, vehicle manufacturers and fitters or workshops must ensure that handling of the TOE is done in a manner which maintains IT security.  |
|                     | OE.Software_Upgrade | Software revisions must be granted security certification before they can be implemented in the TOE.  |
|                     | OE.Data_Strong      | Security data inserted into the TOE for compatibility with 2 <sup>nd</sup> generation tachograph cards, motion sensors, EGFs (if present) and remote early detection communication readers must be as cryptographically strong as required by [5] Annex 1C, Appendix 11 Part B. |

<sup>&</sup>lt;sup>10</sup> Where software update is implemented in the TOE the ST author must add iterations of FCS components to describe the approach employed to protect the authenticity and integrity of the update.

| Specific phase    | Short name                | Security objective for the environment   |
|-------------------|---------------------------|--|
|                   |                           | Security data inserted into the TOE for compatibility with 1 <sup>st</sup> generation tachograph cards and motion sensors must be as cryptographically strong as required by [5] Annex 1C, Appendix 11 Part A. |
|                   | OE.Test_Points            | All commands, actions or test points, specific to the testing needs of the manufacturing phase of the VU must be disabled or removed before the end of the manufacturing process.                              |
| Calibration phase | OE.Activation             | Vehicle manufacturers and fitters or workshops must activate the TOE after its installation before the vehicle is used in scope of Regulation (EC) N° 561/2006.  |
|                   | OE.Approv_Workshops       | Installation, calibration and repair of recording equipment must be carried out by trusted and approved fitters or workshops.  |
|                   | OE.Faithful_Calibration   | Approved fitters and workshops must enter proper vehicle parameters in recording equipment during calibration.   |
| Operational phase | OE.Card_Availability      | Tachograph cards must be available to TOE human users and delivered by Member State Authorities to authorised persons only.  |
|                   | OE.Card_Traceability      | Card delivery shall be traceable (white lists, black lists), and black lists must be used during security audits.  |
|                   | OE.Controls               | Law enforcement controls must be performed regularly and randomly, and must include security audits.   |
|                   | OE.Driver_Card_Uniqu<br>e | A driver must possess, at one time, one valid driver card only.  |
|                   | OE.Compliant_Drivers      | Drivers must use their cards in accordance with provided guidance, and must properly select their activity for those that are manually selected.   |
|                   | OE.Regular_Inspection     | Recording equipment must be periodically inspected and calibrated.   |
|                   | OE.Type_Approval_MS       | The Motion Sensor of the recording equipment connected to the TOE must be type approved according to [5] Annex 1C.   |

\_

 $<sup>^{11}</sup>$  Identification and authentication of the motion sensor depends on the motion sensor having implemented the required mechanisms to support it.

| Specific phase | Short name           | Security objective for the environment  |
|----------------|----------------------|---|
|                | OE.Type_Approval_EGF | The external GNSS facility connected to the TOE (if applicable) must be type approved according to [5] Annex 1C <sup>12</sup> .   |
|                | OE.Bluetooth         | Bluetooth pairing and Bluetooth connection of the ITS interface must be established such that they are sufficiently secure not to allow compromise of the assets.                               |
|                | OE.EOL               | When no longer in service the TOE must be disposed of in a secure manner, which means, as a minimum, that the confidentiality of symmetric and private cryptographic keys has to be safeguarded |

Table 10 Security objectives for the operational environment

Please note that the design and the manufacturing phases are not the intended usage environments for the TOE (see section 1.2.4). The security objectives for these phases being due to the current security policy (OE.Development, OE.Manufacturing, OE.Test\_Points, OE.Delivery) are subject to the assurance class ALC. Hence, the related security objectives for the design and the manufacturing phases do not address any potential *TOE user* and, therefore, cannot be reflected in the documents of the assurance class AGD. The remaining security objectives for the manufacturing phase (OE.Sec\_Data\_Generation, OE.Sec\_Data\_Transport and OE.Sec\_Data\_Strong) are subject to the ERCA and MSA Policies and, therefore, are not specific for the TOE.

 $<sup>^{12}</sup>$  OE.Type\_Approval\_EGF may be regarded as trivially met when an internal GNSS facility is used.

# **5 Extended Components Definition**

- This protection profile uses a component that is defined as an extension to CC Part 2.
- The extended component is FCS\_RNG.1 Random number generation. This component is fully defined and justified in [8] Section 3. This PP defines a restricted set of ways in which the extended component can be used in a security target. These are set out in Annex B, and further information is provided in [8].

## 5.1 Rationale for extended component

CC Part 2 [2] defines two components FIA\_SOS.2 and FCS\_CKM.1 that are similar to FCS\_RNG.1. However, FCS\_RNG.1 allows the specification of requirements for the generation of random numbers in a manner that includes necessary information for intended use, as is required here. These details describe the quality of the generated data that other security services rely upon. Thus by using FCS\_RNG a PP or ST author is able to express a coherent set of SFRs that include the generation of random numbers as a security service.

## 5.2 Extended component definition

This section describes the functional requirements for the generation of random numbers, which may be used as secrets for cryptographic purposes or authentication. The IT security functional requirements for a TOE are defined in an additional family (FCS\_RNG) of the Class FCS (Cryptographic support).

### **5.2.1** FCS\_RNG Generation of random numbers

#### Family behaviour

This family defines quality requirements for the generation of random numbers that are intended to be used for cryptographic purposes.

#### **Component levelling**



FCS\_RNG.1 Generation of random numbers, requires that the random number generator implements defined security capabilities and that the random numbers meet a defined quality metric.

Management: FCS\_RNG.1

There are no management activities foreseen.

Audit: FCS\_RNG.1

There are no auditable events foreseen

FCS\_RNG.1 Generation of random numbers

Hierarchical to: -

| Dependencies: | -  |
|---------------|--|
| FCS_RNG.1.1   | The TSF shall provide a [selection: physical, non-physical true, deterministic, hybrid physical, hybrid deterministic] random number generator that implements: [assignment: list of security capabilities]. |
| FCS_RNG.1.2   | The TSF shall provide random numbers that meet [assignment: a defined quality metric].   |

# **6** TOE Security Requirements

- This section defines the detailed security requirements that shall be satisfied by the TOE. The statement of **TOE security requirements** defines the *functional* and *assurance* security requirements that the TOE needs to satisfy in order to meet the security objectives for the TOE.
- The CC allows several operations to be performed on security requirements (on the component level); refinement, selection, assignment, and iteration are defined in paragraph 8.1 of Part 1 [1] of the CC. Each of these operations is used in this PP.
- The **refinement** operation is used to add detail to a requirement, and, thus, further restricts a requirement. Refinements of security requirements are denoted in such a way that added words are in **bold text** and changed words are crossed out.
- The **selection** operation is used to select one or more options provided by the CC in stating a requirement. Selections that have been made by the PP author are denoted by <a href="underlined text">underlined text</a>. Selections to be filled in by the ST author appear in square brackets with an indication that a selection is to be made, [selection:], and are *italicised*.
- The **assignment** operation is used to assign a specific value to an unspecified parameter, such as the length of a password. Assignments that have been made by the PP author are denoted by <u>underlined text</u>. Assignments to be filled in by the ST author appear in square brackets with an indication that an assignment is to be made [assignment:], and are *italicised*. In some cases the assignment made by the PP authors defines a selection to be performed by the ST author. Thus, this text is underlined and italicised like *this*.
- The **iteration** operation is used when a component is repeated with varying operations. Iteration is denoted by showing a number and identifier in brackets after the component name, and the iteration number after each element designator.

# **6.1** Security functional requirements for the TOE

This section is subdivided to show security functional requirements that relate to the TOE itself, and those that relate to external communications. This is to facilitate comparison of the communication requirements between this PP and others in the PP family. Section 6.1.1 addresses requirements for the VU. Section 6.1.2 addresses the communication requirements for 2<sup>nd</sup> generation tachograph cards to be used with the TOE. Section 6.1.3 addresses the communication requirements for 1<sup>st</sup> generation tachograph cards to be used with the TOE.

#### 6.1.1 Security functional requirements for the VU

### 6.1.1.1 Class FAU Security Audit

6.1.1.1.1 FAU\_GEN.1 Security audit data generation

Hierarchical to: -

Dependencies: FPT\_STM.1 Reliable time stamps

FAU GEN.1.1 The TSF shall be able to generate an audit record and display a visual

warning of the following auditable events:

a) Start-up and shutdown of the audit functions;

- b) All auditable events for the [selection, choose one of: *minimum, basic, detailed, not specified*] level of audit; and
- c) [The events listed in [5] Annex 1C, section 3.9].

FAU\_GEN.1.2 The TSF shall record within each audit record at least the following information:

- a) Date and time of event, type of event, subject identity, and the outcome (success or failure) of the event<sup>13</sup>, and
- b) For each audit event type, based on the auditable event definitions of the functional components included in the PP/ST, [the data to be recorded for each event type listed in [5] Annex 1C, sections 3.12.8 and 3.12.9].

#### 6.1.1.1.2 FAU\_SAR.1 Audit review

Hierarchical to: -

Dependencies: FAU GEN.1 Audit data generation

FAU\_SAR.1.1 The TSF shall provide [anyone, subject to the requirements of [5] Annex

<u>1C paragraph 13</u>] with the capability to read [the information required to be recorded by FAU GEN.1 and imported motion sensor audit data]

from the audit records.

FAU SAR.1.2 The TSF shall provide the audit records in a manner suitable for the user

to interpret the information.

#### 6.1.1.1.3 FAU STG.1 Protected audit trail storage

Hierarchical to: -

Dependencies: FAU\_GEN.1 Audit data generation

FAU\_STG.1.1 The TSF shall protect the stored audit records in the audit trail from

unauthorised deletion.

FAU\_STG.1.2 The TSF shall be able to [selection, choose one of: prevent, detect<sup>14</sup>]

unauthorized modifications to the stored audit records in the audit trail.

#### 6.1.1.1.4 FAU\_STG.4 Prevention of audit data loss

Hierarchical to: FAU\_STG.3

Dependencies: FAU\_STG.1 Protected audit trail storage

FAU STG.4.1 The TSF shall [overwrite the oldest stored audit records] and

[assignment: other actions to be taken in case of audit storage failure] if

the audit trail is full.

<sup>&</sup>lt;sup>13</sup> The outcome of the event need only be recorded where such a concept is relevant to the event.

<sup>&</sup>lt;sup>14</sup> Audit records are "events/faults" defined in [5] Annex 1C, Ssections 3.9, 3.12.8 and 3.12.9. A compromised audit record will trigger a "(code:14H) Stored user data integrity error", see Appendix 1, 2.70 "EventFaultType".

Application note 4: As a minimum the data memory shall be able to hold events data as

required by [5] Annex 1C, section 3.12.8 without overwriting.

Application note 5: The requirements in FAU STG.1 and FAU STG.4 apply equally to

imported motion sensor audit data as to audit data generated by the

TOE.

#### 6.1.1.2 Class FCO Communication

### 6.1.1.2.1 FCO\_NRO.1 Selective proof of origin

Hierarchical to:

Dependencies: FIA\_UID.1 Timing of identification

FCO\_NRO.1.1 The TSF shall be able to generate evidence of origin for [data downloads

to external media and DSRC transmissions to the remote early detection

<u>communication reader</u>] at the request of the [<u>originator</u><sup>15</sup>] **in** 

accordance with [5], Annex 1C, Appendix 11, Chapters 14 and 13,

respectively.

FCO\_NRO.1.2 The TSF shall be able to relate the [identity (VU private key (VU Sign.SK)

and VU DSRC key (VU<sub>DSRC\_</sub> MAC))] of the originator (vehicle unit) of the information, and the [user data to be downloaded to external media and remote tachograph monitoring data transmitted to the remote early detection communication reader] of the information to which the

evidence applies.

FCO\_NRO.1.3 The TSF shall provide a capability to verify the evidence of origin of

information to [the recipient] given [that the digital signature or the MAC can be verified (see [5], Annex 1C, Appendix 11, Chapters 14 and

<u>13</u>].

### 6.1.1.3 Class FDP User data protection

## 6.1.1.3.1 FDP\_ACC.1 Subset access control (1:FIL)

Hierarchical to: -

Dependencies: FDP ACF.1 Security attribute based access control

FDP ACC.1.1(1:FIL)The TSF shall enforce the [File Structure SFP<sup>16</sup>] on [assignment: list of

subjects, objects, and operations among subjects and objects covered by

the SFP].

Application note 6: Tachograph application and data files structure shall be created

during the manufacturing process and then locked against any future modification or deletion. This SFR iteration relates to application and

data file structures themselves.

<sup>&</sup>lt;sup>15</sup> The originator is the vehicle unit.

<sup>&</sup>lt;sup>16</sup> As defined in FDP\_ACC.1(1:FIL) and FDP\_ACF.1.1(1:FIL)

#### 6.1.1.3.2 FDP ACF.1 Security attribute based access control (1:FIL)

Hierarchical to:

Dependencies: FDP ACC.1 Subset access control

FMT MSA.3 Static attribute initialisation

FDP\_ACF.1.1(1:FIL)The TSF shall enforce the [File Structure SFP] to objects based on the following [assignment: list of subjects and objects controlled under the indicated SFP, and for each, the SFP-relevant security attributes, or named groups of SFP-relevant attributes].

- FDP\_ACF.1.2(1:FIL)The TSF shall enforce the following rules to determine if an operation among controlled subjects and controlled objects is allowed: [none].
- FDP\_ACF.1.3(1:FIL)The TSF shall explicitly authorize access of subjects to objects based on the following additional rules: [none].
- FDP\_ACF.1.4(1:FIL)The TSF shall explicitly deny access of subjects to objects based on the following additional rules: [application and data files structure and access conditions shall be created during the manufacturing process, and then locked from any future modification or deletion].

#### 6.1.1.3.3 FDP\_ACC.1 Subset access control (2:FUN)

Hierarchical to: -

Dependencies: FDP ACF.1 Security attribute based access control

FDP\_ACC.1.1(2:FUN) The TSF shall enforce the [Function SFP $^{17}$ ] on [assignment: list of subjects, objects, and operations among subjects and objects covered by the SFP].

Application note 7: The assignment in this iteration relates to control over access to operational modes, calibration functions, time adjustment, manually entry of data, and tachograph card removal.

#### 6.1.1.3.4 FDP ACF.1 Security attribute based access control (2:FUN)

Hierarchical to: -

Dependencies: FDP ACC.1 Subset access control

FMT MSA.3 Static attribute initialisation

FDP\_ACF.1.1(2:FUN) The TSF shall enforce the [Function SFP] to objects based on the following [assignment: list of subjects and objects controlled under the indicated SFP, and for each, the SFP-relevant security attributes, or named groups of SFP-relevant attributes].

- FDP\_ACF.1.2(2:FUN) The TSF shall enforce the following rules to determine if an operation among controlled subjects and controlled objects is allowed: [
  - the rules listed in [5], Annex 1C, section 2.3 related to mode of operation;
  - <u>before its activation the VU shall give access to the calibration</u> function, even if not in calibration mode;

Page 35 of 108

<sup>&</sup>lt;sup>17</sup> As defined in FDP\_ACC.1(2:FUN) and FDP\_ACF.1.1(2:FUN)

- after its activation the VU shall fully enforce functions and data access rights as follows:
  - a) the calibration function shall be accessible in the calibration mode only,
  - b) the roadside calibration checking function shall be accessible in the control mode only,
  - c) the company locks management function shall be accessible in the company mode only,
  - d) the monitoring of control activities function shall be operational in the control mode only,
  - e) the downloading function shall not be accessible in the operational mode, with the following exceptions
    - i) as an optional feature, the recording equipment may, in any mode of operation, download data through any another means to a company authenticated through this channel (in such a case, company mode data access rights shall apply to this download),
    - ii) downloading a driver card when no other card type is inserted into the VU;
- the time adjustment function shall also allow for triggered adjustment of the current time, in calibration mode;
- driver activity and location data, stored on valid driver and/or workshop cards, shall be updated with activity and location data manually entered by the cardholder only for the period from last card withdrawal to current insertion;
- the release of tachograph cards shall function only when the vehicle is stopped and after the relevant data have been stored on the cards, and the release of the card shall require positive action by the human user].
- FDP ACF.1.3(2:FUN) The TSF shall explicitly authorize access of subjects to objects based on the following additional rules: [none].
- FDP ACF.1.4(2:FUN) The TSF shall explicitly deny access of subjects to objects based on the following additional rules: [
  - the TOE shall deny access to first generation tachograph cards if their use has been suppressed by a workshop].

### 6.1.1.3.5 FDP\_ACC.1 Subset access control (3:DAT)

Hierarchical to:

FDP ACF.1 Security attribute based access control Dependencies:

FDP ACC.1.1(3:DAT) The TSF shall enforce the [Data SFP $^{18}$ ] on [assignment: list of subjects, objects, and operations among subjects and objects covered by the SFP1.

<sup>&</sup>lt;sup>18</sup> As defined in FDP\_ACC.1(3:DAT) and FDP\_ACF.1.1(3:DAT)

Application note 8: The assignment in this iteration relates to control over access to VU

identification data, MS identification data, External GNSS Facility identification data, calibration mode data, security data and MS

audit records 19.

### 6.1.1.3.6 FDP ACF.1 Security attribute based access control (3:DAT)

Hierarchical to: -

Dependencies: FDP ACC.1 Subset access control

FMT MSA.3 Static attribute initialisation

FDP ACF.1.1(3:DAT) The TSF shall enforce the [Data SFP] to objects based on the

following [assignment: list of subjects and objects controlled under the indicated SFP, and for each, the SFP-relevant security attributes, or

named groups of SFP-relevant attributes].

FDP\_ACF.1.2(3:DAT) The TSF shall enforce the following rules to determine if an operation among controlled subjects and controlled objects is allowed:

 vehicle unit identification data is stored by the manufacturer and cannot be modified (except for software version related data and the approval number which may be changed in case of a software upgrade);

- the vehicle unit is able to record and store in its data memory, and prevent unauthorised modification of the serial number, approval number pairing date related to the 20 most recent pairings of motion sensors <sup>20</sup>;
- the vehicle unit is able to record and store in its data memory, and prevent unauthorised modification of the serial number, approval number and coupling date related to the 20 most recent coupled external GNSS facilities (if applicable)<sup>21</sup>;
- the vehicle unit is able to record and store in its data memory, and prevent unauthorised modification of known calibration parameters at the moment of activation, and data relevant to the first calibration following activation, the first calibration in the current vehicle, the five most recent calibrations (if several calibrations happen in the same day only the last one of the day shall be saved);
- the vehicle unit is able to record and store in its data memory, and prevent unauthorised modification of data relevant to the most recent time adjustment and the five largest time adjustments outside the frame of a regular calibration;
- the vehicle unit is able to store, and prevent unauthorised modification of the keys and certificates identified in Annex A, managed by the manufacturer;

<sup>&</sup>lt;sup>19</sup> These data are generated by the Motion Sensor, rather than by the TOE. Hence they represent, from the point of view of the TOE, just a kind of data to be stored.

<sup>&</sup>lt;sup>20</sup> This shall be done as a minimum on pairing.

<sup>&</sup>lt;sup>21</sup> This shall be done as a minimum on coupling.

- the vehicle unit is able to store in its data memory, and prevent
  unauthorised modification of the name of the manufacturer, address
  of the manufacturer, part number, serial number, software version
  number, software version installation date, year of manufacture,
  approval number;
- the vehicle unit is able to record and store in its data memory, and prevent unauthorised modification of audit records generated by the motion sensor;
- the vehicle unit is able to record and store in its data memory, and prevent unauthorised modification of audit records generated by the external GNSS facility (if applicable)].
- FDP\_ACF.1.3(3:DAT) The TSF shall explicitly authorize access of subjects to objects based on the following additional rules: [none].
- FDP\_ACF.1.4(3:DAT) The TSF shall explicitly deny access of subjects to objects based on the following additional rules: [
  - The TSF shall prevent access to secret cryptographic keys other than for use by the TSF in its cryptographic operations].

### 6.1.1.3.7 FDP\_ACC.1 Subset access control (4:UDE)

Hierarchical to: -

Dependencies: FDP\_ACF.1 Security attribute based access control

FDP\_ACC.1.1(4:UDE) The TSF shall enforce the [<u>User\_Data\_Export\_SFP</u><sup>22</sup>] on [assignment: list of subjects, objects, and operations among subjects and objects covered by the SFP].

Application note 9: The assignment in this iteration relates to control over access to data exported to a tachograph card that is related to the cardholder for the period of insertion.

### 6.1.1.3.8 FDP\_ACF.1 Security attribute based access control (4:UDE)

Hierarchical to: -

Dependencies: FDP\_ACC.1 Subset access control

FMT MSA.3 Static attribute initialisation

FDP\_ACF.1.1(4:UDE) The TSF shall enforce the [<u>User Data Export SFP</u>] to objects based on the following [assignment: *list of subjects and objects controlled under the indicated SFP, and for each, the SFP-relevant security attributes, or named groups of SFP-relevant attributes*].

FDP\_ACF.1.2(4:UDE) The TSF shall enforce the following rules to determine if an operation among controlled subjects and controlled objects is allowed:

 the vehicle unit shall update data stored on valid driver, workshop and control cards with all necessary data relevant to the period while the card is inserted and relevant to the cardholder<sup>23</sup>;

-

<sup>&</sup>lt;sup>22</sup> As defined in FDP\_ACC.1(4:UDE) and FDP\_ACF.1.1(4:UDE)

- the recording equipment shall update driver activity and places data stored on valid driver and/or workshop cards, with activity and places data manually entered by the cardholder;
- <u>only a controller can read remote early detection communication</u> facility data].

FDP\_ACF.1.3(4:UDE) The TSF shall explicitly authorize access of subjects to objects based on the following additional rules: [

- If the TOE is equipped with an ITS interface, as specified in [5] Annex 1C, Appendix 13, allowing the data recorded or produced by tachograph to be used in operational or calibration mode, by an external facility, personal data may only be made available if the verifiable consent of the driver, accepting his personal data can leave the vehicle network, is enabled.
- Pairing of the TOE with an external device via an ITS interface shall be protected by a dedicated and random PIN of at least 4 digits, recorded in and available through the display of each vehicle unit].

FDP\_ACF.1.4(4:UDE) The TSF shall explicitly deny access of subjects to objects based on the following additional rules: [

- In operational mode the TOE shall not output to display, printer or external devices any personal identification or card number unless they correspond to an inserted tachograph card;
- <u>In company mode driver related data shall only be output for periods</u> where no lock exists or no other company holds a lock;
- When no card is inserted driver related data shall be output relating only to the current and previous 8 calendar days].

### 6.1.1.3.9 FDP ACC.1 Subset access control (5:IS)

Hierarchical to: -

Dependencies: FDP ACF.1 Security attribute based access control

FDP\_ACC.1.1(5:IS) The TSF shall enforce the [Input\_Sources SFP<sup>26</sup>] on [assignment: list of subjects, objects, and operations among subjects and objects covered by the SFP].

Application note 10: The assignment in this iteration relates to control over use of data only from a valid source. This covers vehicle motion data, the VU's real time clock, recording equipment calibration parameters, tachograph cards and human user inputs. It also covers prevention of external inputs being accepted as executable code.

### 6.1.1.3.10 FDP\_ACF.1 Security attribute based access control (5:IS)

Hierarchical to:

<sup>23</sup> See [5] Annex 1C, Chaper 3.14.1 and 3.14.2.

<sup>&</sup>lt;sup>24</sup> Personal identification (surname and first name) shall be blanked.

<sup>&</sup>lt;sup>25</sup> Card number shall be partially blanked (every odd character).

<sup>&</sup>lt;sup>26</sup> As defined in FDP ACC.1(5:IS) and FDP ACF.1.1(5:IS)

Dependencies: FDP\_ACC.1 Subset access control

FMT MSA.3 Static attribute initialisation

FDP\_ACF.1.1(5:IS) The TSF shall enforce the [Input Sources SFP] to objects based on the

following [assignment: list of subjects and objects controlled under the indicated SFP, and for each, the SFP-relevant security attributes, or

named groups of SFP-relevant attributes].

FDP\_ACF.1.2(5:IS) The TSF shall enforce the following rules to determine if an operation among controlled subjects and controlled objects is allowed: [

- the vehicle unit shall ensure that data related to vehicle motion, the real-time clock, recording equipment calibration parameters, tachograph cards and human user's inputs may only be processed from the right input sources].
- FDP\_ACF.1.3(5:IS) The TSF shall explicitly authorize access of subjects to objects based on the following additional rules: [none].
- FDP\_ACF.1.4(5:IS) The TSF shall explicitly deny access of subjects to objects based on the following additional rules: [
  - <u>inputs from external sources shall not be accepted as executable code</u>].

### 6.1.1.3.11 FDP\_ETC.2 Export of user data with security attributes

Hierarchical to:

Dependencies: FDP\_ACC.1 Subset access control, or

FDP\_IFC.1 Subset information flow control

FDP\_ETC.2.1 The TSF shall enforce the [User Data Export SFP] when exporting user

data controlled under the SFP(s), outside the TOE.

FDP\_ETC.2.2 The TSF shall export the user data with the user data's associated

security attributes.

FDP\_ETC.2.3 The TSF shall ensure that the security attributes, when exported outside

the TOE, are unambiguously associated with the exported user data.

FDP\_ETC.2.4 The TSF shall enforce the following rules when user data is exported

from the TOE: [

- tachograph cards data update shall be such that, when needed and taking into account card actual storage capacity, most recent data replace oldest data;
- the vehicle unit shall export data to tachograph cards with
   associated security attributes such that the card will be able to verify
   its integrity and authenticity;
- the vehicle unit shall download data to external storage media with associated security attributes such that downloaded data integrity and authenticity can be verified].

### 6.1.1.3.12 FDP\_ITC.1 Import of user data without security attributes

Hierarchical to:

Dependencies: [FDP ACC.1 Subset access control, or

FDP\_IFC.1 Subset information flow control] FMT\_MSA.3 Static attribute initialisation

FDP\_ITC.1.1 The TSF shall enforce the [Input Sources SFP] when importing user data,

controlled under the SFP, from outside of the TOE.

FDP\_ITC.1.2 The TSF shall ignore any security attributes associated with the user

data when imported from outside the TOE.

FDP\_ITC.1.3 The TSF shall enforce the following rules when importing user data

controlled under the SFP from outside the TOE: [

 the vehicle unit shall ensure that data related to recording equipment calibration parameters, human user's inputs and GNSS data may only be processed from the right input sources].

### 6.1.1.3.13 FDP\_ITC.2 Import of user data with security attributes

Hierarchical to: -

Dependencies: [FDP ACC.1 Subset access control, or

FDP IFC.1 Subset information flow control]

[FTP\_ITC.1 Import of user data without security attributes, or

FTP\_TRP.1 Trusted path]

FPT TDC.1 Inter-TSF basic TSF data consistency

FDP\_ITC.2.1 The TSF shall enforce the [Input Sources SFP] when importing user data,

controlled under the SFP, from outside of the TOE.

FDP\_ITC.2.2 The TSF shall use the security attributes associated with the imported

user data.

FDP\_ITC.2.3 The TSF shall ensure that the protocol used provides for the

unambiguous association between the security attributes and the user

data received.

FDP ITC.2.4 The TSF shall ensure that interpretation of the security attributes of the

imported user data is as intended by the source of the user data.

FDP\_ITC.2.5 The TSF shall enforce the following rules when importing user data

controlled under the SFP from outside of the TOE: [

- the vehicle unit shall ensure that data related to vehicle motion, tachograph cards and external GNSS facility (if applicable) may only

be processed from the right input sources;

- the vehicle unit shall verify the integrity and authenticity of motion

data and audit data imported from the motion sensor;

upon detection of a motion data integrity or authenticity error the
 TOE shall generate an audit record, and continue to use the

imported data;

- the vehicle unit shall verify the integrity and authenticity of data

imported from tachograph cards;

- upon detection of a card data integrity or authenticity error the TOE shall generate an audit record, and not use the data;
- the vehicle unit shall verify the integrity and authenticity of data imported from the external GNSS facility (if applicable);
- upon detection of an external GNSS facility data integrity or authenticity error the TOE shall generate an audit record, and not use the data;
- inputs from external sources shall not be accepted as executable code;
- if software updates are permitted they shall be verified by cryptographic security attribute before being implemented].

Application note 11: If software can be updated only in the manufacturing phase then the requirement for verified software updates is not applicable.

### 6.1.1.3.14 FDP\_ITT.1 Basic internal transfer protection

Hierarchical to: -

Dependencies: FDP ACC.1 Subset access control or

FDP\_IFC.1 Subset information flow control

FDP\_ITT.1.1 The TSF shall enforce the [Data SFP] to prevent [modification] of user

data when it is transmitted between physically-separated parts of the

TOE.

### 6.1.1.3.15 FDP\_RIP.1 Subset residual information protection

Hierarchical to: Dependencies: -

FDP\_RIP.1.1

The TSF shall ensure that any previous information content of a **temporarily stored** resource is made unavailable upon the [selection: *allocation of the resource to, deallocation of the resource from*] the following objects: [

- Temporarily stored cryptographic keys that are listed in Table 18, Table 19, Table 21 and Table 22;
- PIN: the verification value of the workshop card PIN temporarily stored in the TOE during its calibration (at most by the end of the calibration phase);

[assignment: list of further objects]].

Application note 12:

The component FDP\_RIP.1 concerns in this PP only the temporarily stored (e.g. in RAM) instantiations of objects in question. In contrast, the component FCS\_CKM.4 relates to any instantiation of cryptographic keys, independent of whether it is of *temporary* or *permanent* nature. Making the permanently stored instantiations of the keys in Annex A – Key & Certificate Tables that are marked as having to be made unavailable at decommissioning the TOE is a matter of the related organisational policy.

Application note 13: The functional family FDP\_RIP possesses a general character, so that

it is applicable not only to user data (as assumed by the class FDP), but also to TSF-data. Applied to cryptographic keys, FDP\_RIP.1 requires a quality metric ('any previous information content of a resource is made unavailable') for key destruction in addition to FCS\_CKM.4 that merely requires a fact of key destruction according to a method/standard.

### 6.1.1.3.16 FDP\_SDI.2 Stored data integrity monitoring and action (1)

Hierarchical to: Dependencies: -

FDP\_SDI.2.1(1) The TSF shall monitor user data stored in **the TOE's data memory** 

containers controlled by the TSF for [integrity errors] on all objects, based on the following attributes [assignment: user data attributes].

FDP\_SDI.2.2(1) Upon detection of a data integrity error, the TSF shall [generate an audit

record].

## 6.1.1.3.17 FDP\_SDI.2 Stored data integrity monitoring and action (2)

Hierarchical to: Dependencies: -

FDP\_SDI.2.1(2) The TSF shall monitor user data stored in containers controlled by the

TSF-for [inconsistency between motion data and GNSS data,

[assignment: other **motion data** integrity errors]] on all objects, based on the following attributes [selection: vehicle speed, distance travelled].

FDP\_SDI.2.2(2) Upon detection of a data integrity error, the TSF shall [generate an audit

record].

### 6.1.1.4 Class FIA Identification and authentication

### 6.1.1.4.1 FIA AFL.1 Authentication failure handling (1:TCL)

Hierarchical to: -

Dependencies: FIA UAU.1 Timing of authentication

FIA\_AFL.1.1(1:TCL) The TSF shall detect when [5] unsuccessful authentication attempts occur related to [local tachograph card authentication].

FIA\_AFL.1.2(1:TCL) When the defined number of unsuccessful authentication attempts has been [surpassed], the TSF shall [

- a) Generate an audit record of the event,
- b) Warn the human user,
- c) Assume the human user to be an Unknown User and the card to be non-valid].

Application note 14:

A vehicle unit has to perform a mutual authentication procedure with a company card independent of whether this card is connected locally or remotely. Therefore, the functional security requirements concerning identification and authentication of the company card

are independent of the physical card location. The only difference is in the required reaction to an unsuccessful authentication attempt.

### 6.1.1.4.2 FIA\_AFL.1 Authentication failure handling (2:TCR)

Hierarchical to: -

Dependencies: FIA UAU.1 Timing of authentication

FIA\_AFL.1.1(2:TCR)The TSF shall detect when [5] unsuccessful authentication attempts occur related to [remote tachograph company card authentication].

FIA\_AFL.1.2(2:TCR)When the defined number of unsuccessful authentication attempts has been [surpassed], the TSF shall [warn the remotely connected company].

Application note 15: FIA\_AFL.1(2:TCR) is only applicable if the TOE provides a remote download facility (see [5] Annex 1C paragraph 193).

### 6.1.1.4.3 FIA\_AFL.1 Authentication failure handling (3:MS)

Hierarchical to:

Dependencies: FIA\_UAU.1 Timing of authentication

FIA\_AFL.1.1(3:MS) The TSF shall detect when [assignment: *integer number*] unsuccessful authentication attempts occur related to [motion sensor authentication].

FIA\_AFL.1.2(3:MS) When the defined number of unsuccessful authentication attempts has been [surpassed], the TSF shall [

- a) Generate an audit record of the event,
- b) Warn the user,
- c) <u>Continue to accept and use non-secured motion data sent by the motion sensor</u>].

Application note 16: The positive integer number expected in FIA\_AFL.1.1(3:MS) and FIA\_AFL.1.1(4:EGF) shall be  $\leq$  20 during a calibration. Outside of a calibration any authentication failure shall generate the actions in FIA\_AFL.1.2(3:MS) and FIA\_AFL.1.2(4:EGF), respectively.

### 6.1.1.4.4 FIA\_AFL.1 Authentication failure handling (4:EGF)

Hierarchical to:

Dependencies: FIA\_UAU.1 Timing of authentication

FIA\_AFL.1.1(4:EGF)The TSF shall detect when [assignment: *integer number*] unsuccessful authentication attempts occur related to [external GNSS facility authentication].

FIA\_AFL.1.2(4:EGF)When the defined number of unsuccessful authentication attempts has been [surpassed], the TSF shall [generate an audit record of the event].

## 6.1.1.4.5 FIA\_ATD.1 User attribute definition (1:TC)

Hierarchical to: Dependencies: -

FIA\_ATD.1.1(1:TC) The TSF shall maintain the following list of security attributes belonging to individual users tachograph cards:

### a) User group:

- i) Driver (driver card)
- ii) Controller (control card),
- iii) Workshop (workshop card),
- iv) Company (company card),
- v) Unknown (no card inserted);

### b) User ID:

- i) The card issuing member state code and the card number,
- ii) Unknown if the user group is Unknown].

Application note 17: For further details see [5] Annex 1C, section 3.12.13 and Appendix 1 2.73 and 2.74.

### 6.1.1.4.6 FIA\_UAU.3 Unforgeable authentication

Hierarchical to: 
Dependencies: -

FIA\_UAU.3.1 The TSF shall [detect and prevent] use of authentication data that has

been forged by any user of the TSF.

FIA\_UAU.3.2 The TSF shall [detect and prevent] use of authentication data that has

been copied from any other user of the TSF.

Application note 18: This requirement relates to the motion sensor, tachograph cards,

and, if applicable, the external GNSS facility.

### 6.1.1.4.7 FIA UAU.5 Multiple authentication mechanisms

Hierarchical to: Dependencies: -

FIA\_UAU.5.1 The TSF shall provide [authentication using the methods described in

[5], Annex 1C, Appendix 11, Chapter 10 (certificate chain authentication

and PIN)] to support user authentication.

FIA\_UAU.5.2 The TSF shall authenticate any user's claimed identity according to the

[rule: if the card is a workshop card then authentication using both certificate chain authentication and a PIN of at least 4 digits is required].

Application note 19: FIA\_UAU.5 applies only to authentication using a workshop card,

where a PIN is required.

### 6.1.1.4.8 FIA\_UAU.6 Re-authenticating

Hierarchical to: Dependencies: -

FIA UAU.6.1 The TSF shall re-authenticate the user tachograph card under the

conditions [at power supply recovery, when the secure messaging

session is aborted as described in [5] Annex 1C, Appendix 11

[assignment: list of other conditions under which re-authentication is

required]].

### 6.1.1.4.9 FIA\_UID.2 User identification before any action

Hierarchical to: FIA\_UID.1 Timing of identification

Dependencies:

FIA\_UID.2.1 The TSF shall require each user to be successfully identified before

allowing any other TSF-mediated actions on behalf of that user.

### 6.1.1.5 Class FMT Security management

### 6.1.1.5.1 FMT MSA.1 Management of security attributes

Hierarchical to:

Dependencies: [FDP ACC.1 Subset access control or

FDP\_IFC.1 Subset information flow control]

FMT SMR.1 Security roles

FMT\_SMF.1 Specification of management functions

The TSF shall enforce the [FUNCTION SFP] to restrict the ability to FMT MSA.1.1

[change default] the security attributes [User Group, User ID] to

[nobody].

### 6.1.1.5.2 FMT\_MSA.3 Static attribute initialization (1:FIL)

Hierarchical to:

Dependencies: FMT\_MSA.1 Management of security attributes

FMT\_SMR.1 Security roles

FMT MSA.3.1(1:FIL) The TSF shall enforce the [FILE STRUCTURE FUNCTION SFP] to

provide [restrictive] default values for security attributes that are used

to enforce the SFP.

FMT\_MSA.3.2(1:FIL) The TSF shall allow [nobody] to specify alternative initial values to

override the default values when an object or information is created.

### 6.1.1.5.3 FMT\_MSA.3 Static attribute initialization (2:FUN)

Hierarchical to:

Dependencies: FMT\_MSA.1 Management of security attributes

FMT\_SMR.1 Security roles

FMT\_MSA.3.1(2:FUN) The TSF shall enforce the [FUNCTION SFP] to provide [restrictive]

default values for security attributes that are used to enforce the SFP.

FMT\_MSA.3.2(2:FUN) The TSF shall allow [nobody] to specify alternative initial values to

override the default values when an object or information is created.

### 6.1.1.5.4 FMT MSA.3 Static attribute initialization (3:DAT)

Hierarchical to:

Dependencies: FMT\_MSA.1 Management of security attributes

FMT SMR.1 Security roles

FMT MSA.3.1(3:DAT) The TSF shall enforce the [DATA SFP] to provide [restrictive] default

values for security attributes that are used to enforce the SFP.

FMT MSA.3.2(3:DAT) The TSF shall allow [nobody] to specify alternative initial values to override the default values when an object or information is created.

### 6.1.1.5.5 FMT MSA.3 Static attribute initialization (4:UDE)

Hierarchical to:

FMT MSA.1 Management of security attributes Dependencies:

FMT SMR.1 Security roles

FMT MSA.3.1(4:UDE) The TSF shall enforce the [USER DATA EXPORT SFP] to provide

[restrictive] default values for security attributes that are used to

enforce the SFP.

FMT\_MSA.3.2(4:UDE) The TSF shall allow [nobody] to specify alternative initial values to override the default values when an object or information is created.

### 6.1.1.5.6 FMT MSA.3 Static attribute initialization (5:IS)

Hierarchical to:

FMT MSA.1 Management of security attributes Dependencies:

FMT\_SMR.1 Security roles

FMT MSA.3.1(5:IS) The TSF shall enforce the [INPUT SOURCES SFP] to provide

[restrictive] default values for security attributes that are used to

enforce the SFP.

FMT MSA.3.2(5:IS) The TSF shall allow [nobody] to specify alternative initial values to override the default values when an object or information is created.

# 6.1.1.5.7 FMT MOF.1 Management of security functions behaviour (1)

Hierarchical to:

Dependencies: FMT SMR.1 Security roles

FMT SMF.1 Specification of management functions

FMT MOF.1.1(1) The TSF shall restrict the ability to [enable] the functions [all commands,

actions or test points, specific to the testing needs of the manufacturing

phase of the VU] to [nobody].

### 6.1.1.5.8 FMT\_MOF.1 Management of security functions behaviour (2)

Hierarchical to:

Dependencies: FMT SMR.1 Security roles

FMT\_SMF.1 Specification of management functions

FMT\_MOF.1.1(2) The TSF shall restrict the ability to [enable] the functions [calibration] to [workshop].

Application note 20: The calibration mode functions include the deactivation of the TOE's

ability to use first generation tachograph cards.

### 6.1.1.5.9 FMT\_MOF.1 Management of security functions behaviour (3)

Hierarchical to:

Dependencies: FMT SMR.1 Security roles

FMT\_SMF.1 Specification of management functions

FMT MOF.1.1(3) The TSF shall restrict the ability to [enable] the functions [manage

company locks] to [company].

### 6.1.1.5.10 FMT MOF.1 Management of security functions behaviour (4)

Hierarchical to: -

Dependencies: FMT\_SMR.1 Security roles

FMT\_SMF.1 Specification of management functions

FMT\_MOF.1.1(4) The TSF shall restrict the ability to [enable] the functions [performing

control activities] to [controller].

### 6.1.1.5.11 FMT\_MOF.1 Management of security functions behaviour (5)

Hierarchical to:

Dependencies: FMT SMR.1 Security roles

FMT SMF.1 Specification of management functions

FMT MOF.1.1(5) The TSF shall restrict the ability to [enable] the functions [downloading

when VU is in operational mode] to [remotely authenticated company (if applicable), or driver (downloading driver card with no other card

inserted)].

### 6.1.1.5.12 FMT\_MTD.1 Management of TSF data

Hierarchical to: -

Dependencies: FMT\_SMR.1 Security roles

FMT\_SMF.1 Specification of management functions

FMT\_MTD.1.1 The TSF shall restrict the ability to [manually change] the [clock time] to

[workshop (calibration mode)].

### 6.1.1.5.13 FMT\_SMF.1 Specification of management functions

Hierarchical to: 
Dependencies: -

FMT SMF.1.1 The TSF shall be capable of performing the following management

functions: [

a) Calibration (workshop card inserted);

b) Time adjustment (workshop card inserted);

- c) Company locks management (company card inserted);
- d) Performance of control activities (control card inserted);
- e) <u>VU data downloading to external media (control, workshop or company card inserted)</u>].

### 6.1.1.5.14 FMT SMR.1 Security management roles

Hierarchical to: -

Dependencies: FIA\_UID.1 Timing of user identification

FMT\_SMR.1.1 The TSF shall maintain the roles [

a) Driver (driver card);

b) Controller (control card);

c) Workshop (workshop card);

d) Company (company card);

e) Unknown (no card inserted);

f) Motion sensor;

g) External GNSS facility (if applicable);

h) Intelligent dedicated equipment (if applicable)].

FMT\_SMR.1.2 The TSF shall be able to associate users with roles.

### 6.1.1.6 Class FPT Protection of the TSF

### 6.1.1.6.1 FPT FLS.1 Failure with preservation of secure state

Hierarchical to: Dependencies: -

FPT FLS.1.1 The TSF shall preserve a secure state<sup>27</sup> when the following types of

failures occur [

a) Detection of an internal fault;

b) Deviation from the specified values of the power supply;

c) Transaction stopped before completion;

d) Any other reset condition].

### 6.1.1.6.2 FPT\_PHP.2 Notification of physical attack

Hierarchical to: FPT\_PHP.1 Passive detection of physical attack

Dependencies: FMT\_MOF.1 Management of security functions behaviour

FPT PHP.2.1 The TSF shall provide unambiguous detection of physical tampering that

might compromise the TSF.

FPT PHP.2.2 The TSF shall provide the capability to determine whether physical

tampering with the TSF's devices or TSF's elements has occurred.

<sup>&</sup>lt;sup>27</sup> A secure state is defined in CC as a state in which the TSF data are consistent and the TSF continues correct enforcement of the SFRs.

FPT PHP.2.3

For [power supply], the TSF shall monitor the devices and elements and notify [the user] when physical tampering with the TSF's devices or TSF's elements has occurred.

Application note 21: In FPT\_PHP.2.3 physical tampering means deviation from the specified values of electrical inputs to the power supply, including cut-off. Data stored into the TOE data memory shall not be affected by an external power supply cut-off of less than twelve months in type approval conditions.

Application note 22: If the TOE is designed so that it can be opened, the TOE shall detect any case opening, except in calibration mode, even without external power supply for a minimum of six months. In such a case, the TOE shall generate an audit record (it is acceptable that the audit record is generated and stored after power supply reconnection). If the TOE is designed so that it cannot be opened, it shall be designed such that physical tampering attempts can be easily detected (e.g. through visual inspection). After its activation, the TOE shall detect specified hardware sabotage (details to be provided by the ST author).

### 6.1.1.6.3 FPT PHP.3 Resistance to physical attack

Hierarchical to:

Dependencies:

FPT PHP.3.1

The TSF shall resist [physical tampering attacks] to the [TSF software and TSF data after TOE activation] by responding automatically such that the SFRs are always enforced.

### 6.1.1.6.4 FPT STM.1 Reliable time stamps

Hierarchical to:

Dependencies:

FPT STM.1.1 The TSF shall be able to provide reliable time stamps.

Application note 23: Time stamps are derived from the internal clock of the vehicle unit.

Requirements on time measurement and time adjustment are defined in [5] Annex 1C, Chapter 2, Sections 3.3 and 3.23.

### 6.1.1.6.5 FPT\_TST.1 TSF testing

Hierarchical to: Dependencies:

FPT\_TST.1.1 The TSF shall run a suite of self tests [during initial start-up, periodically

> during normal operation and at the request of an operator/external equipment] to demonstrate the correct operation of [data memory, card interface devices, remote early detection communication facility, link to external GNSS facility (if applicable), link to motion sensor, link to

IDE for data downloading].

FPT\_TST.1.2 The TSF shall provide authorized users with the capability to verify the

integrity of [data memory].

The TSF shall provide authorized users with the capability to verify the FPT TST.1.3

integrity of [TSF software].

Application note 24: If the facility to provide a link to an external GNSS is not provided by

the TOE, then this may be omitted from FPT\_TST.1.1 and

FPT\_TST.1.3 in the ST.

Application note 25: Self-test of the link to IDE for data downloading required by

FPT\_TST.1 need only be carried out during downloading.

### 6.1.1.7 Class FTP Trusted path/channels

### 6.1.1.7.1 FTP ITC.1 Inter-TSF trusted channel (1:MS)

Hierarchical to: Dependencies:

FTP ITC.1.1(1:MS) The TSF shall provide a communications channel between itself and

another trusted IT product the motion sensor that is logically distinct from other communication channels and provides assured identification of its end points and protection of the channel data from modification

or disclosure.

FTP\_ITC.1.2(1:MS) The TSF shall permit [the TSF] to initiate communication via the trusted channel.

FTP ITC.1.3(1:MS) The TSF shall initiate communication via the trusted channel for [all data exchange  $\frac{28}{1}$ ].

Application note 26: Details of the communication channel can be found in [5] Appendix 11, Chapter 12.

#### Security functional requirements for external communications (2<sup>nd</sup> Generation) 6.1.2

The security functional requirements in this section are required to support 72 communications specifically with 2<sup>nd</sup> generation tachograph cards, 2<sup>nd</sup> generation motion sensors, external GNSS facilities (if applicable) and remote early detection communication readers.

### 6.1.2.1 Class FCS Cryptographic support

# 6.1.2.1.1 FCS\_CKM.1 Cryptographic key generation (1)

Hierarchical to:

Dependencies: [FCS\_CKM.2 Cryptographic key distribution or

> FCS COP.1 Cryptographic operation] FCS CKM.4 Cryptographic key destruction

FCS\_CKM.1.1(1) The TSF shall generate keys in accordance with a specified key

> generation algorithm [assignment: cryptographic key generation algorithm] and specified cryptographic key sizes [for the keys indicated

in tables 21 and 22 as being generated by the TOE the key sizes required by [5] Annex 1C, Appendix 11, Part B for those keys] that meet the following: [Reference [8] predefined RNG class [selection: PTG.2, PTG.3, DRG.2, DRG.3, DRG.4, NTG.1]].

Application note 27: The ST author selects one of the permitted predefined RNG classes from [8], and completes the operations in FCS\_CKM.1(1) and FCS RNG.1 as required. The permitted RNG classes are included in Annex B.

### 6.1.2.1.2 FCS\_CKM.2 Cryptographic key distribution (1)

Hierarchical to:

Dependencies: [FDP\_ITC.1 Import of user data without security attributes or

FDP\_ITC.2 Import of user data with security attributes or

FCS CKM.1 Cryptographic key generation]

FCS\_CKM.2.1(1) The TSF shall distribute cryptographic keys in accordance with a

specified key distribution method [secure messaging AES session key agreement as specified in [5] Annex 1C, Appendix 11, Part B] that meets

the following [[5] Annex 1C, Appendix 11, Part B].

Application note 28: FCS\_CKM.1(1) and FCS\_CKM.2(1) relate to AES session key

agreement with the motion sensor, tachograph cards, and external

GNSS facility (if applicable).

### 6.1.2.1.3 FCS\_CKM.4 Cryptographic key destruction (1)

Hierarchical to:

Dependencies: [FDP ITC.1 Import of user data without security attributes or

FDP ITC.2 Import of user data with security attributes or

FCS\_CKM.1 Cryptographic key generation]

The TSF shall destroy cryptographic keys in accordance with a specified FCS CKM.4.1(1)

cryptographic key destruction method [assignment: cryptographic key

destruction method] that meets the following [

Requirements in Table 21 and Table 22;

Temporary private and secret cryptographic keys shall be destroyed in a manner that removes all traces of the keying material so that it

cannot be recovered by either physical or electronic means<sup>29</sup>;

[assignment: list of further standards]].

### 6.1.2.1.4 FCS\_COP.1 Cryptographic operation (1: AES)

Hierarchical to:

[FDP ITC.1 Import of data without security attributes, or Dependencies:

FDP ITC.2 Import of user data with security attributes, or

FCS CKM.1 Cryptographic key generation] FCS\_CKM.4 Cryptographic key destruction

<sup>&</sup>lt;sup>29</sup> Simple deletion of the keying material might not completely obliterate the information. For example, erasing the information might require overwriting that information multiple times with other non-related information.

FCS\_COP.1.1(1:AES) The TSF shall perform [the following:

- a) pairing of a vehicle unit and a motion sensor;
- b) mutual authentication between a vehicle unit and a motion sensor;
- c) <u>ensuring confidentiality</u>, <u>authenticity and integrity of data exchanged</u> <u>between a vehicle unit and a motion sensor;</u>
- d) <u>ensuring authenticity and integrity of data exchanged between a vehicle unit and a tachograph card;</u>
- e) where applicable, ensuring confidentiality of data exchanged between a vehicle unit and a tachograph card;
- f) ensuring authenticity and integrity of data exchanged between a vehicle unit and an external GNSS facility]

in accordance with a specified cryptographic algorithm [AES] and cryptographic key sizes [128, 192, 256 bits] that meet the following: [FIPS PUB 197: Advanced Encryption Standard and [5] Appendix 11, Part B].

### 6.1.2.1.5 FCS\_COP.1 Cryptographic operation (2: SHA-2)

Hierarchical to: -

Dependencies: [FDP ITC.1 Import of data without security attributes, or

FDP\_ITC.2 Import of user data with security attributes, or

FCS\_CKM.1 Cryptographic key generation] FCS\_CKM.4 Cryptographic key destruction

FCS COP.1.1(2:SHA-2) The TSF shall perform [cryptographic hashing] in accordance with a

specified cryptographic algorithm [SHA-256, SHA-384, SHA-512] and cryptographic key sizes [not applicable] that meet the following:

[Federal Information Processing Standards Publication (FIPS) PUB 180-4:

Secure Hash Standard (SHS)].

### 6.1.2.1.6 FCS\_COP.1 Cryptographic operation (3: ECC)

Hierarchical to: -

Dependencies: [FDP ITC.1 Import of data without security attributes, or

FDP ITC.2 Import of user data with security attributes, or

FCS\_CKM.1 Cryptographic key generation] FCS\_CKM.4 Cryptographic key destruction

FCS\_COP.1.1(3:ECC) The TSF shall perform [the following cryptographic operations:

- a) digital signature generation;
- b) digital signature verification;
- c) cryptographic key agreement;
- d) mutual authentication between a vehicle unit and a tachograph card;
- e) coupling of a vehicle unit and an external GNSS facility<sup>30</sup>;

<sup>&</sup>lt;sup>30</sup> Items e) and f) are only applicable where the TOE supports connection to an external GNSS facility.

- f) mutual authentication between a vehicle unit and an external GNSS facility;
- g) ensuring authenticity, integrity and non-repudation of data downloaded from a vehicle unit]

in accordance with a specified cryptographic algorithm [[5] Appendix 11, Part B, ECDSA, ECKA-EG] and cryptographic key sizes [in accordance with [5] Appendix 11, Part B] that meet the following: [[5] Appendix 11, Part B; FIPS PUB 186-4: Digital Signature Standard; BSI Technical Guideline TR-03111 - Elliptic Curve Cryptography - version 2, and the standardised domain parameters in Table 11

| Name            | Size (bits) | Object identifier |
|-----------------|-------------|-------------------|
| NIST P-256      | 256         | secp256r1         |
| BrainpoolP256r1 | 256         | brainpoolP256r1   |
| NIST P-384      | 384         | secp384r1         |
| BrainpoolP384r1 | 384         | brainpoolP384r1   |
| BrainpoolP512r1 | 512         | brainpoolP512r1   |
| NIST P-521      | 521         | secp521r1         |

**Table 11 - Standardised domain parameters** 

].

Application note 29: Where a symmetric algorithm, an asymmetric algorithm and/or a hashing algorithm are used together to form a security protocol, their respective key lengths and hash sizes shall be of (roughly) equal strength. Table 12 shows the allowed cipher suites. ECC keys sizes of 512 bits and 521 bits are considered to be equal in strength for all purposes within this PP.

| Cipher<br>suite<br>Id | ECC key<br>size (bits) | AES key length<br>(bits) | Hashing<br>algorithm | MAC length<br>(bytes) |
|-----------------------|------------------------|--------------------------|----------------------|-----------------------|
| CS#1                  | 256                    | 128                      | SHA-256              | 8                     |
| CS#2                  | 384                    | 192                      | SHA-384              | 12                    |
| CS#3                  | 512/521                | 256                      | SHA-512              | 16                    |

Table 12 - Cipher suites

### 6.1.2.1.7 FCS RNG.1 Random number generation

Hierarchical to: Dependencies:

FCS RNG.1.1 The TSF shall provide a [selection: physical, non-physical true,

deterministic, hybrid physical, hybrid deterministic] random number generator that implements: [assignment: list of security capabilities]. FCS\_RNG.1.2 The TSF shall provide random numbers that meet [assignment: *a defined quality metric*].

### 6.1.2.2 Class FIA Identification and authentication

### 6.1.2.2.1 FIA\_ATD.1 User attribute definition (2:MS)

Hierarchical to: Dependencies: -

FIA\_ATD.1.1(2:MS)The TSF shall maintain the following list of security attributes belonging to individual users generation 2 motion sensors: [

- a) Motion sensor identification data:
  - i) Serial number
  - ii) Approval number
- b) Motion sensor pairing data:
  - i) Pairing date].

Application note 30: For further details see [5] Annex 1C, section 3.1.12.2, and Appendix 1 2.140 and 2.144.

### 6.1.2.2.2 FIA\_ATD.1 User attribute definition (3:EGF)

Hierarchical to: Dependencies: -

FIA\_ATD.1.1(3:EGF) The TSF shall maintain the following list of security attributes belonging to individual users external GNSS facilities:[

- a) External GNSS facility identification data:
  - i) Serial number
  - ii) Approval number
- b) External GNSS facility coupling data:
  - i) Coupling date].

Application note 31: For further details see [5] Annex 1C, section 3.12.1.3, and Appendix 1 2.133 and 2.134.

### 6.1.2.2.3 FIA\_UAU.1 Timing of authentication (1:TC)

Hierarchical to: -

Dependencies: FIA\_UID.1 Timing of Identification

FIA\_UAU.1.1(1:TC) The TSF shall allow [<u>reading out of audit records</u>] on behalf of the user to be performed before the <u>user tachograph card</u> is authenticated.

FIA\_UAU.1.2(1:TC) The TSF shall require each user tachograph card to be successfully authenticated using the method described in [5] Annex 1C, Appendix 11, Chapter 10 before allowing any other TSF-mediated actions on behalf of that user.

### 6.1.2.2.4 FIA\_UAU.2 User authentication before any action (1:MS)

Hierarchical to: FIA\_UAU.1 Timing of authentication

Dependencies: FIA\_UID.1 Timing of Identification

FIA\_UAU.2.1(1:MS) The TSF shall require each user motion sensor to be successfully

authenticated using the method described in [5] Annex 1C, Appendix 11, Chapter 12 before allowing any other TSF-mediated actions on

behalf of that user.

### 6.1.2.2.5 FIA\_UAU.2 User authentication before any action (2:EGF)

Hierarchical to: FIA\_UAU.1 Timing of authentication

Dependencies: FIA\_UID.1 Timing of Identification

FIA\_UAU.2.1(2:EGF) The TSF shall require each user external GNSS facility to be

successfully authenticated using the method described in [5] Annex 1C, Appendix 11, Chapter 11 before allowing any other TSF-mediated

actions on behalf of that user.

### 6.1.2.3 Class FPT Protection of the TSF

### 6.1.2.3.1 FPT TDC.1 Inter-TSF basic TSF data consistency (1)

Hierarchical to: -

Dependencies: -

FPT\_TDC.1.1(1) The TSF shall provide the capability to consistently interpret [secure

messaging attributes as defined by [5] Annex 1C, Appendix 11] when

shared between the TSF and another trusted IT product.

FPT TDC.1.2(1) The TSF shall use [the interpretation rules (communication protocols) as

defined by [5] Annex 1C, Appendix 11] when interpreting the TSF data

from another trusted IT product.

Application note 32: "Trusted IT product" in this requirement refers to generation 2

tachograph cards, motion sensor, external GNSS facility (if

applicable).

### 6.1.2.4 Class FTP Trusted path/channels

### 6.1.2.4.1 FTP\_ITC.1 Inter-TSF trusted channel (2:TC)

Hierarchical to: Dependencies: -

FTP\_ITC.1.1(2:TC) The TSF shall provide a communications channel between itself and

another trusted IT product each tachograph card that is logically distinct from other communication channels and provides assured identification of its end points and protection of the channel data from

modification or disclosure.

FTP\_ITC.1.2(2:TC) The TSF shall permit [the TSF] to initiate communication via the trusted

channel.

FTP\_ITC.1.3(2:TC) The TSF shall initiate communication via the trusted channel for [all

<u>commands</u> and <u>responses</u> exchanged with a tachograph card after successful chip authentication and until the end of the session].

Application note 33: Details of the communication channel can be found in [5] Appendix 11, Chapter 10.

### 6.1.2.4.2 FTP\_ITC.1 Inter-TSF trusted channel (3:EGF)

Hierarchical to: Dependencies: -

FTP\_ITC.1.1(3:EGF)The TSF shall provide a communications channel between itself and

another trusted IT product the external GNSS facility that is logically distinct from other communication channels and provides assured identification of its end points and protection of the channel data from modification or disclosure.

modification or disclosure.

FTP\_ITC.1.2(3:EGF)The TSF shall permit [the TSF] to initiate communication via the trusted channel.

FTP\_ITC.1.3(3:EGF)The TSF shall initiate communication via the trusted channel for [all data exchange].

Application note 34: Details of the communication channel can be found in [5] Appendix 11, Chapter 11.

# 6.1.3 Security functional requirements for external communications (1st generation)

The following requirements shall be met only when the TOE is communicating with 1<sup>st</sup> generation driver, company and control tachograph cards.

### 6.1.3.1 Class FCS Cryptographic support

### 6.1.3.1.1 FCS\_CKM.1 Cryptographic key generation (2)

Hierarchical to: -

Dependencies: [FCS CKM.2 Cryptographic key distribution or

FCS\_COP.1 Cryptographic operation]
FCS\_CKM.4 Cryptographic key destruction

FCS CKM.1.1(2) The TSF shall generate keys in accordance with a specified key

generation algorithm [cryptographic key derivation algorithms (for the session key] and specified cryptographic key sizes [112 bits] that meet the following: [two-key TDES as specified in [5] Annex 1C,

Appendix 11 Part A, Chapter 3].

### 6.1.3.1.2 FCS\_CKM.2 Cryptographic key distribution (2)

Hierarchical to: -

Dependencies: [FDP\_ITC.1 Import of user data without security attributes or

FDP\_ITC.2 Import of user data with security attributes or

FCS\_CKM.1 Cryptographic key generation]

FCS CKM.2.1(2) The TSF shall distribute cryptographic keys in accordance with a

specified key distribution method [for triple DES session key as specified in [5] Annex 1C, Appendix 11 Part A] that meets the following [[5] Annex

1C, Appendix 11 Part A, Chapter 3].

### 6.1.3.1.3 FCS\_CKM.4 Cryptographic key destruction (2)

Hierarchical to: -

Dependencies: [FDP ITC.1 Import of user data without security attributes or

FDP\_ITC.2 Import of user data with security attributes or

FCS\_CKM.1 Cryptographic key generation]

FCS\_CKM.4.1(2) The TSF shall destroy cryptographic keys in accordance with a specified

cryptographic key destruction method [assignment: cryptographic key

destruction method] that meets the following [

- Requirements in Table 18 and Table 19;

 Temporary private and secret cryptographic keys shall be destroyed in a manner that removes all traces of the keying material so that it cannot be recovered by either physical or electronic means<sup>31</sup>;

[assignment: list of further standards]].

### 6.1.3.1.4 FCS COP.1 Cryptographic operation (4:TDES)

Hierarchical to: -

Dependencies: [FDP ITC.1 Import of data without security attributes, or

FDP\_ITC.2 Import of user data with security attributes, or

FCS\_CKM.1 Cryptographic key generation] FCS\_CKM.4 Cryptographic key destruction

FCS COP.1.1(4:TDES) The TSF shall perform [the cryptographic operations (encryption,

<u>decryption, Retail-MAC)</u>] in accordance with a specified cryptographic algorithm [<u>Triple DES in CBC mode</u>] and cryptographic key sizes [<u>112 bits</u>] that meet the following: [<u>[5] Annex 1C, Appendix 11 Part A,</u>

Chapter 3].

### 6.1.3.1.5 FCS\_COP.1 Cryptographic operation (5:RSA)

Hierarchical to: -

Dependencies: [FDP ITC.1 Import of data without security attributes, or

FDP\_ITC.2 Import of user data with security attributes, or

FCS\_CKM.1 Cryptographic key generation] FCS\_CKM.4 Cryptographic key destruction

FCS\_COP.1.1(5:RSA) The TSF shall perform [the cryptographic operations (decryption,

<u>verification</u>)] in accordance with a specified cryptographic algorithm [RSA] and cryptographic key sizes [1024 bits] that meet the following:

[[5] Annex 1C, Appendix 11 Part A, Chapter 3].

### 6.1.3.1.6 FCS\_COP.1 Cryptographic operation (6: SHA-1)

Hierarchical to: -

Dependencies: [FDP\_ITC.1 Import of data without security attributes, or

FDP ITC.2 Import of user data with security attributes, or

<sup>&</sup>lt;sup>31</sup> Simple deletion of the keying material might not completely obliterate the information. For example, erasing the information might require overwriting that information multiple times with other non-related information.

FCS\_CKM.1 Cryptographic key generation] FCS\_CKM.4 Cryptographic key destruction

FCS\_COP.1.1(6:SHA-1) The TSF shall perform [cryptographic hashing] in accordance with a specified cryptographic algorithm [SHA-1] and cryptographic key sizes [not applicable] that meet the following: [Federal Information Processing Standards Publication (FIPS) PUB 180-4: Secure Hash Standard (SHS)].

### 6.1.3.2 Class FIA Identification and authentication

### 6.1.3.2.1 FIA\_UAU.1 Timing of authentication (2:TC)

Hierarchical to: -

Dependencies: FIA\_UID.1 Timing of Identification

FIA\_UAU.1.1(2:TC) The TSF shall allow [<u>reading out of audit records</u>] on behalf of the user to be performed before the <u>user</u> **tachograph card** is authenticated.

FIA\_UAU.1.2(2:TC) The TSF shall require each user tachograph card to be successfully authenticated using the method described in [5] Annex 1C, Appendix 11, Part A, Chapter 5 before allowing any other TSF-mediated actions on behalf of that user.

### 6.1.3.3 Class FPT Protection of the TSF

### 6.1.3.3.1 FPT\_TDC.1 Inter-TSF basic TSF data consistency (2)

Hierarchical to:

Dependencies: -

FPT\_TDC.1.1(2) The TSF shall provide the capability to consistently interpret [secure

messaging attributes as defined by [5] Annex 1C, Appendix 11 Part A, Chapter 5] when shared between the TSF and another trusted IT

product.

FPT TDC.1.2(2) The TSF shall use [the interpretation rules (communication protocols) as

<u>defined by [5] Annex 1C, Appendix 11 Part A, Chapter 5</u>] when interpreting the TSF data from another trusted IT product.

Application note 35: "Trusted IT product" in this requirement refers to generation 1 tachograph cards and motion sensor.

### 6.1.3.4 Class FTP Trusted path/channels

### 6.1.3.4.1 FTP\_ITC.1 Inter-TSF trusted channel (4:TC)

Hierarchical to: Dependencies: -

FTP\_ITC.1.1(4:TC) The TSF shall provide a communications channel between itself and

another trusted IT product each tachograph card that is logically distinct from other communication channels and provides assured

- identification of its end points and protection of the channel data from modification or disclosure.
- FTP\_ITC.1.2(4:TC) The TSF shall permit [the TSF] to initiate communication via the trusted channel.
- FTP\_ITC.1.3(4:TC) The TSF shall initiate communication via the trusted channel for [data import from and export to a tachograph card in accordance with [6] Appendix 2].
- Application note 36: Details of the communication channel can be found in [5] Appendix 11, Chapters 4 and 5.

# 6.2 Security assurance requirements for the TOE

- The assurance level for this protection profile is EAL4 augmented by the assurance components ATE\_DPT.2 and AVA\_VAN.5, as defined in [3].
- These security assurance requirements are derived from [5] Annex 1C, Appendix 10 (SEC\_006).

# **7** Rationale

# **7.1** Security objectives rationale

The following table provides an overview for security objectives coverage (TOE and its operational environment), also giving an evidence for *sufficiency* and *necessity* of the security objectives defined. It shows that all threats and OSPs are addressed by the security objectives. It also shows that all assumptions are addressed by the security objectives for the TOE environment.

|                         | T.Card_Data_Exchange | T. Remote_Detect_Data | T.Output_Data | T.Access | T.Calibration_Parameters | T.Clock | T.Design | T.Environment | T.Fake_Devices | T.Hardware | T.Identification | T.Motion_Sensor | T.Location_Data | T.Power_Supply | T.Security_Data | T.Software | T.Stored_Data | T.Tests | A.Activation | A.Approv_Workshops | A.Card_Availability | A.Card_Traceability | A.Cert_Infrastructure | A.Controls | A.Driver_Card_Unique | A.Faithful_Calibration | A.Inspections | A.Compliant_Drivers | A.Type_Approved_Dev | A.Bluetooth | P.Crypto |
|-------------------------|----------------------|-----------------------|---------------|----------|--------------------------|---------|----------|---------------|----------------|------------|------------------|-----------------|-----------------|----------------|-----------------|------------|---------------|---------|--------------|--------------------|---------------------|---------------------|-----------------------|------------|----------------------|------------------------|---------------|---------------------|---------------------|-------------|----------|
| O.Access                |                      |                       |               | х        | х                        | х       |          |               | х              |            |                  |                 |                 |                | Х               |            | х             |         |              |                    |                     |                     |                       |            |                      |                        |               |                     |                     |             | х        |
| O.Authentication        |                      |                       |               | х        | х                        | х       |          |               | х              |            | Х                | х               | х               |                |                 |            |               |         |              |                    |                     |                     |                       |            |                      |                        |               |                     |                     |             | х        |
| O.Accountability        |                      |                       |               |          |                          |         |          |               |                |            | Х                |                 |                 |                |                 |            |               |         |              |                    |                     |                     |                       |            |                      |                        |               |                     |                     |             |          |
| O.Audit                 | х                    | х                     | х             | х        |                          |         |          |               | х              | х          | х                | х               | х               | х              |                 | х          | х             |         |              |                    |                     |                     |                       |            |                      |                        |               |                     |                     |             |          |
| O.Integrity             |                      |                       |               |          | х                        |         |          |               |                |            |                  |                 |                 |                |                 |            | х             |         |              |                    |                     |                     |                       |            |                      |                        |               |                     |                     |             | х        |
| O.Output                |                      |                       | х             |          |                          |         |          |               |                | х          |                  |                 |                 |                |                 | Х          | х             |         |              |                    |                     |                     |                       |            |                      |                        |               |                     |                     |             |          |
| O.Processing            | х                    |                       |               |          | х                        | х       |          | Х             | Х              | Х          |                  |                 |                 |                | Х               | х          |               |         |              |                    |                     |                     |                       |            |                      |                        |               |                     |                     |             |          |
| O.Reliability           | х                    |                       |               |          |                          |         | Х        | Х             | Х              | Х          |                  | х               |                 | х              | Х               | Х          | х             | Х       |              |                    |                     |                     |                       |            |                      |                        |               |                     |                     |             |          |
| O.Secure_Exchange       | х                    | х                     |               |          |                          |         |          |               | х              |            |                  | х               | х               |                | х               |            |               |         |              |                    |                     |                     |                       |            |                      |                        |               |                     |                     |             | х        |
| O.Software_Update       |                      |                       |               |          |                          |         |          |               |                |            |                  |                 |                 |                |                 | х          |               |         |              |                    |                     |                     |                       |            |                      |                        |               |                     |                     |             |          |
| OE.Development          |                      |                       |               |          |                          |         | Х        |               |                |            |                  |                 |                 |                |                 | Х          |               |         |              |                    |                     |                     |                       |            |                      |                        |               |                     |                     |             |          |
| OE.Manufacturing        |                      |                       |               |          |                          |         | х        |               |                |            |                  |                 |                 |                |                 |            |               | х       |              |                    |                     |                     |                       |            |                      |                        |               |                     |                     |             |          |
| OE.Data_Generation      |                      |                       |               |          |                          |         |          |               |                |            |                  |                 |                 |                | Х               |            |               |         |              |                    |                     |                     | Х                     |            |                      |                        |               |                     |                     |             |          |
| OE.Data_Transport       |                      |                       |               |          |                          |         |          |               |                |            |                  |                 |                 |                | Х               |            |               |         |              |                    |                     |                     | Х                     |            |                      |                        |               |                     |                     |             | х        |
| OE.Delivery             |                      |                       |               |          |                          |         |          |               |                |            |                  |                 |                 |                | х               |            |               |         |              |                    |                     |                     | х                     |            |                      |                        |               |                     |                     |             |          |
| OE.Software_Upgrade     |                      |                       |               |          |                          |         |          |               |                |            |                  |                 |                 |                | х               |            | х             |         |              |                    |                     |                     |                       |            |                      |                        |               |                     |                     |             |          |
| OE.Data_Strong          |                      |                       |               |          |                          |         |          |               |                |            |                  |                 |                 |                | х               |            |               |         |              |                    |                     |                     | х                     |            |                      |                        |               |                     |                     |             | х        |
| OE.Test_Points          |                      |                       |               |          |                          |         |          |               |                |            |                  |                 |                 |                |                 |            |               | Х       |              |                    |                     |                     |                       |            |                      |                        |               |                     |                     |             |          |
| OE.Activation           |                      |                       |               | х        |                          |         |          |               |                |            |                  |                 |                 |                |                 |            |               |         | х            |                    |                     |                     |                       |            |                      |                        |               |                     |                     |             |          |
| OE.Approv_Workshops     |                      |                       |               |          | х                        | х       |          |               |                |            |                  |                 |                 |                |                 |            |               |         |              | Х                  |                     |                     |                       |            |                      | х                      |               |                     |                     |             |          |
| OE.Faithful_Calibration |                      |                       |               |          | х                        | х       |          |               |                |            |                  |                 |                 |                |                 |            |               |         |              |                    |                     |                     |                       |            |                      | х                      |               |                     |                     |             |          |
| OE.Card_Availability    |                      |                       |               |          |                          |         |          |               |                |            | Х                |                 |                 |                |                 |            |               |         |              |                    | Х                   |                     |                       |            |                      |                        |               |                     |                     |             |          |
| OE.Card_Traceability    |                      |                       |               |          |                          |         |          |               |                |            | Х                |                 |                 |                |                 |            |               |         |              |                    |                     | х                   |                       |            |                      |                        |               |                     |                     |             |          |

|                       | T.Card_Data_Exchange | T. Remote_Detect_Data | T.Output_Data | T.Access | T.Calibration_Parameters | T.Clock | T.Design | T.Environment | T.Fake_Devices | T.Hardware | T.Identification | T.Motion_Sensor | T.Location_Data | T.Power_Supply | T.Security_Data | T.Software | T.Stored_Data | T.Tests | A.Activation | A.Approv_Workshops | A.Card_Availability | A.Card_Traceability | A.Cert_Infrastructure | A.Controls | A.Driver_Card_Unique | A.Faithful_Calibration | A.Inspections | A.Compliant_Drivers | A.Type_Approved_Dev | A.Bluetooth | P.Crypto |
|-----------------------|----------------------|-----------------------|---------------|----------|--------------------------|---------|----------|---------------|----------------|------------|------------------|-----------------|-----------------|----------------|-----------------|------------|---------------|---------|--------------|--------------------|---------------------|---------------------|-----------------------|------------|----------------------|------------------------|---------------|---------------------|---------------------|-------------|----------|
| OE.Controls           |                      |                       |               |          | х                        | х       |          | х             | х              | х          |                  |                 |                 | Х              | х               | х          | х             |         |              |                    |                     |                     |                       | х          |                      |                        |               |                     |                     |             |          |
| OE.Driver_Card_Unique |                      |                       |               |          |                          |         |          |               |                |            | Х                |                 |                 |                |                 |            |               |         |              |                    |                     |                     |                       |            | х                    |                        |               |                     |                     |             |          |
| OE.Compliant_Drivers  |                      |                       |               |          |                          |         |          |               |                |            |                  |                 |                 |                |                 |            |               |         |              |                    |                     |                     |                       |            |                      |                        |               | х                   |                     |             |          |
| OE.Regular_Inspection |                      |                       |               |          | х                        |         |          |               | х              | х          |                  | Х               |                 | х              |                 | х          |               |         |              |                    |                     |                     |                       |            |                      |                        | х             |                     |                     |             |          |
| OE.Type_Approval_MS   |                      |                       |               |          |                          |         |          |               | Х              |            |                  |                 |                 |                |                 |            |               |         |              |                    |                     |                     |                       |            |                      |                        |               |                     | Х                   |             |          |
| OE.Type_Approval_EGF  |                      |                       |               |          |                          |         |          |               | х              |            |                  |                 |                 |                |                 |            |               |         |              |                    |                     |                     |                       |            |                      |                        |               |                     | х                   |             |          |
| OE.Bluetooth          |                      |                       |               |          |                          |         |          |               |                |            |                  |                 |                 |                |                 |            |               |         |              |                    |                     |                     |                       |            |                      |                        |               |                     |                     | х           |          |
| OE.EOL                |                      |                       |               |          |                          |         | х        |               |                |            |                  |                 |                 |                | х               |            |               |         |              |                    |                     |                     |                       |            |                      |                        |               |                     |                     |             | 1        |

Table 13 - Security objectives rationale

- A detailed justification required for *suitability* of the security objectives to cope with the security problem definition is given below.
- **T.Card\_Data\_Exchange** is addressed by O.Secure\_Exchange. O.Audit contributes to address the threat by recording events related to card data exchange integrity or authenticity errors. O.Reliability, O.Processing also contribute by providing for accurate and reliable processing.
- 79 **T.Remote\_Detect\_Data** is addressed through O.Secure\_Exchange, which requires secure data exchange with the remote early detection facility; and through O.Audit, which requires audit of attempts to undermine system security.
- **T.Output\_Data** is addressed by O.Output. O.Audit also contributes to addressing the threat by recording events related to data display, print and download.
- T.Access is addressed by O.Authentication to ensure the identification of the user,
  O.Access to control access of the user to functions, and O.Audit to trace attempts of
  unauthorised accesses. OE.Activation: The activation of the TOE after its installation
  ensures access of the user to functions.
- T.Identification is addressed by O.Authentication to ensure the identification of the user,
  O.Audit to trace attempts of unauthorised accesses. O.Accountability contributes to
  address this threat by storing all activity carried (even without an identification) with the
  VU. The OE.Driver\_Card\_Unique, OE.Card\_Availability and OE.Card\_Traceability objectives,
  also required from Member States by law, help addressing the threat.

<sup>&</sup>lt;sup>32</sup> Identification and authentication of the motion sensor depends on the motion sensor having implemented the required mechanisms to support it.

- T.Design is addressed by OE.Development and OE.Manufacturing before activation, and after activation by O.Reliability. OE.EOL helps to safeguard access to the TOE design through secure disposal of equipment at end of life.
- T.Calibration\_Parameters is addressed by O.Access to ensure that the calibration function is accessible to workshops only and by O.Authentication to ensure the identification of the workshop and by O.Processing to ensure that processing of inputs made by the workshop to derive calibration data is accurate, by O.Integrity to maintain the integrity of calibration parameters stored. Workshops are approved by Member States authorities and are therefore trusted to calibrate properly the equipment (OE.Approv\_Workshops, OE.Faithful\_Calibration). Periodic inspections and calibration of the equipment contribute to addressing the threat (OE Regular\_Inspection). Finally, OE.Controls includes controls by law enforcement officers of calibration data records held in the VU, which helps addressing the threat.
- T.Clock is addressed by O.Access to ensure that the full time adjustment function is accessible to workshops only and by O.Authentication to ensure the identification of the workshop and by O.Processing to ensure that processing of inputs made by the workshop to derive time adjustment data is accurate. Workshops are approved by Member States authorities and are therefore trusted to properly set the clock (OE.Approv\_Workshops). Periodic calibration of the equipment, OE.Faithful\_Calibration, contributes to address the threat. Finally, OE.Controls includes controls by law enforcement officers of time adjustment data records held in the VU, which helps in addressing the threat.
- T.Environment: is addressed by O.Processing to ensure that processing of inputs to derive user data is accurate, and by O.Reliability to ensure that physical attacks are countered.

  OE.Controls includes controls by law enforcement officers of time adjustment data records held in the VU, which helps in addressing the threat.
- T.Fake\_Devices is addressed by O.Access, O.Authentication, O.Audit, O.Processing,
  O.Reliability and O.Secure\_Exchange. OE.Controls, OE.Regular\_Inspections,
  OE\_Type\_Approval\_MS and OE.Type\_Approval\_EGF help addressing the threat through visual inspection of the whole installation and visible type approval seals.
- T.Hardware is mostly addressed in the operational phase by O.Reliability, O.Output,
  O.Processing and by O.Audit contributes to address the threat by recording events related to hardware manipulation. The OE.Controls and OE.Regular\_Inspection help in addressing the threat through visual inspection of the installation.
- **T.Motion\_Sensor** is addressed by O.Authentication, O.Reliability, O.Secured\_Exchange and OE.Regular\_Inspection. O.Audit contributes to address the threat by recording events related to motion data exchange integrity or authenticity errors.
- T.Location\_Data is addressed by O.Authentication, which requires that the source of location data is authenticated; and by O.Secure\_Exchange, which requires that a secure channel is used. O.Audit also contributes through audit of attempts to undermine system security.
- T.Power\_Supply is mainly addressed by O.Reliability to ensure appropriate behaviour of the VU against the attack. O.Audit contributes to addressing the threat by keeping records of attempts to tamper with power supply. OE.Controls includes controls by law enforcement officers of power supply interruption records held in the VU, which helps to address the threat. OE.Regular\_Inspection helps in addressing the threat through

installations, calibrations, checks, inspections and repairs carried out by trusted fitters and workshops.

- T.Security\_Data is addressed by the OE.Data\_Generation, OE.Data\_Strong,
  OE.Data\_Transport, OE.Delivery, OE.Software\_Upgrade and OE.Controls objectives for the
  environment. It is also addressed by the O.Access, O.Processing and O.Secured\_Exchange
  objectives to ensure appropriate protection while stored in the VU. O.Reliability also helps
  in addressing the threat, and OE.EOL helps to safeguard access to the security data through
  secure disposal of equipment at end of life.
- T.Software is addressed in the operational phase by the O.Output, O.Processing, and O.Reliability to ensure the integrity of the code. O.Audit contributes to addressing the threat by recording events related to integrity errors. O.Software\_Update addresses the possibility of unauthorised software updates. During design and manufacture, the threat is addressed by the OE.Development objective. OE.Controls, OE.Regular\_Inspection (checking for the audit records related) also contribute.
- T.Stored\_Data is addressed mainly by O.Integrity, O.Access, O.Output and O.Reliability to ensure that no illicit access to data is possible. O.Audit contributes to address the threat by recording data integrity errors. OE.Software\_Upgrade is included such that software revisions shall be security certified before they can be implemented in the TOE to prevent to alter or delete any stored driver activity data. OE.Controls includes controls by law enforcement officers of integrity error records held in the VU helping to address the threat.
- T.Tests is addressed by O.Reliability, OE.Manufacturing and OE.Test\_Points. If the TOE provides a reliable service as required by O.Reliability, and its security cannot be compromised during the manufacturing process (OE.Manufacturing), the TOE can neither enter any invalidated test mode nor have any back door. OE\_Test\_Points requires removal of commands, actions and test points before the end of the manufacturing phase, ensuring that they cannot be used to attack the TOE during the operational phase. Hence, the related threat will be mitigated.
- 96 **A.Activation** is upheld by OE.Activation.
- 97 **A.Approv\_Workshops** is upheld by OE.Approv\_Workshops.
- 98 **A.Card\_Availability** is upheld by OE.Card\_Availability.
- 99 **A.Card\_Traceability** is upheld by OE.Card\_Traceability.
- **A.Cert\_Infrastructure** is upheld by OE.Data\_Generation, OE.Data\_Transport, OE.Delivery and OE.Data\_Strong.
- 101 **A.Controls** is upheld by OE.Controls.
- **A.Driver Card Unique** is upheld by OE.Driver Card Unique.
- **A.Faithful\_Calibration** is upheld by OE.Faithful\_Calibration and OE.Approv\_Workshops.
- **A.Compliant\_Drivers** is upheld by OE.Compliant Drivers.
- **A. Inspections** is upheld by OE.Regular\_Inspection.
- **A.Type\_Approved\_Dev** is upheld by OE.Type\_Aprroval\_MS and OE\_Type\_Approval\_EGF.
- **A.Bluetooth** is upheld by OE.Bluetooth.

P.Crypto is addressed through the cryptographic methods used to fulfil O.Access,O.Authentication, O.Integrity, O.Secure\_Exchange, OE.Data\_Transport andOE.Data\_Strong.

# 7.2 Security requirements rationale

# 7.2.1 Rationale for SFRs' dependencies

The following table shows how the dependencies for each SFR are satisfied.

| SFR              | Dependencies  | Rationale  |
|------------------|---|--|
| VU core          |   |  |
| FAU_GEN.1        | FPT_STM.1   | Satisfied by FPT_STM.1   |
| FAU_SAR.1        | FAU_GEN.1   | Satisfied by FAU_GEN.1   |
| FAU_STG.1        | FAU_GEN.1   | Satisfied by FAU_GEN.1   |
| FAU_STG.4        | FAU_STG.1   | Satisfied by FAU_STG.1   |
| FCO_NRO.1        | FIA_UID.1   | Satisfied by FIA_UID.2   |
| FDP_ACC.1(1:FIL) | FDP_ACF.1   | Satisfied by FDP_ACF.1(1:FIL)  |
| FDP_ACF.1(1:FIL) | FDP_ACC.1, FMT_MSA.3  | Satisfied by FDP_ACC.1(1:FIL) and FMT_MSA.3(1:FIL)   |
| FDP_ACC.1(2:FUN) | FDP_ACF.1   | Satisfied by FDP_ACF.1(2:FUN)  |
| FDP_ACF.1(2:FUN) | FDP_ACC.1, FMT_MSA.3  | Satisfied by FDP_ACC.1(2:FUN) and FMT_MSA.3(2:FUN)   |
| FDP_ACC.1(3:DAT) | FDP_ACF.1   | Satisfied by FDP_ACF.1(3:DAT)  |
| FDP_ACF.1(3:DAT) | FDP_ACC.1, FMT_MSA.3  | Satisfied by FDP_ACC.1(3:DAT) and FMT_MSA.3(3:DAT)   |
| FDP_ACC.1(4:UDE) | FDP_ACF.1   | Satisfied by FDP_ACF.1(4:UDE)  |
| FDP_ACF.1(4:UDE) | FDP_ACC.1, FMT_MSA.3  | Satisfied by FDP_ACC.1(4:UDE) and FMT_MSA.3(4:UDE)   |
| FDP_ACC.1(5:IS)  | DP_ACF.1  | Satisfied by FDP_ACF.1(5:IS)   |
| FDP_ACF.1(5:IS)  | FDP_ACC.1, FMT_MSA.3  | Satisfied by FDP_ACC.1(5:IS) and FMT_MSA.3(5:IS)   |
| FDP_ETC.2        | FDP_ACC.1 or FDP_IFC.1  | Satisfied by FDP_ACC.1(4:UDE)  |
| FDP_ITC.1        | FDP_ACC.1 or FDP_IFC.1,<br>FMT_MSA.3                            | Satisfied by FDP_ACC.1(5:IS) and FMT_MSA.3(5:IS)   |
| FDP_ITC.2        | FDP_ACC.1 or FDP_IFC.1,<br>FTP_ITC.1 or FTP_TRP.1,<br>FPT_TDC.1 | Satisfied by FDP_ACC.1(5:IS),<br>FTP_ITC.1(1:MS, 2:TC, 3:EGF &<br>4:TC) and FPT_TDC.1(1&2) |

| SFR              | Dependencies                                    | Rationale  |
|------------------|---|--|
| FDP_ITT.1        | FDP_ACC.1 or FDP_IFC.1                          | Satisfied by FDP_ACC.1(3:DAT)                          |
| FDP_RIP.1        | -   | -  |
| FDP_SDI.2(1)     | -   | -  |
| FDP_SDI.2(2)     | -   | -  |
| FIA_AFL.1(1:TCL) | FIA_UAU.1                                       | Satisfied by FIA_UAU.1(1:TC)                           |
| FIA_AFL.1(2:TCR) | FIA_UAU.1                                       | Satisfied by FIA_UAU.1(1:TC)                           |
| FIA_AFL.1(3:MS)  | FIA_UAU.1                                       | Satisfied by FIA_UAU.2(2:MS)                           |
| FIA_AFL.1(4:EGF) | FIA_UAU.1                                       | Satisfied by FIA_UAU.2(3:EGF)                          |
| FIA_ATD.1(1:TC)  | -   | -  |
| FIA_UAU.3        | -   | -  |
| FIA_UAU.5        | -   | -  |
| FIA_UAU.6        | -   | -  |
| FIA_UID.2        | -   | -  |
| FMT_MSA.1        | FDP_ACC.1 or FDP_IFC.1,<br>FMT_SMR.1, FMT_SMF.1 | Satisfied by FDP_ACC.1(2:FUN), FMT_SMR.1 and FMT_SMF.1 |
| FMT_MSA.3(1:FIL) | FMT_MSA.1, FMT_SMR.1                            | Satisfied by FMT_MSA.1 and FMT_SMR.1                   |
| FMT_MSA.3(2:FUN) | FMT_MSA.1, FMT_SMR.1                            | Satisfied by FMT_MSA.1 and FMT_SMR.1                   |
| FMT_MSA.3(3:DAT) | FMT_MSA.1, FMT_SMR.1                            | Satisfied by FMT_MSA.1 and FMT_SMR.1                   |
| FMT_MSA.3(4:UDE) | FMT_MSA.1, FMT_SMR.1                            | Satisfied by FMT_MSA.1 and FMT_SMR.1                   |
| FMT_MSA.3(5:IS)  | FMT_MSA.1, FMT_SMR.1                            | Satisfied by FMT_MSA.1 and FMT_SMR.1                   |
| FMT_MOF.1(1)     | FMT_SMR.1, FMT_SMF.1                            | Satisfied by FMT_SMR.1 and FMT_SMF.1                   |
| FMT_MOF.1(2)     | FMT_SMR.1, FMT_SMF.1                            | Satisfied by FMT_SMR.1 and FMT_SMF.1                   |
| FMT_MOF.1(3)     | FMT_SMR.1, FMT_SMF.1                            | Satisfied by FMT_SMR.1 and FMT_SMF.1                   |
| FMT_MOF.1(4)     | FMT_SMR.1, FMT_SMF.1                            | Satisfied by FMT_SMR.1 and FMT_SMF.1                   |
| FMT_MOF.1(5)     | FMT_SMR.1, FMT_SMF.1                            | Satisfied by FMT_SMR.1 and FMT_SMF.1                   |

| SFR                                 | Dependencies                                   | Rationale   |
|-------------------------------------|--|---|
| FMT_MTD.1                           | FMT_SMR.1, FMT_SMF.1                           | Satisfied by FMT_SMR.1 and FMT_SMF.1  |
| FMT_SMF.1                           | -  | -   |
| FMT_SMR.1                           | FIA_UID.1                                      | Satisfied by FIA_UID.2  |
| FPT_FLS.1                           | -  | -   |
| FPT_PHP.2                           | FMT_MOF.1                                      | Not applicable as there is no management of the list of users to be notified or list of devices that should notify. |
| FPT_PHP.3                           | -  | -   |
| FPT_STM.1                           | -  | -   |
| FPT_TDC.1(1)                        | -  | -   |
| FPT_TST.1                           | -  | -   |
| FTP_ITC.1(1:MS)                     | -  | -   |
| 2 <sup>nd</sup> generation specific |  |   |
| FCS_CKM.1(1)                        | FCS_CKM.2 or FCS_COP.1,<br>FCS_CKM.4           | Satisfied by FCS_CKM.2(1),<br>FCS_COP.1(1:AES & 3:ECC) and<br>FCS_CKM.4(1)  |
| FCS_CKM.2(1)                        | FDP_ITC.1 or FDP_ITC.2 or FCS_CKM.1, FCS_CKM.4 | Satisfied by FCS_CKM.1(1) and FCS_CKM.4(1)  |
| FCS_CKM.4(1)                        | FDP_ITC.1 or FDP_ITC.2 or FCS_CKM.1            | Satisfied by FDP_ITC.2 and FCS_CKM.1(1)   |
| FCS_COP.1(1:AES)                    | FDP_ITC.1 or FDP_ITC.2 or FCS_CKM.1, FCS_CKM.4 | Satisfied by FDP_ITC.2,<br>FCS_CKM.1(1) and<br>FCS_CKM.4(1)   |
| FCS_COP.1(2:SHA-2)                  | FDP_ITC.1 or FDP_ITC.2 or FCS_CKM.1, FCS_CKM.4 | Not applicable as no keys are used for SHA-2  |
| FCS_COP.1(3:ECC)                    | FDP_ITC.1 or FDP_ITC.2 or FCS_CKM.1, FCS_CKM.4 | Satisfied by FDP_ITC.2,<br>FCS_CKM.1(1) and<br>FCS_CKM.4(1)   |
| FCS_RNG.1 <sup>33</sup>             | -  | -   |
| FIA_ATD.1(2:MS)                     | -  | -   |
| FIA_ATD.1(3:EGF)                    | -  | -   |
| FIA_UAU.1(1:TC)                     | FIA_UID.1                                      | Satisfied by FIA_UID.2  |
| FIA_UAU.2(1:MS)                     | FIA_UID.1                                      | Satisfied by FIA_UID.2  |

\_

<sup>&</sup>lt;sup>33</sup> Extended component

| SFR                                 | Dependencies                                   | Rationale   |
|-------------------------------------|--|---|
| FIA_UAU.2(3:EGF)                    | FIA_UID.1                                      | Satisfied by FIA_UID.2  |
| FPT_TDC.1(1)                        | -  | -   |
| FTP_ITC.1(2:TC)                     | -  | -   |
| FTP_ITC.1(3:EGF)                    | -  | -   |
| 1 <sup>st</sup> generation specific |  |   |
| FCS_CKM.1(2)                        | FCS_CKM.2 or FCS_COP.1,<br>FCS_CKM.4           | Satisfied by FCS_CKM.2(2),<br>FCS_COP.1(4:TDES & 5:RSA)<br>and FCS_CKM.4(2) |
| FCS_CKM.2(2)                        | FDP_ITC.1 or FDP_ITC.2 or FCS_CKM.1, FCS_CKM.4 | Satisfied by FCS_CKM.1(2) and FCS_CKM.4(2)                                  |
| FCS_CKM.4(2)                        | FDP_ITC.1 or FDP_ITC.2 or FCS_CKM.1            | Satisfied by FDP_ITC.2 and FCS_CKM.1(2)                                     |
| FCS_COP.1(4:TDES)                   | FDP_ITC.1 or FDP_ITC.2 or FCS_CKM.1, FCS_CKM.4 | Satisfied by FDP_ITC.2,FCS_CKM.1(2) and FCS_CKM.4(2)                        |
| FCS_COP.1(5:RSA)                    | FDP_ITC.1 or FDP_ITC.2 or FCS_CKM.1, FCS_CKM.4 | Satisfied by FDP_ITC.2,<br>FCS_CKM.1(2) and<br>FCS_CKM.4(2)                 |
| FCS_COP.1(6:SHA-1)                  | FDP_ITC.1 or FDP_ITC.2 or FCS_CKM.1, FCS_CKM.4 | Not applicable as no keys are used for SHA-1                                |
| FIA_UAU.1(2:TC)                     | FIA_UID.1                                      | Satisfied by FIA_UID.2  |
| FPT_TDC.1(2)                        | -  | -   |
| FTP_ITC.1(4:TC)                     | -  | -   |

Table 14 - SFRs' dependencies

# **7.2.2** Security functional requirements rationale

The following table provides an overview for security functional requirements coverage also giving an evidence for *sufficiency* and *necessity* of the SFRs chosen.

|           |                                | O.Access | O.Accountability | O.Audit | O.Authentication | O.Integrity | O.Output | O.Processing | O.Reliability | O.Secure_Exchange | O.Software_Update |
|-----------|--------------------------------|----------|------------------|---------|------------------|-------------|----------|--------------|---------------|-------------------|-------------------|
| FAU_GEN.1 | Security audit data generation |          | Х                | Х       |                  |             |          |              |               |                   |                   |
| FAU_SAR.1 | Audit review                   |          | Х                | Х       |                  |             |          |              |               |                   |                   |
| FAU_STG.1 | Protected audit trail storage  |          | Х                | Х       |                  | Х           |          |              |               |                   |                   |
| FAU_STG.4 | Prevention of audit data loss  |          | Х                | Х       |                  |             |          |              |               |                   |                   |
| FCO_NRO.1 | Selective proof of origin      |          |                  |         |                  |             | Х        |              |               | Х                 |                   |

|           |   | O.Access | O.Accountability | O.Audit | O.Authentication | O.Integrity | O.Output | O.Processing | O.Reliability | O.Secure_Exchange | O.Software_Update |
|-----------|---|----------|------------------|---------|------------------|-------------|----------|--------------|---------------|-------------------|-------------------|
| FDP_ACC.1 | Subset access control (1:FIL)                   | х        |                  |         |                  |             |          |              |               |                   |                   |
| FDP_ACF.1 | Security attribute based access control (1:FIL) | х        |                  |         |                  |             |          |              |               |                   |                   |
| FDP_ACC.1 | Subset access control (2:FUN)                   | Х        |                  |         |                  |             |          | Х            | Х             | Х                 |                   |
| FDP_ACF.1 | Security attribute based access control (2:FUN) | х        |                  |         |                  |             |          | х            | х             | х                 |                   |
| FDP_ACC.1 | Subset access control (3:DAT)                   | Х        |                  |         |                  |             |          |              |               |                   |                   |
| FDP_ACF.1 | Security attribute based access control (3:DAT) | х        |                  |         |                  |             |          |              |               |                   |                   |
| FDP_ACC.1 | Subset access control (4:UDE)                   | Х        |                  |         | Х                |             |          |              |               | Х                 |                   |
| FDP_ACF.1 | Security attribute based access control (4:UDE) | х        |                  |         | х                |             |          |              |               | х                 |                   |
| FDP_ACC.1 | Subset access control (5:IS)                    | х        |                  |         |                  |             |          | Х            | Х             |                   |                   |
| FDP_ACF.1 | Security attribute based access control (5:IS)  | х        |                  |         |                  |             |          | х            | х             |                   |                   |
| FDP_ETC.2 | Export of user data with security attributes    |          | Х                |         |                  | Х           | Х        |              |               | х                 |                   |
| FDP_ITC.1 | Import of user data without security attributes |          |                  |         |                  |             |          | х            | х             |                   |                   |
| FDP_ITC.2 | Import of user data with security attributes    |          |                  |         |                  |             |          | х            | х             | х                 | х                 |
| FDP_ITT.1 | Basic internal transfer protection              |          |                  |         |                  |             | Х        | Х            | Х             |                   |                   |
| FDP_RIP.1 | Subset residual information protection          | х        |                  |         |                  |             |          | Х            | Х             |                   |                   |
| FDP_SDI.2 | Stored data integrity monitoring and action (1) |          |                  | х       |                  | Х           | Х        |              | Х             |                   |                   |
| FDP_SDI.2 | Stored data integrity monitoring and action (2) |          |                  |         |                  |             |          | х            | х             |                   |                   |
| FIA_AFL.1 | Authentication failure handling (1:TCL)         |          |                  | х       | Х                |             |          |              | Х             |                   |                   |
| FIA_AFL.1 | Authentication failure handling (2:TCR)         |          |                  | х       | х                |             |          |              | х             |                   |                   |
| FIA_AFL.1 | Authentication failure handling (3:MS)          |          |                  | х       | Х                |             |          |              | Х             |                   |                   |
| FIA_AFL.1 | Authentication failure handling (4:EGF)         |          |                  | х       | х                |             |          |              | х             |                   |                   |
| FIA_ATD.1 | User attribute definition (1:TC)                |          |                  | Х       |                  |             |          |              |               | Х                 |                   |
| FIA_UAU.3 | Unforgeable authentication                      |          |                  |         | Х                |             |          |              |               |                   |                   |
| FIA_UAU.5 | Multiple authentication                         |          |                  |         | v                |             |          |              |               |                   |                   |
|           | mechanisms                                      |          |                  |         | Х                |             |          |              |               |                   |                   |
| FIA_UAU.6 | Re-authenticating                               |          |                  |         | Х                |             |          |              |               | Х                 |                   |
| FIA_UID.2 | User authentication before any action           | х        | х                | х       | х                |             |          |              |               | х                 |                   |
| FMT_MSA.1 | Management of security attributes               | Х        |                  |         |                  |             |          |              |               | Х                 |                   |
| FMT_MSA.3 | Static attribute initialization (1:FIL)         | х        |                  |         |                  |             |          |              |               |                   |                   |

| FMT_MSA.3   Static attribute initialization (2:FUN)   X   X   X   X   X   X   X   X   X   |           |                                     |          |                  |         |                  |             |          |              |               |                   |                   |
|---|-----------|-------------------------------------|----------|------------------|---------|------------------|-------------|----------|--------------|---------------|-------------------|-------------------|
| C2:FUN  |           |                                     | O.Access | O.Accountability | O.Audit | O.Authentication | O.Integrity | O.Output | O.Processing | O.Reliability | O.Secure_Exchange | O.Software_Update |
| FMT_MSA.3 Static attribute initialization (4:UDE)   | FMT_MSA.3 |                                     | x        |                  |         |                  |             |          | x            | x             | x                 |                   |
| FMT_MSA.3 Static attribute initialization (4:UDE)  FMT_MSA.3 Static attribute initialization (5:IS) x x x x x x x x x x x x x x x x x x x   | FMT_MSA.3 |                                     | х        |                  |         |                  |             |          |              |               |                   |                   |
| FMT_MOF.1 Management of security functions behaviour (1)  FMT_MOF.1 Management of security functions behaviour (2)  FMT_MOF.1 Management of security functions behaviour (2)  FMT_MOF.1 Management of security functions behaviour (3)  FMT_MOF.1 Management of security functions behaviour (3)  FMT_MOF.1 Management of security functions behaviour (3)  FMT_MOF.1 Management of security functions behaviour (4)  FMT_MOF.1 Management of security functions behaviour (5)  FMT_MOF.1 Management of TSF data  FMT_SMF.1 Specification of management functions  FMT_SMR.1 Security management roles  FPT_FLS.1 Failure with preservation of secure state  FPT_PHP.2 Notification of physical attack  FPT_PHP.3 Resistance to physical attack  FPT_STM.1 Reliable time stamps  X X X X X X X X X X X X X X X X X X X  | FMT_MSA.3 | Static attribute initialization     | х        |                  |         |                  |             |          |              |               |                   |                   |
| FMT_MOF.1 Management of security functions behaviour (1)  FMT_MOF.1 Management of security functions behaviour (2)  FMT_MOF.1 Management of security functions behaviour (3)  FMT_MOF.1 Management of security functions behaviour (3)  FMT_MOF.1 Management of security functions behaviour (4)  FMT_MOF.1 Management of security functions behaviour (5)  FMT_MTD.1 Management of TSF data  FMT_SMF.1 Specification of management functions  FMT_SMR.1 Security management roles  FFT_FLS.1 Failure with preservation of secure state  FFT_PHP.2 Notification of physical attack  FFT_PHP.3 Resistance to physical attack  FFT_STM.1 Reliable time stamps  FFT_STM.1 Reliable time stamps  FFT_STT.1 TSF testing  FFS_CKM.1 Cryptographic key generation (1)  FCS_CKM.2 Cryptographic key destruction (1)  FCS_CKM.4 Cryptographic key destruction (1)  FCS_CCM.1 Cryptographic key destruction (1)  FCS_CCM.2 Cryptographic coperation (1:AES)  FCS_COP.1 Cryptographic operation (2:SHA-2)  FCS_COP.1 Cryptographic operation (3:ECC)  FCS_CRM.3 Ly x x x x x x x x x x x x x x x x x x | FMT_MSA.3 |                                     | х        |                  |         |                  |             |          | Х            | х             |                   |                   |
| FMT_MOF.1 Management of security functions behaviour (2)  FMT_MOF.1 Management of security functions behaviour (3)  FMT_MOF.1 Management of security functions behaviour (4)  FMT_MOF.1 Management of security functions behaviour (4)  FMT_MOF.1 Management of security functions behaviour (5)  FMT_MOF.1 Management of Security functions behaviour (5)  FMT_MTD.1 Management of TSF data  | _         | Management of security functions    |          |                  |         |                  | х           | х        |              |               |                   |                   |
| FMT_MOF.1 Management of security functions behaviour (3)  FMT_MOF.1 Management of security functions behaviour (4)  FMT_MOF.1 Management of security functions behaviour (4)  FMT_MOF.1 Management of security functions behaviour (5)  FMT_MT_MTD.1 Management of TSF data   | FMT_MOF.1 | Management of security functions    | х        |                  |         |                  |             |          |              | Х             |                   |                   |
| FMT_MOF.1 Management of security functions behaviour (4)  FMT_MOF.1 Management of security functions behaviour (5)  FMT_MTD.1 Management of TSF data  | FMT_MOF.1 | Management of security functions    | х        |                  |         | х                |             |          |              |               |                   |                   |
| FMT_MOF.1 Management of security functions behaviour (5)  FMT_MTD.1 Management of TSF data  | FMT_MOF.1 | Management of security functions    | х        |                  |         | х                |             |          |              |               |                   |                   |
| FMT_MTD.1       Management of TSF data       x       <  | FMT_MOF.1 | Management of security functions    | х        |                  |         | х                |             |          |              |               |                   |                   |
| FMT_SMF.1 Specification of management functions   | FMT MTD.1 |                                     | х        |                  |         | Х                | Х           |          | Х            | Х             |                   |                   |
| FMT_SMR.1 Security management roles x   | _         | Specification of management         |          |                  |         |                  |             |          |              |               | х                 |                   |
| FPT_FLS.1 Failure with preservation of secure state  FPT_PHP.2 Notification of physical attack  FPT_PHP.3 Resistance to physical attack  FPT_STM.1 Reliable time stamps  FPT_STM.1 TSF testing  FTP_ITC.1 Inter-TSF trusted channel (1:MS)  FCS_CKM.1 Cryptographic key generation (1)  FCS_CKM.2 Cryptographic key distribution (1)  FCS_CKM.4 Cryptographic vey destruction (1)  FCS_COP.1 Cryptographic operation (2:SHA-2)  FCS_COP.1 Cryptographic operation (3:ECC)  FCS_RNG.1 Random number generation  FIA_ATD.1 User attribute definition (3:EGF)   X X X X X X X X X X X X X X X X X X  | FMT_SMR.1 |                                     | х        |                  |         |                  |             |          |              |               | Х                 |                   |
| FPT_PHP.2 Notification of physical attack  FPT_PHP.3 Resistance to physical attack  FPT_STM.1 Reliable time stamps  X X X X  FPT_TST.1 TSF testing  FTP_ITC.1 Inter-TSF trusted channel (1:MS)  FCS_CKM.1 Cryptographic key generation (1)  FCS_CKM.2 Cryptographic key distribution (1)  FCS_CKM.4 Cryptographic key destruction (1)  X X  FCS_COP.1 Cryptographic operation (1:AES)  FCS_COP.1 Cryptographic operation (2:SHA-2)  FCS_COP.1 Cryptographic operation (3:ECC)  FCS_RNG.1 Random number generation  X X  X X  X X  X X  X X  X X  X X  X   | _         | Failure with preservation of secure |          |                  |         |                  |             |          |              | х             |                   |                   |
| FPT_PHP.3 Resistance to physical attack  FPT_STM.1 Reliable time stamps  x x x x x x x x x x x x x x x x x x x  | FPT PHP.2 | Notification of physical attack     |          |                  |         |                  |             | Х        |              | Х             |                   |                   |
| FPT_STM.1 Reliable time stamps  |           |                                     |          |                  |         |                  |             |          | Х            |               |                   |                   |
| FPT_TST.1 TSF testing   | _         |                                     |          | Х                | х       |                  |             |          |              |               |                   |                   |
| FTP_ITC.1 Inter-TSF trusted channel (1:MS)  FCS_CKM.1 Cryptographic key generation (1)  FCS_CKM.2 Cryptographic key distribution (1)  FCS_CKM.4 Cryptographic key destruction (1)  FCS_COP.1 Cryptographic operation (1:AES)  FCS_COP.1 Cryptographic operation (2:SHA-2)  FCS_COP.1 Cryptographic operation (3:ECC)  FCS_RNG.1 Random number generation  X  FIA_ATD.1 User attribute definition (2:MS)  X  X  X  X  X  X  X  X  X  X  X  X  X  |           |                                     |          |                  |         |                  |             |          |              |               |                   |                   |
| FCS_CKM.1 Cryptographic key generation (1)  |           |                                     |          |                  |         |                  |             |          |              |               | Х                 |                   |
| FCS_CKM.2 Cryptographic key distribution (1)  | _         |                                     |          |                  |         | Х                |             |          |              |               |                   |                   |
| FCS_CKM.4       Cryptographic key destruction (1)       x       x         FCS_COP.1       Cryptographic operation (1:AES)       x       x         FCS_COP.1       Cryptographic operation (2:SHA-2)       x       x         FCS_COP.1       Cryptographic operation (3:ECC)       x       x         FCS_RNG.1       Random number generation       x       x         FIA_ATD.1       User attribute definition (2:MS)       x       x         FIA_ATD.1       User attribute definition (3:EGF)       x       x   | _         |                                     |          |                  |         | Х                |             |          |              |               | х                 |                   |
| FCS_COP.1       Cryptographic operation (2:SHA-2)       x       x         FCS_COP.1       Cryptographic operation (3:ECC)       x       x         FCS_RNG.1       Random number generation       x       x         FIA_ATD.1       User attribute definition (2:MS)       x       x         FIA_ATD.1       User attribute definition (3:EGF)       x       x   |           |                                     |          |                  |         | Х                |             |          |              |               | Х                 |                   |
| FCS_COP.1       Cryptographic operation (2:SHA-2)       x       x         FCS_COP.1       Cryptographic operation (3:ECC)       x       x         FCS_RNG.1       Random number generation       x       x         FIA_ATD.1       User attribute definition (2:MS)       x       x         FIA_ATD.1       User attribute definition (3:EGF)       x       x   | FCS COP.1 | Cryptographic operation (1:AES)     |          |                  |         | Х                |             |          |              |               | Х                 |                   |
| FCS_COP.1       Cryptographic operation (3:ECC)       x       x         FCS_RNG.1       Random number generation       x       x         FIA_ATD.1       User attribute definition (2:MS)       x       x         FIA_ATD.1       User attribute definition (3:EGF)       x       x   | FCS COP.1 |                                     |          |                  |         | Х                |             |          |              |               | Х                 |                   |
| FCS_RNG.1 Random number generation x x x x x x x x x x x x x x x x x x x  | FCS COP.1 |                                     |          |                  |         | Х                |             |          |              |               | Х                 |                   |
| FIA_ATD.1 User attribute definition (2:MS) x x x FIA_ATD.1 User attribute definition (3:EGF) x x  | FCS RNG.1 |                                     |          |                  |         | Х                |             |          |              |               | Х                 |                   |
| FIA_ATD.1 User attribute definition (3:EGF) x x   |           |                                     |          |                  |         | Х                |             |          |              |               | Х                 |                   |
|   | _         |                                     |          |                  |         | Х                |             |          |              |               | Х                 |                   |
| FIA_UAU.1 Timing of authentication (1:TC) x   | FIA_UAU.1 |                                     |          |                  |         | Х                |             |          |              |               | Х                 |                   |
| FIA_UAU.2 User authentication before any action (1:MS)  | FIA_UAU.2 | ·                                   |          |                  |         | х                |             |          |              |               | х                 |                   |
| FIA_UAU.2 User authentication before any action (2:EGF)   | FIA_UAU.2 | User authentication before any      |          |                  |         | х                |             |          |              |               | х                 |                   |
| FPT_TDC.1 Inter-TSF basic TSF data consistency (1)  | FPT_TDC.1 | Inter-TSF basic TSF data            |          |                  |         |                  |             |          | х            | х             |                   |                   |
| FTP_ITC.1 Inter-TSF trusted channel (2:TC)  | FTP_ITC.1 |                                     |          |                  |         |                  |             |          |              |               | х                 |                   |

|           |  | O.Access | O.Accountability | O.Audit | O.Authentication | O.Integrity | O.Output | O.Processing | O.Reliability | O.Secure_Exchange | O.Software_Update |
|-----------|--|----------|------------------|---------|------------------|-------------|----------|--------------|---------------|-------------------|-------------------|
| FTP_ITC.1 | Inter-TSF trusted channel (3:EGF)        |          |                  |         |                  |             |          |              |               | Х                 |                   |
| FCS_CKM.1 | Cryptographic key generation (2)         |          |                  |         |                  |             |          |              |               | Х                 |                   |
| FCS_CKM.2 | Cryptographic key distribution (2)       |          |                  |         |                  |             |          |              |               | Х                 |                   |
| FCS_CKM.4 | Cryptographic key destruction (2)        |          |                  |         |                  |             |          |              |               | Х                 |                   |
| FCS_COP.1 | Cryptographic operation (4:TDES)         |          |                  |         |                  |             |          |              |               | Х                 |                   |
| FCS_COP.1 | Cryptographic operation (5:RSA)          |          |                  |         |                  |             |          |              |               | Х                 |                   |
| FCS_COP.1 | Cryptographic operation (6:SHA-1)        |          |                  |         |                  |             |          |              |               | Х                 |                   |
| FIA_UAU.1 | Timing of authentication (2:TC)          |          |                  |         | Х                |             |          |              |               | Х                 |                   |
| FPT_TDC.1 | Inter-TSF basic TSF data consistency (2) |          |                  |         |                  |             |          | х            | х             |                   |                   |
| FTP_ITC.1 | Inter-TSF trusted channel (4:TC)         |          |                  |         |                  |             |          |              |               | Х                 |                   |

Table 15 - Coverage of security objectives for the TOE by SFRs

A detailed justification required for *suitability* of the security functional requirements to achieve the security objectives is given below.

| Security Objective | SFR                               | Rationale  |
|--------------------|-----------------------------------|--|
| O.Access           | FDP_ACC.1(1:FIL) FDP_ACF.1(1:FIL) | The File Structure SFP defines the policy for restricting modification or deletion of the application and data files structure and access conditions.  |
|                    | FDP_ACC.1(2:FUN) FDP_ACF.1(2:FUN) | The Function SFP defines the policy for control of access to specific functions (e.g. in calibration mode only).   |
|                    | FDP_ACC.1(3:DAT) FDP_ACF.1(3:DAT) | The Data SFP defines the policy for control of access to cryptographic keys and vehicle identification data. It also defines data that must be stored by the VU.   |
|                    | FDP_ACC.1(4:UDE) FDP_ACF.1(4:UDE) | The User Data Export SFP defines the policy for data storage on tachograph cards, for use of the ITS interface, for output of driver related data, and for printing and display.   |
|                    | FDP_ACC.1(5:IS) FDP_ACF.1(5:IS)   | The Input Sources SFP defines policy to ensure that data is processed only from the right input sources. This restricts attempts to undermine TOE security through use of incorrect input sources (e.g. input and execution of unauthorised code). |
|                    | FDP_RIP.1                         | Any previous information content of a resource is made unavailable upon allocation or deallocation of resource.  |
|                    | FIA_UID.2                         | Connected devices have to be successfully  |

| Security Objective | SFR              | Rationale   |
|--------------------|------------------|---|
|                    |                  | authenticated before allowing any other action.   |
|                    | FMT_MSA.1        | Supports the Function SFP by restricting the ability to change defaults for the security attributes User Group, User ID to nobody.  |
|                    | FMT_MSA.3(1:FIL) | Supports the File StructureE SFP to provide restrictive default values for security attributes that are used to enforce the SFP and allows nobody to specify alternative initial values to override the default values when an object or information is created.  |
|                    | FMT_MSA.3(2:FUN) | Supports the Funtion SFP to provide restrictive default values for security attributes that are used to enforce the SFP and allows nobody to specify alternative initial values to override the default values when an object or information is created.  |
|                    | FMT_MSA.3(3:DAT) | Supports the Data SFP to provide restrictive default values for security attributes that are used to enforce the SFP and allows nobody to specify alternative initial values to override the default values when an object or information is created.   |
|                    | FMT_MSA.3(4:UDE) | Supports the User Data Export SFP to provide restrictive default values for security attributes that are used to enforce the SFP and allows nobody to specify alternative initial values to override the default values when an object or information is created. Also Restricts the ability to read remote early detection communication facility data to control cards. |
|                    | FMT_MSA.3(5:IS)  | Supports the Input_Sources SFP to provide restrictive default values for security attributes that are used to enforce the SFP and allows nobody to specify alternative initial values to override the default values when an object or information is created.  |
|                    | FMT_MOF.1(1)     | Restricts the ability to enable the test functions as specified in {RLB_201} to nobody and, thus, prevents an unintended access to data in the operational phase.   |
|                    | FMT_MOF.1(2)     | Restricts the ability to enter calibration mode to workshop cards.  |
|                    | FMT_MOF.1(3)     | Restricts the ability to carry out company locks management to company cards.   |
|                    | FMT_MOF.1(4)     | Restricts the ability to monitor control activities to control cards.   |
|                    | FMT_MOF.1(5)     | Restricts access to the download functions.   |
|                    | FMT_MTD.1        | Restricts the ability to carry out manual time  |

| Security Objective | SFR              | Rationale   |
|--------------------|------------------|---|
|                    |                  | setting to workshop cards.  |
|                    | FMT_SMF.1        | Identifies the capability to carry out specified management functions.  |
|                    | FMT_SMR.1        | Defines the management roles that provide the basis for access control.   |
| O.Accountability   | FAU_GEN.1        | Generates correct audit records.  |
|                    | FAU_SAR.1        | Allows users to read accountability audit records.  |
|                    | FAU_STG.1        | Protects the stored audit records from unauthorised deletion.   |
|                    | FAU_STG.4        | Prevents loss of audit data loss (overwrites the oldest stored audit records and behaves correctly if the audit trail is full). |
|                    | FDP_ETC.2        | Provides export of user data with security attributes using the SFP User_Data_Export.   |
|                    | FIA_UID.2        | Devices are successfully identified before allowing any other action.   |
|                    | FPT_STM.1        | Provides accurate time.   |
| O.Audit            | FAU_GEN.1        | Generates correct audit records.  |
|                    | FAU_SAR.1        | Allows users to read accountability audit records.  |
|                    | FAU_STG.1        | Protects the stored audit records from unauthorised deletion.   |
|                    | FAU_STG.4        | Prevents loss of audit data loss (overwrites the oldest stored audit records and behaves correctly if the audit trail is full). |
|                    | FDP_SDI.2(1)     | Monitors stored user data for integrity errors.   |
|                    | FIA_AFL.1(1:TCL) | Detects and records authentication failure events for the local use of tachograph cards.  |
|                    | FIA_AFL.1(2:TCR) | Detects and records authentication failure events for the remote card use (company card).                                       |
|                    | FIA_AFL.1(3:MS)  | Detects and records authentication failure events for the motion sensor.  |
|                    | FIA_AFL.1(4:EGF) | Detects and records authentication failure events for the external gateway facility.  |
|                    | FIA_ATD.1(1:TC)  | Defines user attributes for tachograph cards to support traceability of audited events.   |
|                    | FIA_UID.2        | Devices are successfully identified before allowing any other action, supporting traceability of audited events.                |
|                    | FPT_STM.1        | Provides accurate time to be recorded when audit records are generated.   |
|                    | FPT_TST.1        | Detects integrity failure events for security data and stored executable code.  |

| Security Objective | SFR                               | Rationale  |
|--------------------|-----------------------------------|--|
| O.Authentication   | FDP_ACC.1(4:UDE) FDP_ACF.1(4:UDE) | Restricts the ability to read remote early detection communication facility data to control cards.   |
|                    | FIA_AFL.1(1:TCL)                  | Detects and records authentication failure events for the local use of tachograph cards.             |
|                    | FIA_AFL.1(2:TCR)                  | Detects and reports authentication failure events for the remote use of company tachograph cards.    |
|                    | FIA_AFL.1(3:MS)                   | Detects and records authentication failure events for the motion sensor.                             |
|                    | FIA_AFL.1(4:EGF)                  | Detects and records authentication failure events for the external GNSS facility.                    |
|                    | FIA_ATD.1(2:MS) FIA_ATD.1(3:EGF)  | These attributes identify the motion sensor or external GNSS facility connected to the vehicle unit. |
|                    | FIA_UAU.3                         | Provides unforgeable authentication.   |
|                    | FIA_UAU.5                         | Multiple authentication methods are required for use of workshop cards.                              |
|                    | FIA_UAU.6                         | Periodically re-authenticates tachograph cards.  |
|                    | FIA_UID.2                         | Connected devices are successfully authenticated before allowing any other action.                   |
|                    | FMT_MOF.1(3)                      | Restricts the ability to carry out company locks management to company cards.                        |
|                    | FMT_MOF.1(4)                      | Restricts the ability to monitor control activities to control cards.                                |
|                    | FMT_MOF.1(5)                      | Restricts access to the download functions.  |
|                    | FMT_MTD.1                         | Restricts the ability to carry out manual time setting to workshop cards.                            |
|                    | FCS_CKM.1(1)                      | Key generation to support the authentication process.  |
|                    | FCS_CKM.2(1)                      | Key distribution to support the authentication processs.   |
|                    | FCS_CKM.4(1)                      | Key destruction when temporary keys are no longer required.  |
|                    | FCS_COP.1(1:AES)                  | Cryptographic algorithm used to support authentication.  |
|                    | FCS_COP.1(2:SHA-2)                | Cryptographic algorithm used to support authentication.  |
|                    | FCS_COP.1(3:ECC)                  | Cryptographic algorithm used to support authentication.  |
|                    | FCS_RNG.1                         | Random numbers are generated in support of cryptographic key generation for authentication.          |
|                    | FIA_UAU.1(1:TC & 2:TC)            | A tachograph card has to be successfully authenticated.  |

| Security Objective | SFR                                  | Rationale  |
|--------------------|--------------------------------------|--|
|                    | FIA_UAU.2(1:MS)                      | A motion sensor has to be successfully authenticated before allowing any action.   |
|                    | FIA_UAU.2(2:EGF)                     | An external GNSS facility has to be successfully authenticated before allowing any action.   |
| O.Integrity        | FAU_STG.1                            | Protects the stored audit records from unauthorised deletion.  |
|                    | FDP_ETC.2                            | Provides export of user data with security attributes using the User_Data_Export SFP.  |
|                    | FDP_SDI.2(1)                         | Monitors user data stored for integrity errors.  |
|                    | FMT_MOF.1(1)                         | Prevents access to commands used in manufacturing that may be used to affect integrity.  |
|                    | FMT_MTD.1                            | Prevents unauthorized time changes that may affect data integrity.   |
| O.Output           | FCO_NRO.1                            | Generates an evidence of origin for the data to be downloaded to external media.   |
|                    | FDP_ETC.2                            | Provides export of user data with security attributes using the SFP User_Data_Export. Data downloaded is protected by signature against undetected modification.   |
|                    | FDP_ITT.1                            | Provides protection for user data during transfer to the printer and display.  |
|                    | FDP_SDI.2(1)                         | Monitors user data stored for integrity errors.  |
|                    | FMT_MOF.1(1)                         | Prevents access to commands used in manufacturing that may be used to affect outputs.  |
|                    | FPT_PHP.2<br>FPT_PHP.3               | Requires resistance to physical attack to the TOE software in the field, and detection of attempted attacks on the TOE, after the TOE activation.  |
| O.Processing       | FDP_ACC.1(2:FUN)<br>FDP_ACF.1(2:FUN) | The Function SFP defines the policy for control of access to specific functions (e.g. in calibration mode only).   |
|                    | FDP_ACC.1(5:IS)<br>FDP_ACF.1(5:IS)   | The Input Sources SFP defines policy to ensure that data is processed only from the right input sources. This restricts attempts to undermine TOE security through use of incorrect input sources (e.g. input and execution of unauthorised code). |
|                    | FDP_ITC.1                            | Implements the Input Sources SFP to control processing of data only from the correct input sources.  |
|                    | FDP_ITC.2                            | Handles integrity and authenticity errors in data imported with security attributes.   |
|                    | FDP_ITT.1                            | Where the TOE is implemented as physically separated components this provides integrity  |

| Security Objective | SFR                                | Rationale  |
|--------------------|------------------------------------|--|
|                    |                                    | protection of transferred data.  |
|                    | FDP_RIP.1                          | Any previous information content of a resource is made unavailable upon allocation or deallocation of resource.  |
|                    | FDP_MSA.3(2:FUN)                   | Supports the Function SFP to provide restrictive default values for security attributes that are used to enforce the SFP and allows nobody to specify alternative initial values to override the default values when an object or information is created.      |
|                    | FDP_MSA.3(5:IS)                    | Supports the Input Sources SFP to provide restrictive default values for security attributes that are used to enforce the SFP and allows nobody to specify alternative initial values to override the default values when an object or information is created. |
|                    | FDP_SDI.2(2)                       | Requires consistency between motion sensor data and GNSS data.   |
|                    | FMT_MOF.1(1)                       | Prevents access to commands used in manufacturing that may be used to interfere with accurate processing.  |
|                    | FMT_MTD.1                          | Restricts the ability to carry out manual time setting to workshop cards.  |
|                    | FPT_PHP.3                          | Requires resistance to physical attack to the TOE software in the field after the TOE activation.  |
|                    | FPT_STM.1                          | Provides accurate time to support processing.  |
|                    | FPT_TDC.1(1)                       | Requires correct interpretation of attributes and data between trusted products.   |
|                    | FPT_TDC.1(2)                       | Requires correct interpretation of attributes and data between trusted products.   |
| O.Reliability      | FDP_ACC.1(2:FUN) FDP_ACF.1(2:FUN)  | The Function SFP defines the policy for control of access to specific functions (e.g. in calibration mode only).   |
|                    | FDP_ACC.1(5:IS)<br>FDP_ACF.1(5:IS) | The Input Sources SFP defines policy to ensure that data is processed only from the right input sources. This restricts attempts to undermine TOE security through use of incorrect input sources (e.g. input and execution of unauthorised code).             |
|                    | FDP_SDI.2(1 & 2)                   | Requires consistency between motion sensor data and GNSS data.   |
|                    | FDP_ITC.1                          | Implements the Input Sources SFP to control processing of data only from the correct input sources.  |
|                    | FDP_ITC.2                          | Handles integrity and authenticity errors in data imported with security attributes.   |
|                    | FDP_ITT.1                          | Where the TOE is implemented as physically   |

| Security Objective | SFR              | Rationale  |
|--------------------|------------------|--|
|                    |                  | separated components this provides integrity protection of transferred data.   |
|                    | FDP_RIP.1        | Any previous information content of a resource is made unavailable upon allocation or deallocation of resource.  |
|                    | FDP_SDI.2(1&2)   | Monitors user data stored for integrity errors.  |
|                    | FIA_AFL.1(1:TCL) | Detects and records authentication failure events for the local use of tachograph cards.   |
|                    | FIA_AFL.1(2:TCR) | Detects and reports authentication failure events for the remote use of company tachograph cards.  |
|                    | FIA_AFL.1(3:MS)  | Detects and records authentication failure events for the motion sensor.   |
|                    | FIA_AFL.1(4:EGF) | Detects and records authentication failure events for the external GNSS facility.  |
|                    | FDP_MSA.3(2:FUN) | Supports the Function SFP to provide restrictive default values for security attributes that are used to enforce the SFP and allows nobody to specify alternative initial values to override the default values when an object or information is created.      |
|                    | FDP_MSA.3(5:IS)  | Supports the Input Sources SFP to provide restrictive default values for security attributes that are used to enforce the SFP and allows nobody to specify alternative initial values to override the default values when an object or information is created. |
|                    | FMT_MOF.1(1)     | Prevents access to commands used in manufacturing that may be used to interfere with accurate processing.  |
|                    | FMT_MOF.1(2)     | Restricts the ability to enter calibration mode to workshop cards.   |
|                    | FMT_MTD.1        | Restricts the ability to carry out manual time setting to workshop cards.  |
|                    | FPT_FLS.1        | Preserves a secure state when specified types of failures occur.   |
|                    | FPT_PHP.2        | Detection of physical tampering (Power_Deviation) and generation of an audit record.   |
|                    | FPT_PHP.3        | Requires resistance to physical attack to the TOE software in the field after the TOE activation.  |
|                    | FPT_STM.1        | Provides accurate time to support processing.  |
|                    | FPT_TST.1        | Detects integrity failure events for security data and stored executable code.   |
|                    | FPT_TDC.1(1)     | Requires correct interpretation of attributes and data between trusted products.   |

| Security Objective | SFR                               | Rationale   |
|--------------------|-----------------------------------|---|
|                    | FPT_TDC.1(2)                      | Requires correct interpretation of attributes and data between trusted products.  |
| O.Secure_Exchange  | FCO_NRO.1                         | Generates an evidence of origin for the data to be downloaded to external media.  |
|                    | FDP_ACC.1(2:FUN) FDP_ACF.1(2:FUN) | The Function SFP defines the policy for control of access to specific functions (e.g. in calibration mode only).  |
|                    | DP_ACC.1(4:UDE) FDP_ACF.1(4:UDE)  | Restricts the ability to read remote early detection communication facility data to control cards.  |
|                    | FDP_ETC.2                         | Provides export of user data with security attributes using the User_Data_Export SFP.   |
|                    | FDP_ITC.2                         | Handles integrity and authenticity errors in data imported with security attributes.  |
|                    | FIA_ATD.1(1:TC)                   | Defines user attributes for tachograph cards.   |
|                    | FIA_ATD.1(2:MS) FIA_ATD.1(3:EGF)  | These attributes identify the motion sensor or external GNSS facility connected to the vehicle unit.  |
|                    | FIA_UAU.6                         | Periodically reauthenticates Tachograph cards.  |
|                    | FIA_UID.2                         | Connected devices are successfully authenticated before allowing any other action.  |
|                    | FMT_MSA.1                         | Supports the Function SFP to restrict the ability to change_default the security attributes User Group, User ID to nobody.  |
|                    | FMT_MSA.3(2:FUN)                  | Supports the Function SFP to provide restrictive default values for security attributes that are used to enforce the SFP and allows nobody to specify alternative initial values to override the default values when an object or information is created. |
|                    | FMT_MTD.1                         | Restricts the ability to carry out manual time setting to workshop cards.   |
|                    | FMT_SMF.1                         | Identifies the capability to carry out specified management functions.  |
|                    | FMT_SMR.1                         | Defines the management roles that provide the basis for access control.   |
|                    | FCS_CKM.1(1)                      | Key generation used to support authentication for the exchange.   |
|                    | FCS_CKM.2(1)                      | Key distribution used to support authentication for the exchange.   |
|                    | FCS_CKM.4(1)                      | Specifies the requirements for key destruction.   |
|                    | FCS_COP.1(1:AES)                  | Cryptographic algorithm used to support authentication.   |
|                    | FCS_COP.1(2:SHA-2)                | Cryptographic algorithm used to support authentication.   |

| Security Objective | SFR                | Rationale   |
|--------------------|--------------------|---|
|                    | FCS_COP.1(3:ECC)   | Cryptographic algorithm used to support authentication.                                 |
|                    | FCS_RNG.1          | Random numbers are generated in support of cryptographic key generation.                |
|                    | FIA_UAU.1(1:TC)    | Tachograph card has to be successfully authenticated.                                   |
|                    | FIA_UAU.2(1:MS)    | Motion sensor has to be successfully authenticated before allowing any action.          |
|                    | FIA_UAU.2(2:EGF)   | External GNSS facility has to be successfully authenticated before allowing any action. |
|                    | FTP_ITC.1(1:MS)    | Provides a trusted channel for the motion sensor.                                       |
|                    | FTP_ITC.1(2:TC)    | Provides a trusted channel for generation 2 tachograph cards.                           |
|                    | FTP_ITC.1(3:EGF)   | Provides a trusted channel for the external GNSS facility.                              |
|                    | FTP_ITC.1(4:TC)    | Provides a trusted channel for generation 1 tachograph cards.                           |
|                    | FCS_CKM.1(2)       | Key generation used to support authentication for the exchange.                         |
|                    | FCS_CKM.2(2)       | Key distribution used to support authentication for the exchange.                       |
|                    | FCS_CKM.4(2)       | Specifies the requirements for key destruction.   |
|                    | FCS_COP.1(4:DES)   | Cryptographic algorithm used to support authentication.                                 |
|                    | FCS_COP.1(5:RSA)   | Cryptographic algorithm used to support authentication.                                 |
|                    | FCS_COP.1(6:SHA-1) | Cryptographic algorithm used to support authentication.                                 |
|                    | FIA_UAU.1(2:TC)    | Tachograph card has to be successfully authenticated.                                   |
| O.Software_Update  | FDP_ITC.2          | Provides verification of imported software updates.                                     |

Table 16 - Suitability of the SFRs

# **7.2.3** Security assurance requirements rationale

- The chosen assurance package represents the predefined assurance package EAL4 augmented by the assurance components ATE\_DPT.2 and AVA\_VAN.5. This package is mandated by [5] Annex I C, Appendix 10.
- This package permits a developer to gain maximum assurance from positive security engineering based on good commercial development practices which, though rigorous, do not require substantial specialist knowledge, skills, and other resources. EAL4 is the highest level, at which it is likely to retrofit to an existing product line in an economically feasible way. EAL4 is applicable in those circumstances where developers or TOE users require a

- moderate to high level of independently assured security in conventional commodity TOEs and are prepared to incur additional security specific engineering costs.
- The selection of the component ATE\_DPT.2 provides a higher assurance than the predefined EAL4 package due to requiring the functional testing of SFR-enforcing modules
- The selection of the component AVA\_VAN.5 provides a higher assurance than the predefined EAL4 package, namely requiring a vulnerability analysis to assess the resistance to penetration attacks performed by an attacker possessing a high attack potential (see also Table 3: Subjects, entry 'Attacker'). This decision represents a part of the conscious security policy for the recording equipment required by the Regulation [5] and reflected by the current PP.
- The set of assurance requirements being part of EAL4 fulfils all dependencies a priori.
- The augmentation of EAL4 chosen comprises the following assurance components:
  - ATE\_DPT.2 and
  - AVA\_VAN.5.

For these additional assurance components, all dependencies are met or exceeded in the EAL4 assurance package.

| Component | Dependencies required by CC Part 3 | Dependency satisfied by |
|-----------|------------------------------------|-------------------------|
| ATE_DPT.2 | ADV_ARC.1                          | ADV_ARC.1               |
|           | ADV_TDS.3                          | ADV_TDS.3               |
|           | ATE_FUN.1                          | ATE_FUN.1               |
| AVA_VAN.5 | ADV_ARC.1                          | ADV_ARC.1               |
|           | ADV_FSP.4                          | ADV_FSP.4               |
|           | ADV_TDS.3                          | ADV_TDS.3               |
|           | ADV_IMP.1                          | ADV_IMP.1               |
|           | AGD_OPE.1                          | AGD_OPE.1               |
|           | AGD_PRE.1                          | AGD_PRE.1               |
|           | ATE_DPT.1                          | ATE_DPT.2               |

Table 17 - SARs' dependencies (additional to EAL4 only)

#### 7.2.4 Security requirements – internal consistency

- This part of the security requirements rationale shows that the set of security requirements for the TOE consisting of the security functional requirements (SFRs) and the security assurance requirements (SARs) together form an internally consistent whole.
  - a) SFRs
- The dependency analysis in section 7.2.1 for the security functional requirements shows that the basis for internal consistency between all defined functional requirements is satisfied. All dependencies between the chosen functional components are analysed and non-satisfied dependencies are appropriately explained.

All subjects and objects addressed by more than one SFR in sec. 6.1 are also treated in a consistent way: the SFRs impacting them do not require any contradictory property and behaviour of these 'shared' items. The current PP accurately reflects the requirements of Commission Implementing Regulation 2016/799 implementing Regulation 165/799 of the European Parliament and of the Council, Annex IC [5], which is assumed to be internally consistent.

#### b) SARs

- The assurance package EAL4 is a pre-defined set of internally consistent assurance requirements. The dependency analysis for the assurance components in section 7.2.3 shows that the assurance requirements are internally consistent, because all (additional) dependencies are satisfied and no inconsistency appears.
- Inconsistency between functional and assurance requirements could only arise, if there are functional-assurance dependencies being not met an opportunity having been shown not to arise in sections 7.2.1 and 7.2.3. Furthermore, as also discussed in section 7.2.3, the chosen assurance components are adequate for the functionality of the TOE. So, there are no inconsistencies between the goals of these two groups of security requirements.

# **8** Glossary and Acronyms

# 8.1 Glossary

Terms used in this document and defined in [5] shall take the meaning defined in that document. Terms used in this document and not defined in [5] have the meaning specified in this Glossary.

| Glossary Term         | Definition   |
|-----------------------|--|
| Activity data         | Activity data include user activities data, events and faults data and control activity data. Activity data are part of User Data.   |
| Application note      | Informative part of the PP containing supporting information that is relevant or useful for the construction, evaluation or use of the TOE.  |
| Approved<br>Workshops | Fitters and workshops installing, calibrating and (optionally) repairing VU, and being approved to do so by an EU Member State, so that the assumption A.Approv_Workshops is fulfilled.  |
| Attacker              | Threat agent (a person or a process acting on his behalf) trying to undermine the security policy defined by the current PP, especially to change properties of the assets that have to be maintained.   |
| Authentication        | A function intended to establish and verify a claimed identity.  |
| Authentication data   | Data used to support verification of the identity of an entity.  |
| Authenticity          | The property that information is coming from a party whose identity can be verified.   |
| Calibration           | Updating or confirming vehicle parameters to be held in the data memory. Vehicle parameters include vehicle identification (VIN, VRN and registering Member State) and vehicle characteristics (w, k, l, tyre size, speed limiting device setting (if applicable), current UTC time, current odometer value); during the calibration of a recording equipment, the types and identifiers of all type approval relevant seals in place shall also be stored in the data memory. Any update or confirmation of UTC time only, shall be considered as a time adjustment and not as a calibration. Calibration of a recording equipment requires the use of a workshop card. |
| Company card          | A tachograph card issued by the authorities of a Member State to a transport undertaking needing to operate vehicles fitted with a tachograph, which identifies the transport undertaking, and allows for the displaying, downloading and printing of the data, stored in the tachograph, which have been locked by that transport undertaking.  |
| Control card          | A tachograph card issued by the authorities of a Member State to a national competent control authority that identifies the control body and, optionally, the control officer. It allows access to the data stored in the data memory or in the driver cards and, optionally, in the workshop cards for reading, printing and/or downloading. It also gives access to the  |

| Glossary Term                                      | Definition   |
|--|--|
|  | roadside calibration checking function, and to data on the remote early detection communication reader.  |
| Data memory  | An electronic data storage device built into the recording equipment.  |
| Digital Signature                                  | Data appended to, or a cryptographic transformation of, a block of data that allows the recipient of the block of data to prove the authenticity and integrity of the block of data.   |
| Downloading  | The copying, together with the digital signature, of a part, or of a complete set, of data files recorded in the data memory of the vehicle unit or in the memory of a tachograph card, provided that this process does not alter or delete any stored data. |
| Driver card  | A tachograph card, issued by the authorities of a Member State to a particular driver that identifies the driver and allows for the storage of driver activity data.   |
| European Root<br>Certification<br>Authority (ERCA) | An organisation responsible for implementation of the ERCA policy and for the provision of key certification services to the Member States. It is represented by   |
|  | Digital Tachograph Root Certification Authority  |
|  | Traceability and Vulnerability Assessment Unit   |
|  | European Commission  |
|  | Joint Research Centre, Ispra Establishment (TP.360)  Via E. Fermi, 2749  |
|  | 21027 Ispra (VA), Italy  |
| Event  | An abnormal operation detected by the smart tachograph that may result from a fraud attempt.   |
| External GNSS<br>Facility                          | A facility that contains the GNSS receiver when the vehicle unit is not a single unit as well as other components needed to protect the communication of position data to the rest of the vehicle unit.  |
| Fault  | An abnormal operation detected by the smart tachograph that may arise from an equipment malfunction or failure.  |
| GNSS Receiver                                      | An electronic device that receives and digitally processes the signals from one or more Global Navigation Satellite System(s) (GNSS) in order to provide position, speed and time information.   |
| Human user   | A legitimate user of the TOE, being a driver, controller, workshop or company. A human user is in possession of a valid tachograph card.   |
| Identification data                                | Identification data include VU identification data. Identification data are part of User data.   |
| Installation                                       | The mounting of a tachograph in a vehicle.   |
| Integrity  | The property of accuracy and completeness of information.  |

| Glossary Term                                     | Definition  |
|---|---|
| Intelligent<br>Dedicated<br>Equipment             | The equipment used to perform data downloading to the external storage medium (e.g. personal computer).   |
| Interface   | A facility between systems that provides the media through which they can connect and interact.   |
| Interoperability                                  | The capacity of systems and the underlying business processes to exchange data and to share information.  |
| Manufacturer                                      | The generic term for a VU Manufacturer producing and completing the VU as the TOE.  |
| Member State<br>Authority (MSA)                   | Each Member State of the European Union establishes its own national Member State Authority (MSA) usually represented by a state authority, e.g. Ministry of Transport. The national MSA runs some services, among others the Member State Certification Authority (MSCA).                        |
|   | The MSA has to define an appropriate Member State Policy (MSA policy) being compliant with the ERCA policy.   |
|   | MSA (MSA component personalisation service) is responsible for issuing of equipment keys, wherever these keys are generated: by equipment manufacturers, equipment personalisers or MSA itself.   |
|   | Confidentiality, integrity and authenticity of the entities to be transferred between the different levels of the hierarchy within the tachograph system are subject to the ERCA and MSA policies.  |
| Member State<br>Certification<br>Authority (MSCA) | An organisation established by a Member State Authority, responsible for implementation of the MSA policy and for signing certificates for public keys to be inserted in equipment (vehicle units or tachograph cards).   |
| Motion data                                       | The data exchanged from the Motion Sensor to the VU, representative of speed and distance travelled.  |
| Motion Sensor                                     | A part of the tachograph, providing a signal representative of vehicle speed and/or distance travelled.   |
| Motion sensor<br>identification data              | Data identifying the motion sensor: name of manufacturer, serial number, approval number, embedded security component identifier and operating system identifier. Motion sensor identification data are part of security data. These are stored in clear in the motion sensor's permanent memory. |
| Motion sensor<br>pairing data                     | Motion sensor pairing data contains encrypted information about the date of pairing, VU type approval number, and VU serial number of the vehicle unit with which the motion sensor was paired.   |
| Non-valid Card                                    | A card detected as faulty, or for which initial authentication failed, or for which the start of validity date is not yet reached, or for which the expiry date has passed.   |
| Personal<br>Identification                        | Depending on context: - a secret password necessary for using a control card and only known to  |

| Glossary Term                                 | Definition   |
|---|--|
| Number (PIN)                                  | the approved workshop to which that card is issued.  - a secret password generated by a VU (or by a person operating a VU) and used to authenticate ITS units connecting to the VU over the ITS interface (see Annex 1C, Appendix 13).                 |
| Periodic Inspection                           | A set of operations performed to check that the tachograph works properly, that its settings correspond to the vehicle parameters, and that no manipulation devices are attached to the tachograph.  |
| Personalisation                               | The process by which the equipment-individual data are stored in and unambiguously, inseparably associated with the related equipment.   |
| Physically separated parts                    | Physical components of the vehicle unit that are distributed in the vehicle as opposed to physical components gathered into the vehicle unit casing.   |
| Printer                                       | Component of the recording equipment that provides printouts of stored user data.  |
| Remote Early<br>Detection<br>Communication    | Communication between the remote early detection communication facility and the remote early detection communication reader during targeted roadside checks with the aim of remotely detecting possible manipulation or misuse of recording equipment. |
| Remote Early Detection Communication Facility | The equipment of the vehicle unit that is used to perform targeted roadside checks (sometimes referred to as Remote Communication Facility).   |
| Remote Early Detection Communication Reader   | A system used by control officers for targeted roadside checks of vehicle units, using a DSRC connection.  |
| Repair  | Any repair of a motion sensor or of a vehicle unit or of a cable that requires the disconnection of its power supply, or its disconnection from other tachograph components, or the opening of the motion sensor or vehicle unit.                      |
| Security<br>Certification                     | Process to certify, by a Common Criteria certification body, that the recording equipment (or component) or the tachograph card fulfils the security requirements defined in the relevant Protection Profile.  |
| Security data                                 | The specific data needed to support security enforcing functions (e.g. cryptographic keys).  |
| Self Test                                     | Test run cyclically and automatically, or following an external request, by the recording equipment to detect faults. When used in this document "self test" designates either a built-in test or a self test, as defined in [5] Annex 1C.             |
| Smart Tachograph                              | The recording equipment, tachograph cards and the set of all directly or   |

| Glossary Term        | Definition  |
|----------------------|---|
| System               | indirectly interacting equipment during their construction, installation, use, testing and control, such as cards, remote early detection communication reader and any other equipment for data downloading, data analysis, calibration, generating, managing or introducing security elements, etc.  |
| Time Adjustment      | An automatic adjustment of current time at regular intervals and within a maximum tolerance of one minute, or an adjustment performed during calibration.   |
| TSF data             | Data created by and for the TOE that might affect the operation of the TOE (CC part 1 [1]). In the context of this PP, the term security data is also used.   |
| Unknown<br>equipment | A technical device not possessing valid credentials for its authentication or validity of its credentials is not verifiable.  |
| Unknown User         | A user that has not been authenticated by the TOE.  |
| User                 | A human user or connected IT entity.  |
| User Data            | Any data, other than security data, recorded or stored by the VU.  User data include identification data and activity data.  The CC gives the following generic definitions for user data:  Data created by and for the user that does NOT affect the operation of the TSF (CC part 1 [1]). Information stored in TOE resources that can be operated upon by users in accordance with the SFRs and upon which the TSF places no special meaning (CC part 2 [2]).                                |
| Vehicle Unit         | The tachograph excluding the motion sensor and the cables connecting the motion sensor. The vehicle unit may be a single unit or several units distributed in the vehicle, provided that it complies with the security requirements of Regulation 2016/799. The vehicle unit includes a processing unit, a data memory, a time measurement function, two smart card interface devices for driver and co-driver, a printer, a display, connectors and facilities for entering the user's inputs. |
| Verification data    | Data provided by an entity in an authentication attempt to prove their identity to the verifier. The verifier checks whether the verification data match the reference data known for the claimed identity.   |
| Workshop Card        | A tachograph card issued by the authorities of a Member State to designated staff of a tachograph manufacturer, a fitter, a vehicle manufacturer or a workshop, approved by that Member State, which identifies the cardholder and allows for the testing, calibration and activation of tachographs, and/or downloading from them.   |

# 8.2 Acronyms

| AES  | Advanced Encryption Standard   |
|------|--|
| CA   | Certification Authority  |
| СВС  | Cipher Block Chaining (an operation mode of a block cipher)                                |
| СС   | Common Criteria  |
| DSRC | Dedicated Short Range Communications   |
| DES  | Data Encryption Standard (see FIPS PUB 46-3)   |
| EAL  | Evaluation Assurance Level (a pre-defined package in CC)                                   |
| EGF  | External GNSS Facility   |
| ERCA | European Root Certification Authority (see Administrative Agreement 17398-00-12 (DG-TREN)) |
| GNSS | Global Navigation Satellite System   |
| IDE  | Intelligent Dedicated Equipment  |
| MAC  | Message Authentication Code  |
| MD   | Management Device  |
| MS   | Motion Sensor  |
| MSA  | Member State Authority   |
| MSCA | Member State Certification Authority (see Administrative Agreement 17398-00-12 (DG-TREN))  |
| OSP  | Organisational Security Policy   |
| PIN  | Personal Identification Number   |
| PKI  | Public Key Infrastructure  |
| PP   | Protection Profile   |
| SAR  | Security Assurance Requirement   |
| SFR  | Security Functional Requirement  |
| ST   | Security Target  |
| TC   | Tachograph Card  |
| TDES | Triple-DES   |
| TOE  | Target of Evaluation   |
| TSF  | TOE Security Functionality   |
| TSP  | TOE Security Policy  |
| VU   | Vehicle Unit   |

# 9 Bibliography

#### **Common Criteria**

- [1] Common Criteria for Information Technology Security Evaluation, Part 1: Introduction and General Model; CCMB-2012-09-001, Version 3.1, Revision 4, September 2012
- [2] Common Criteria for Information Technology Security Evaluation, Part 2: Security Functional Components; CCMB-2012-09-002, Version 3.1, Revision 4, September 2012
- [3] Common Criteria for Information Technology Security Evaluation, Part 4: Security Assurance Requirements; CCMB-2012-09-003, Version 3.1, Revision 4, September 2012
- [4] Common Methodology for Information Technology Security Evaluation, Evaluation Methodology; CCMB-2012-09-004, Version 3.1, Revision 4, September 2012

#### Digital tachograph: directives and standards

- [5] Commission Implementing Regulation (EU) 2016/799 of 18 March 2016 implementing Regulation (EU) 165/2014 of the European Parliament and of the Council laying down the requirements for the construction, testing, installation, operation and repair of tachographs and their components, Annex I C
- [6] ISO 16844-3:2004 with Technical Corrigendum 1:2006, Road Vehicles Tachograph Systems Part 3: Motion Sensor Interface
- [7] ISO 16844-4:2015, Road Vehicles Tachograph Systems Part 4: CAN interface

#### **Other standards**

[8] A proposal for: Functionality classes for random number generators, Wolfgang Killmann (T-Systems) and Werner Schindler (BSI), Version 2.0, 18 September 2011

# 10 Annex A – Key & Certificate Tables

This annex provides details of the cryptographic keys and certificates required by the VU during its lifetime, and to support communication with 1<sup>st</sup> and 2<sup>nd</sup> generation devices.

| Table 18 | - First-generation asymmetric keys generated, used or stored by a VU                    |
|----------|---|
| Table 19 | - First-generation symmetric keys generated, used or stored by a VU                     |
| Table 20 | - First-generation certificates used or stored by a VU                                  |
| Table 21 | <ul> <li>Second-generation asymmetric keys generated, used or stored by a VU</li> </ul> |
| Table 22 | - Second-generation symmetric keys generated, used or stored by a VU                    |
| Table 23 | - Second-generation certificates used or stored by a VU                                 |

- In general, a vehicle unit will not be able to know when it has reached end of life and thus will not be able to make permanent secret keys unavailable. Therefore, for the purposes of the tables below, 'end of life' is defined as one of following circumstances:
  - a) When support for the Generation-1 cryptography is suppressed by a workshop, as described in Application note 2;
  - b) When the (Gen. 2) vehicle unit sign certificate has reached its end of validity. If other circumstances necessitate the decommissioning of a vehicle unit, making unavailable the permanently stored keys mentioned in this table, if feasible, is a matter of organisational policy.

| Key Symbol  | Description  | Purpose   | Туре | Source  | Generation method   | Destruction method and time                                | Stored in                     |
|---|--|---|------|---|---|--|-------------------------------|
| VU.SK   | VU private key   | Used by the VU to perform VU authentication towards tachograph cards and for signing downloaded data files  | RSA  | Generated by VU or VU manufacturer at the end of the manufacturing phase  | See section<br>6.1.3.1.1 if<br>done by<br>VU.<br>Otherwise,<br>not in<br>scope of<br>this PP. | Made unavailable when<br>the VU has reached end<br>of life | VU non-<br>volatile<br>memory |
| EUR.PK  | Public key of<br>ERCA  | Used by VU to perform verification of MS certificates presented by (foreign) cards during mutual authentication. See also notes for EUR.KID in Table 20 | RSA  | Generated by ERCA; inserted in VU by manufacturer at the end of the manufacturing phase                                 | Out of<br>scope for<br>this PP  | Not applicable   | VU non-<br>volatile<br>memory |
| Card.PK<br>(conditional,<br>possibly<br>multiple) | Card public<br>key   | Used by VU to perform card authentication (see also notes for Card.C contents in Table 20)  | RSA  | Generated by card or card<br>manufacturer; obtained by VU in<br>card certificate during mutual<br>authentication        | Out of<br>scope for<br>this PP  | Not applicable   | VU non-<br>volatile<br>memory |
| MS.PK<br>(conditional,<br>possibly<br>multiple)   | Public key of<br>an MSCA<br>other than the<br>MSCA<br>responsible<br>for signing the<br>VU certificate | Used by VU to perform verification of card certificates signed by this (foreign) MSCA. See also notes for MS.C contents in Table 20.                    | RSA  | Generated by (foreign) MSCA;<br>obtained by VU in MS certificate<br>presented by a card during<br>mutual authentication | Out of<br>scope for<br>this PP  | Not applicable   | VU non-<br>volatile<br>memory |

Table 18 - First-generation asymmetric keys generated, used or stored by a VU

| Key<br>Symbol | Description                        | Purpose   | Туре | Source  | Generation<br>method  | Destruction method and time                                   | Stored in                    |
|---------------|------------------------------------|---|------|---|-----------------------|---|------------------------------|
|               | Secure<br>Messaging<br>session key | Session key for data protection<br>between VU and a card during a<br>Secure Messaging session | TDES | Agreed between VU and card during mutual authentication | See section 6.1.3.1.2 | Made unavailable when the Secure Messaging session is aborted | Not<br>permanently<br>stored |

Table 19 - First-generation symmetric keys generated, used or stored by a VU

Application note 37: Note: As it is not possible to pair a second-generation VU to a first-generation motion sensor, the VU does not contain any symmetric keys related to first-generation motion sensors.

| Certificate Symbol                                     | Description   | Purpose  | Source  | Stored in                          | Note   |
|--|---|--|---|------------------------------------|--|
| VU.C   | VU certificate for signing and Mutual Authentication                | Used by cards or IDE to obtain and verify the VU.PK that they will subsequently use to perform VU authentication or verification of signatures created by the VU   | Created and signed by MSCA based on VU manufacturer input; inserted by manufacturer at the end of the manufacturing phase   | VU general non-<br>volatile memory |  |
| MS.C   | Certificate of MSCA<br>responsible for<br>signing VU<br>certificate | Used by cards or IDE to obtain<br>and verify the MS.PK that they<br>will subsequently use to verify<br>the VU.C  | Created and signed by ERCA based on MSCA input; inserted by manufacturer at the end of the manufacturing phase  | VU general non-<br>volatile memory |  |
| Card.C contents<br>(conditional,<br>possibly multiple) | CHR and other card certificate contents                             | If a VU has verified a card certificate before, it may store the public key (see Table 18), the CHR and possibly the validity period and other data in order to authenticate that card again in the future | Created and signed by MSCA based on card manufacturer input; inserted in card by card manufacturer; obtained and stored by VU during a previous successful card authentication. | VU general non-<br>volatile memory | Presence in VU is conditional; only if VU is designed to store card certificate contents for future reference and has encountered cards in the past. The VU may store the contents of multiple Card.C. |

| MS.C contents<br>(conditional,<br>possibly multiple) | CHR and other MS certificate contents    | If a VU has verified a MS certificate before, it may store the public key (see Table 18), the CHR and possibly the validity period and other data in order to verify card certificates based on that MS certificate in the future | Created and signed by ERCA based on MSCA input, inserted in card by card manufacturer; obtained and stored by VU after successful verification during a previous mutual authentication process with a (foreign) card. | VU general non-<br>volatile memory | Presence in VU is conditional; only if VU is designed to store MSCA certificate contents for future reference and has encountered cards containing a foreign MS certificate in the past. The VU may store the contents of multiple MS.C. |
|--|--|---|---|------------------------------------|--|
| EUR.KID  | Key Identifier for<br>public key of ERCA | This identifier will be used by the VU to reference the European root public key during mutual authentication towards cards or EGFs   | Inserted in VU by manufacturer at the end of the manufacturing phase  | VU general non-<br>volatile memory |  |

Table 20 - First-generation certificates used or stored by a VU

| Key Symbol          | Description   | Purpose   | Туре | Source  | Generation method   | Destruction method and time                                | Stored in                 |
|---------------------|---|---|------|---|---|--|---------------------------|
| VU_MA.SK            | VU private key<br>for Mutual<br>Authentication                | Used by the VU to perform<br>VU authentication towards<br>tachograph cards and<br>external GNSS facilities  | ECC  | Generated by VU or VU manufacturer at the end of the manufacturing phase                | See section<br>6.1.2.1.1 if<br>done by<br>VU.<br>Otherwise,<br>not in<br>scope of<br>this PP. | Made unavailable when<br>the VU has reached end<br>of life | VU non-volatile<br>memory |
| VU_Sign.SK          | VU private key<br>for signing                                 | Used by the VU to sign<br>downloaded data files   | ECC  | Generated by VU or VU manufacturer at the end of the manufacturing phase                | See section<br>6.1.2.1.1 if<br>done by<br>VU.<br>Otherwise,<br>not in<br>scope of<br>this PP. | Made unavailable when<br>the VU has reached end<br>of life | VU non-volatile<br>memory |
| EUR.PK<br>(current) | The current public key of ERCA (at the time of issuing of VU) | Used by the VU for the verification of MSCA certificates issued under the current ERCA root certificate. See also notes for EUR.C (current) contents in Table 23. | ECC  | Generated by ERCA; inserted in VU by manufacturer at the end of the manufacturing phase | Out of<br>scope for<br>this PP  | Not applicable   | VU non-volatile<br>memory |

| EUR.PK<br>(previous) | The previous public key of ERCA (at the time of issuing of VU)   | Used by the VU to verify MSCA certificates issued under the previous ERCA root certificate. See also notes for EUR.C (previous) contents in Table 23  | ECC | Generated by ERCA; inserted in VU by manufacturer at the end of the manufacturing phase  | Out of<br>scope for<br>this PP | Not applicable  | VU non-volatile<br>memory<br>(conditional; only<br>present if existing at<br>time of VU issuance)   |
|----------------------|--|---|-----|--|--------------------------------|---|---|
| EUR.Link.PK          | The public key<br>of ERCA<br>following the<br>public key that<br>was current at<br>the time of<br>issuing of the<br>VU | Used by the VU to verify MSCA certificates issued under the next ERCA root certificate. Note that EUR.Link.PK is the same as the next EUR.PK. See also Application note 36:. and notes for EUR.Link.C contents in Table 23. | ECC | Generated by ERCA; inserted<br>by manufacturer in a card or<br>EGF issued under the next<br>generation of EUR.C as part of<br>the EUR.Link.C; obtained by VU<br>during mutual authentication<br>towards such card or EGF | Out of<br>scope for<br>this PP | Not applicable  | VU general non-<br>volatile memory<br>(conditional; only if<br>the VU has<br>successfully<br>authenticated a<br>next-generation<br>card or EGF) |
| VU.SK <sub>EPH</sub> | VU ephemeral<br>private key  | Used by the VU to perform session key agreement with a tachograph card or external GNSS facility  | ECC | Generated by VU during<br>mutual authentication with a<br>card or EGF  | See section<br>6.1.2.1.1       | Made unavailable at the latest when the Secure Messaging session is aborted | Not permanently stored  |
| VU.PK <sub>EPH</sub> | VU ephemeral<br>public key   | Used by tachograph cards or external GNSS facilities to perform session key agreement with the VU   | ECC | Generated by VU during<br>mutual authentication with a<br>card or EGF, together with<br>VU.SK <sub>eph</sub>   | See section<br>6.1.2.1.1       | Not applicable  | Not permanently stored  |
| Card_MA.PK           | Card public<br>key for Mutual<br>Authentication  | Used by VU to perform card authentication and session key agreement (See also notes for Card_MA.C contents in Table 23)   | ECC | Generated by card or card manufacturer; obtained by VU in card certificate during mutual authentication  | Out of<br>scope for<br>this PP | Not applicable  | VU non-volatile<br>memory(conditional,<br>possibly multiple)  |

| EGF_MA.PK          | EGF public key<br>for Mutual<br>Authentication                                    | Used by VU to perform EGF authentication and session key agreement (See also notes for Card_MA.C contents in Table 23)               | ECC | Generated by EGF or EGF<br>manufacturer; obtained by VU<br>in EGF certificate during mutual<br>authentication as part of the<br>coupling process | Out of<br>scope for<br>this PP | Not applicable | VU non-volatile<br>memory<br>(conditional,<br>possibly multiple) |
|--------------------|---|--|-----|--|--------------------------------|----------------|--|
| MSCA_Card.PK       | Public key of<br>MSCA<br>responsible<br>for signing<br>card<br>certificates       | Used by VU to verify the certificate of a card signed by this (foreign) MSCA. See also notes for MSCA_Card.C contents in Table 23    | ECC | Generated by MSCA; obtained by VU in MSCA_Card certificate during mutual authentication  | Out of<br>scope for<br>this PP | Not applicable | VU non-volatile<br>memory<br>(conditional,<br>possibly multiple) |
| MSCA_VU-<br>EGF.PK | Public key of<br>MSCA<br>responsible<br>for signing VU<br>and EGF<br>certificates | Used by VU to verify the certificate of an EGF signed by this (foreign) MSCA. See also notes for MSCA_VU-EGF.C contents in Table 23. | ECC | Generated by MSCA; obtained<br>by VU in MSCA_VU-EGF<br>certificate during coupling to<br>an EGF  | Out of<br>scope for<br>this PP | Not applicable | VU non-volatile<br>memory<br>(conditional,<br>possibly multiple) |

Table 21 – Second-generation asymmetric keys generated, used or stored by a VU

| Key<br>Symbol     | Description  | Purpose  | Туре | Source  | Generation<br>method        | Destruction method and time                                | Stored in  |
|-------------------|--|--|------|---|-----------------------------|--|--|
| K <sub>M-VU</sub> | Motion sensor<br>master key –<br>VU part               | Allowing a VU to derive the<br>Motion Sensor Master Key if a<br>workshop card is inserted into<br>the VU | AES  | Generated by ERCA; inserted by VU manufacturer at the end of the manufacturing phase.  Note: as explained in [5] Annex 1C, Appendix 11, section 12.2, a VU contains only one K <sub>M-VU</sub> .  | Out of scope<br>for this PP | Made unavailable when<br>the VU has reached end of<br>life | VU non-<br>volatile<br>memory  |
| K <sub>M-WC</sub> | Motion sensor<br>master key –<br>workshop<br>card part | Allowing a VU to derive the<br>Motion Sensor Master Key if a<br>workshop card is inserted into<br>the VU | AES  | Generated by ERCA; retrieved by VU from inserted workshop card.  Note: as explained in [5] Annex 1C, Appendix 11, section 12.2, a workshop card may contain up to three keys K <sub>M-WC</sub> (of consecutive key generations). However, a VU will retrieve only one of these keys during the pairing process. | Out of scope<br>for this PP | Made unavailable at the latest by end of calibration phase | Not<br>permanently<br>stored; only<br>present<br>during<br>pairing to a<br>2 <sup>nd</sup><br>generation<br>motion<br>sensor |

| K <sub>M</sub>  | Motion sensor<br>master key      | Key used for authentication between the VU and a motion sensor during pairing                             | AES | Derived by the VU from K <sub>M-VU</sub> and K <sub>M-WC</sub>  | Not<br>independently<br>generated | Made unavailable at the latest by end of calibration phase | Not permanently stored; (only during pairing to a 2 <sup>nd</sup> generation motion sensor)                   |
|-----------------|----------------------------------|---|-----|---|-----------------------------------|--|---|
| K <sub>P</sub>  | Motion sensor pairing key        | Key used for encrypting the motion sensor session key when sending it to the motion sensor during pairing | AES | Generated by the motion sensor manufacturer; stored in motion sensor (encrypted under K <sub>M</sub> ) at the end of the manufacturing phase; obtained and decrypted by VU during pairing | Out of scope<br>for this PP       | Made unavailable at the latest by end of calibration phase | Not permanently stored; only present during pairing to a 2 <sup>nd</sup> generation motion sensor             |
| K <sub>ID</sub> | Motion sensor identification key | Key used for authentication<br>between the VU and a motion<br>sensor during pairing                       | AES | Derived by VU from K <sub>M</sub> and a constant vector   | Not<br>independently<br>generated | Made unavailable at the latest by end of calibration phase | Not permanently stored; only present during pairing to a 2 <sup>nd</sup> generation motion sensor conditional |

| K <sub>S</sub>               | Motion sensor<br>session key <sup>34</sup>                | Session key for confidentiality<br>between VU and motion sensor<br>in operational phase   | AES | Generated by VU during pairing to a motion sensor   | See section<br>6.1.2.1.1    | Made unavailable when the VU is paired to another (or the same) motion sensor. | VU non-volatile memory (conditional, only if the VU has been paired with a motion sensor) |
|------------------------------|---|---|-----|---|-----------------------------|--|---|
| K <sub>MAC</sub>             | Secure<br>Messaging<br>session key for<br>authenticity    | Session key for authenticity between VU and a card or EGF during a Secure Messaging session   | AES | Agreed between VU and card or EGF during mutual authentication  | See section 6.1.2.1.2       | Made unavailable when the Secure Messaging session is aborted                  | Not permanently stored  |
| K <sub>ENC</sub>             | Secure<br>Messaging<br>session key for<br>confidentiality | Session key for confidentiality<br>between VU and a card or EGF<br>during a Secure Messaging<br>session                                   | AES | Agreed between VU and card or EGF during mutual authentication  | See section 6.1.2.1.2       | Made unavailable when<br>the Secure Messaging<br>session is aborted            | Not permanently stored  |
| K_VU <sub>DSRC</sub><br>_ENC | VU-specific<br>DSRC key for<br>confidentiality            | To ensure confidentiality of data sent over a remote communication channel between a VU and a remote early detection communication reader | AES | Derived by MSCA based on<br>DSRC Master Key and VU<br>serial number received from<br>VU manufacturer; inserted by<br>VU manufacturer at the end<br>of the manufacturing phase | Out of scope<br>for this PP | Made unavailable when<br>the VU has reached end of<br>life                     | VU non-<br>volatile<br>memory   |

\_

 $<sup>^{34}</sup>$  Note that a 'session' can last up to two years, until the next calibration of the VU in a workshop.

| K_VU <sub>DSRC</sub> | VU-specific  | To ensure integrity and          | AES | Derived by MSCA based on     | Out of scope | Made unavailable when     | VU non-  |
|----------------------|--------------|----------------------------------|-----|------------------------------|--------------|---------------------------|----------|
| _MAC                 | DSRC key for | authenticity of data sent over a |     | DSRC Master Key and VU       | for this PP  | the VU has reached end of | volatile |
|                      | authenticity | remote communication channel     |     | serial number received from  |              | life                      | memory   |
|                      |              | between a VU and a remote early  |     | VU manufacturer; inserted by |              |                           |          |
|                      |              | detection communication reader   |     | VU manufacturer at the end   |              |                           |          |
|                      |              |                                  |     | of the manufacturing phase   |              |                           |          |

Table 22 - Second-generation symmetric keys generated, used or stored by a VU

| Certificate Symbol | Description  | Purpose   | Source  | Stored in                          | Note |
|--------------------|--|---|---|------------------------------------|------|
| VU_MA.C            | VU certificate for<br>Mutual<br>Authentication                                 | Used by card or EGF to obtain<br>and verify the VU_MA.PK they<br>will subsequently use to perform<br>VU authentication                                | Created and signed by MSCA based on VU manufacturer input; inserted by manufacturer at the end of the manufacturing phase | VU general non-<br>volatile memory |      |
| VU_Sign.C          | VU certificate for signing   | Used by IDE or control card to obtain and verify the VU_Sign.PK they will subsequently use to verify the signature over a data file signed by the VU. | Created and signed by MSCA based on VU manufacturer input; inserted by manufacturer at the end of the manufacturing phase | VU general non-<br>volatile memory |      |
| MSCA_VU-EGF.C      | Certificate of MSCA responsible for signing the VU_MA and VU_Sign certificates | Used by a card, EGF or IDE to obtain and verify the MSCA_VU-EGF.PK they will subsequently use to verify the VU_MA or VU_Sign certificate              | Created and signed by ERCA based on MSCA input; inserted by manufacturer at the end of the manufacturing phase            | VU general non-<br>volatile memory |      |

| EUR.Link.C               | Link Certificate signed<br>by previous EUR.SK<br>(see Application Note<br>below) | Used by a card, EGF or IDE issued under the previous ERCA root certificate to obtain and verify the current EUR.PK they will subsequently use to verify the MSCA_VU-EGF certificate   | Created and signed by ERCA;<br>inserted in VU by manufacturer<br>at the end of the<br>manufacturing phase | VU general non-<br>volatile memory | Presence in VU is conditional;<br>only if a previous ERCA root<br>certificate existed at the<br>moment of VU manufacturing |
|--------------------------|--|---|---|------------------------------------|--|
| EUR.C (current) contents | CHR and other contents of current European root certificate                      | This CHR will be used by the VU to reference the current European root public key during verification of the VU certification chain by a card or EGF. The VU will also read this CHR from the MSCA certificate of a card or EGF issued under the current European root public key during verification of the card or EGF certificate chain. The CHR then serves to reference the VU's EUR.PK (current) key (see Table 21). The VU may store the validity period and other certificate data as well. | Generated by ERCA; inserted in VU by manufacturer at the end of the manufacturing phase                   | VU general non-volatile memory     |  |

| EUR.C (previous) contents | CHR and other contents of previous European root certificate | : The VU will read this CHR from the MSCA certificate of a card or EGF issued under the previous European root key during verification of the card or EGF certificate chain. The CHR serves to reference the VU's EUR.PK (previous) key (see Table 21). The VU may store the validity period and other certificate data as well. | Generated by ERCA; inserted in VU by manufacturer at the end of the manufacturing phase  | VU general non-<br>volatile memory | Presence in VU is conditional; only if a previous ERCA root certificate existed at the moment of VU manufacturing    |
|---------------------------|--|--|--|------------------------------------|--|
| EUR.Link.C<br>contents    | CHR and other contents of next European root certificate     | The VU will read this CHR from the MSCA certificate of a card or EGF issued under the next European root key during verification of the card or EGF certificate chain. The CHR serves to reference the VU's EUR.Link.PK key (see Table 21). The VU may store the validity period and other certificate data as well.             | Generated by ERCA; inserted<br>by manufacturer in a card or<br>EGF issued under the next<br>generation of EUR.C as part of<br>the EUR.Link.C; obtained by VU<br>during mutual authentication<br>towards such card or EGF | VU general non-<br>volatile memory | Presence in VU is conditional;<br>only if the VU has successfully<br>authenticated a next-<br>generation card or EGF |

| Card_MA.C contents      | CHR and other<br>contents of Card<br>certificate for Mutual<br>Authentication  | If a VU has verified a Card_MA certificate before, it may store the public key (see Table 21), the CHR and possibly the validity period and other data in order to authenticate that card again in the future                         | Created and signed by MSCA based on card manufacturer input; inserted in card by card manufacturer; obtained and stored by VU during mutual authentication after successful verification.                  | VU general non-<br>volatile memory | Presence in VU is conditional; only if VU is designed to store card certificate contents for future reference and has encountered cards in the past. The VU may store the contents of multiple Card_MA.C.  |
|-------------------------|--|---|--|------------------------------------|--|
| EGF_MA.C content        | CHR and other<br>contnents of EGF<br>certificate for Mutual<br>Authentication  | If a VU has verified an EGF_MA certificate before, it may store the public key (see Table 21), the CHR and possibly the validity period and other data in order to authenticate that EGF again in the future                          | Created and signed by MSCA_VU-EGF based on EGF manufacturer input, inserted in EGF by EGF manufacturer, obtained and stored by VU during mutual authentication after successful verification.              | VU general non-<br>volatile memory | Presence in VU is conditional; only if VU has been coupled to an EGF. The VU shall store the contents of only one EGF_MA.C at any given time.  |
| MSCA_Card.C<br>contents | CHR and other of certificate of MSCA responsible for signing card certificates | If a VU has verified a MSCA certificate before, it may store the public key (see Table 21), the CHR and possibly the validity period and other data in order to verify card certificates based on that MSCA certificate in the future | Created and signed by ERCA based on MSCA input, inserted in card by card manufacturer obtained and stored by VU after successful verification during a previous mutual authentication process with a card. | VU general non-<br>volatile memory | Presence in VU is conditional; only if VU is designed to store card certificate contents for future reference and has encountered cards in the past. The VU may store the contents of multiple MSCA_Card.C, e.g. different MSCAs and/or generations. |

| contents  contents of certificate of MSCA responsible for signing VU and EGF certificates  contents  contents of certificate before, it may store the public key (see Table 21), the CHR and possibly the validity period and other data in order to verify EGF certificates based on that MSCA certificate in the future  certificate before, it may store the public key (see Table 21), the CHR and possibly the validity period and other data in order to verify EGF certificates based on that MSCA certificate in the future  based on MSCA input, inserted in EGF by EGF manufacturer; obtained and stored by VU after successful verification during a previous mutual authentication process with a card. | to an EGF and is designed to store MSCA certificate contents for future reference. |
|---|--|
|---|--|

Table 23 - Second-generation certificates used or stored by a VU

Application note 38: During its lifetime, the VU can be confronted with two different link certificates:

- If at the time of issuance of the VU, there are cards or EGFs in the field that are issued under a previous EUR.C, then the VU shall be issued with both the previous EUR.C and a EUR.Link.C signed with the previous EUR.SK. The VU will need the first one to check the authenticity of the old cards. The VU will need the second one to prove its authenticity towards old cards.
- If, after the issuance of the VU, a new EUR.C is generated and cards or EGFs are issued under this new root certificate, then such a new card or EGF will present the VU with a EUR.Link.C signed by the current EUR.SK to prove its authenticity. The VU can check this certificate with its current EUR.PK. If correct, the VU shall store the EUR.Link.PK as a new trust point.

# 11 Annex B – Operations for FCS\_RNG.1

This annex provides further information on the use of FCS\_RNG.1 and FCS\_CKM.1(1) in compliant security targets. The security target author should select one of these classes, as appropriate to the TOE, to complete the selection in FCS\_CKM.1(1), and should complete the operations in FCS\_RNG.1 correspondingly. Further information on the application of these classes can be found in [8].

### 11.1 Class PTG.2

Functional security requirements of the class PTG.2 are defined by component FCS\_RNG.1 with specific operations as given below.

#### FCS\_RNG.1 Random number generation (Class PTG.2)

- FCS\_RNG.1.1 The TSF shall provide a [physical] random number generator that implements:
  - (PTG.2.1) A total failure test detects a total failure of entropy source immediately when the RNG has started. When a total failure is detected, no random numbers will be output.
  - (PTG.2.2) If a total failure of the entropy source occurs while the RNG is being operated, the RNG [selection: prevents the output of any internal random number that depends on some raw random numbers that have been generated after the total failure of the entropy source, generates the internal random numbers with a post-processing algorithm of class DRG.2 as long as its internal state entropy guarantees the claimed output entropy].
  - (PTG.2.3) The online test shall detect non-tolerable statistical defects of the raw random number sequence (i) immediately when the RNG has started, and (ii) while the RNG is being operated. The TSF must not output any random numbers before the power-up online test has finished successfully or when a defect has been detected.
  - (PTG.2.4) The online test procedure shall be effective to detect non-tolerable weaknesses of the random numbers soon.
  - (PTG.2.5) The online test procedure checks the quality of the raw random number sequence. It is triggered [selection: externally, at regular intervals, continuously, applied upon specified internal events]. The online test is suitable for detecting non-tolerable statistical defects of the statistical properties of the raw random numbers within an acceptable period of time.
- FCS\_RNG.1.2 The TSF shall provide [selection: bits, octets of bits, numbers [assignment: format of the numbers]] that meet:

- (PTG.2.6) Test procedure A<sup>35</sup> [assignment: additional standard test suites] does not distinguish the internal random numbers from output sequences of an ideal RNG.
- (PTG.2.7) The average Shannon entropy per internal random bit exceeds 0.997.

# 11.2 Class PTG.3

Functional security requirements of the class PTG.3 are defined by component FCS\_RNG.1 with specific operations as given below.

#### FCS\_RNG.1 Random number generation (Class PTG.3)

- FCS\_RNG.1.1 The TSF shall provide a [hybrid physical] random number generator that implements:
  - (PTG.3.1) A total failure test detects a total failure of entropy source immediately when the RNG has started. When a total failure is detected, no random numbers will be output.
  - (PTG.3.2) If a total failure of the entropy source occurs while the RNG is being operated, the RNG [selection: prevents the output of any internal random number that depends on some raw random numbers that have been generated after the total failure of the entropy source, generates the internal random numbers with a post-processing algorithm of class DRG.3 as long as its internal state entropy guarantees the claimed output entropy].
  - (PTG.3.3) The online test shall detect non-tolerable statistical defects of the raw random number sequence (i) immediately when the RNG has started, and (ii) while the RNG is being operated. The TSF must not output any random numbers before the power-up online test and the seeding of the DRG.3 post-processing algorithm have been finished successfully or when a defect has been detected.
  - (PTG.3.4) The online test procedure shall be effective to detect non-tolerable weaknesses of the random numbers soon.
  - (PTG.3.5) The online test procedure checks the raw random number sequence. It is triggered [selection: externally, at regular intervals, continuously, upon specified internal events]. The online test is suitable for detecting non-tolerable statistical defects of the statistical properties of the raw random numbers within an acceptable period of time.
  - (PTG.3.6) The algorithmic post-processing algorithm belongs to Class DRG.3 with cryptographic state transition function and cryptographic output function, and the output data rate of the post-processing algorithm shall not exceed its input data rate.

=

<sup>&</sup>lt;sup>35</sup> See [8] Section 2.4.4.

- FCS\_RNG.1.2 The TSF shall provide [selection: bits, octets of bits, numbers [assignment: format of the numbers]] that meet:
  - (PTG.3.7) Statistical test suites cannot practically distinguish the internal random numbers from output sequences of an ideal RNG. The internal random numbers must pass test procedure A<sup>35</sup> [assignment: additional test suites].
  - (PTG.3.8) The internal random numbers shall [selection: use PTRNG of class PTG.2 as random source for the post-processing, have [assignment: work factor], require [assignment: guess work]].

# 11.3 Class DRG.2

Functional security requirements of the class DRG.2 are defined by component FCS\_RNG.1 with specific operations as given below.

#### FCS\_RNG.1 Random number generation (Class DRG.2)

- FCS\_RNG.1.1 The TSF shall provide a [deterministic] random number generator that implements:
  - (DRG.2.1) If initialized with a random seed [selection: using a PTRNG of class PTG.2 as random source, using a PTRNG of class PTG.3 as random source, using an NPTRNG of class NTG.1 [assignment: other requirements for seeding]], the internal state of the RNG shall [selection: have [assignment: amount of entropy], have [assignment: work factor], require [assignment: guess work]].
  - (DRG.2.2) The RNG provides forward secrecy.
  - (DRG.2.3) The RNG provides backward secrecy.
- FCS\_RNG.1.2 The TSF shall provide random numbers that meet:
  - (DRG.2.4) The RNG, initialized with a random seed [assignment: requirements for seeding], generates output for which [assignment: number of strings] strings of bit length 128 are mutually different with probability [assignment: probability].
  - (DRG.2.5) Statistical test suites cannot practically distinguish the random numbers from output sequences of an ideal RNG. The random numbers must pass test procedure A<sup>35</sup> [assignment: additional test suites].

# 11.4 Class DRG.3

Functional security requirements of the class DRG.3 are defined by component FCS\_RNG.1 with specific operations as given below.

### FCS\_RNG.1 Random number generation (Class DRG.3)

FCS\_RNG.1.1 The TSF shall provide a [deterministic] random number generator that implements:

- (DRG.3.1) If initialized with a random seed [selection: using a PTRNG of class PTG.2 as random source, using a PTRNG of class PTG.3 as random source, using an NPTRNG of class NTG.1 [assignment: other requirements for seeding]], the internal state of the RNG shall [selection: have [assignment: amount of entropy], have [assignment: work factor], require [assignment: guess work]].
- (DRG.3.2) The RNG provides forward secrecy.
- (DRG.3.3) The RNG provides backward secrecy even if the current internal state is known.
- FCS RNG.1.2 The TSF shall provide random numbers that meet:
  - (DRG.3.4) The RNG, initialized with a random seed [assignment: requirements for seeding], generates output for which [assignment: number of strings] strings of bit length 128 are mutually different with probability [assignment: probability].
  - (DRG.3.5) Statistical test suites cannot practically distinguish the random numbers from output sequences of an ideal RNG. The random numbers must pass test procedure A<sup>35</sup> [assignment: additional test suites].

# 11.5 Class DRG.4

Functional security requirements of the class DRG.4 are defined by component FCS\_RNG.1 with specific operations as given below.

#### FCS\_RNG.1 Random number generation (Class DRG.4)

- FCS\_RNG.1.1 The TSF shall provide a [hybrid deterministic] random number generator that implements:
  - (DRG.4.1) The internal state of the RNG shall [selection: use PTRNG of class PTG.2 as random source, have [assignment: work factor], require [assignment: guess work]].
  - (DRG.4.2) The RNG provides forward secrecy.
  - (DRG.4.3) The RNG provides backward secrecy even if the current internal state is known.
  - (DRG.4.4) The RNG provides enhanced forward secrecy [selection: on demand, on condition [assignment: condition], after [assignment: time]].
  - (DRG.4.5) The internal state of the RNG is seeded by an [selection: internal entropy source, PTRNG of class PTG.2, PTRNG of class PTG.3, [other selection]].
- FCS RNG.1.2 The TSF shall provide random numbers that meet:
  - (DRG.4.6) The RNG generates output for which [assignment: number of strings] strings of bit length 128 are mutually different with probability [assignment: probability].

(DRG.4.7) Statistical test suites cannot practically distinguish the random numbers from output sequences of an ideal RNG. The random numbers must pass test procedure A<sup>35</sup> [assignment: additional test suites].

# 11.6 Class NTG.1

Functional security requirements of the class NTG.1 are defined by component FCS\_RNG.1 with specific operations as given below.

### FCS\_RNG.1 Random number generation (Class NTG.1)

- FCS\_RNG.1.1 The TSF shall provide a [non-physical true] random number generator that implements:
  - (NTG.1.1) The RNG shall test the external input data provided by a non-physical entropy source in order to estimate the entropy and to detect non-tolerable statistical defects under the condition [assignment: requirements for NPTRNG operation].
  - (NTG.1.2) The internal state of the RNG shall have at least [assignment: Min-entropy]. The RNG shall prevent any output of random numbers until the conditions for seeding are fulfilled.
  - (NTG.1.3) The RNG provides backward secrecy even if the current internal state and the previously used data for reseeding, resp. for seed-update, are known.
- FCS\_RNG.1.2 The TSF shall provide random numbers that meet:
  - NTG.1.4) The RNG generates output for which [assignment: number of strings] strings of bit length 128 are mutually different with probability [assignment: probability].
  - (NTG.1.5) Statistical test suites cannot practically distinguish the internal random numbers from output sequences of an ideal RNG. The internal random numbers must pass test procedure A<sup>35</sup> [assignment: additional test suites].
  - (NTG.1.6) The average Shannon entropy per internal random bit exceeds 0.997.